MINNESOTA SENATE RECOUNT RESULT COMPARISON

VOTEFORAMERICA.NET

UNOFFICIAL RESULTS GENERAL (December 9th 2008 8:52:06 AM CT) — SOURCE: http://electionresults.sos.state.mn.us/20081104/PrecRpt.asp?M=TPR

PRE-RECOUNT RESULTS (Nov 17) — SOURCE: http://voteforamerica.net/ussenatepct(11-17).txt

CANVASSING REPORT FOR OFFICE OF U.S. SENATOR (Certified by State Canvassing Board January 5, 2009) — SOURCE: http://www.sos.state.mn.us/docs/2008finalrecountsummarybyprecinct.xls

Anomalous Results

AITKIN

Precinct Name	Precinct Code	Date/Time First Reported	Voters Registered at 7AM	Voting Equipment	Registered on Election Day	Signatures	Regular Military Overseas Ballots	Federal Absentee Ballots	Presidential Absentee Ballots	Total Voters on Nov 4th Lawful or Otherwise	Registered Voters	Acknowledged Attempts On November 4th	Pre-Recount (November 17th 2008 7:18:47 AM CT) Coleman	Pre-Recount Franken	Pre-Recount Other	Pre-Recount Total	Recounted Coleman	Recounted Franken	Recounted Other	Challenges Franken	Challenges Coleman	Disposition Col [W]	Col [CB]	Fra [W]	Fra [CB]	Other [W]	Other [CB]	Change Coleman	Change Franken	Final Recount Totals COLEMAN	FRANKEN	OTHER	TOTAL	Total Voters 11/4 - Pre-Recount Results 11/17	Total Voters 11/4 - Final Recount Results 1/5	Registered Voters 11/4 - Final Recount Results 1/5
AITKIN	0005	11/4/2008 22:03	1190	Precinct Tabulator	166	869	155	0	0	1024	1356	1024	414	407	191	1012	414	407	203	0	0	0	0	0	0	0	0	0	0	414	407	203	1024	0	0	0
AITKIN TWP	0010	11/4/2008 22:03	553	Precinct Tabulator	66	466	46	0	0	512	619	512	242	162	105	509	242	162	108	0	0	0	0	0	0	0	0	0	0	242	162	108	512	0	0	0
BALL BLUFF TWP	0015	11/5/2008 0:53	217	Precinct Tabulator	17	180	7	0	0	187	234	187	64	87	35	186	64	87	36	0	0	0	0	0	0	0	0	0	0	64	87	36	187	0	0	0
BALSAM TWP	0020	11/4/2008 23:48	32	Central Count	2	28	2	0	0	30	34	30	10	18	2	30	10	18	2	0	0	0	0	0	0	0	0	0	0	10	18	2	30	0	0	0
BEAVER TWP	0025	11/4/2008 23:48	46	Central Count	2	31	3	0	0	34	48	34	5	25	3	33	5	25	4	0	0	0	0	0	0	0	0	0	0	5	25	4	34	0	0	0
CLARK TWP	0030	11/4/2008 23:48	111	Precinct Tabulator	13	99	6	0	0	105	124	105	45	45	12	102	45	45	15	0	0	0	0	0	0	0	0	0	0	45	45	15	105	0	0	0
CORNISH TWP	0035	11/4/2008 22:03	33	Central Count	0	22	0	0	0	22	33	22	3	14	4	21	3	14	5	0	0	0	0	0	0	0	0	0	0	3	14	5	22	0	0	0
UNORG 47-24 (DAVIDSON UNORG)	0038	11/4/2008 22:03	23	Precinct Tabulator	3	22	2	0	0	24	26	24	7	11	6	24	7	11	6	0	0	0	0	0	0	0	0	0	0	7	11	6	24	0	0	0
FARM ISLAND TWP	0040	11/4/2008 22:03	789	Precinct Tabulator	61	603	147	0	0	750	850	750	330	263	150	743	331	263	156	0	0	0	0	0	0	0	0	1	0	331	263	156	750	0	0	0
FLEMING TWP	0045	11/4/2008 23:48	242	Precinct Tabulator	27	202	32	0	0	234	269	234	98	82	53	233	98	82	54	0	0	0	0	0	0	0	0	0	0	98	82	54	234	0	0	0
GLEN TWP	0050	11/4/2008 22:03	346	Precinct Tabulator	28	250	63	0	0	313	374	313	98	140	72	310	98	140	75	0	0	0	0	0	0	0	0	0	0	98	140	75	313	0	0	0
HAUGEN TWP	0055	11/4/2008 22:36	134	Precinct Tabulator	5	108	8	0	0	116	139	116	45	51	20	116	45	51	20	0	0	0	0	0	0	0	0	0	0	45	51	20	116	0	0	0
HAZELTON TWP	0060	11/4/2008 22:36	523	Precinct Tabulator	62	418	77	0	0	495	585	495	186	205	103	494	187	205	103	0	0	0	0	0	0	0	0	1	0	187	205	103	495	0	0	0
HILL CITY	0065	11/4/2008 22:36	334	Precinct Tabulator	58	245	15	0	0	260	392	260	84	134	37	255	84	134	42	0	0	0	0	0	0	0	0	0	0	84	134	42	260	0	0	0
HILL LAKE TWP	0070	11/4/2008 22:36	269	Precinct Tabulator	40	241	15	0	0	256	309	256	82	132	39	253	82	132	42	0	0	0	0	0	0	0	0	0	0	82	132	42	256	0	0	0
IDUN TWP	0075	11/4/2008 22:36	125	Precinct Tabulator	31	122	8	0	0	130	156	130	34	69	25	128	34	69	27	0	0	0	0	0	0	0	0	0	0	34	69	27	130	0	0	0
JEVNE TWP	0080	11/4/2008 22:03	193	Precinct Tabulator	24	151	8	0	0	159	217	159	68	60	29	157	68	60	31	0	0	0	0	0	0	0	0	0	0	68	60	31	159	0	0	0
UNORG 45-24 (JEWETT UNORG)	0082	11/4/2008 23:48	21	Central Count	4	21	0	0	0	21	25	21	4	10	7	21	4	10	7	0	0	0	0	0	0	0	0	0	0	4	10	7	21	0	0	0
KIMBERLY TWP	0085	11/4/2008 22:03	141	Precinct Tabulator	7	109	9	0	0	118	148	118	42	45	31	118	42	45	38	0	0	0	0	0	0	0	0	0	0	42	45	38	125	0	7	0
LAKESIDE TWP	0090	11/4/2008 22:36	378	Precinct Tabulator	46	304	40	0	0	344	424	344	146	125	69	340	146	125	73	0	0	0	0	0	0	0	0	0	0	146	125	73	344	0	0	0
LEE TWP	0095	11/4/2008 21:39	37	Central Count	4	33	1	0	0	34	41	34	16	10	5	31	16	10	8	0	0	0	0	0	0	0	0	0	0	16	10	8	34	0	0	0
LIBBY TWP E	0100	11/4/2008 21:39	22	Central Count	0	18	0	0	0	18	22	18	6	8	4	18	6	8	4	0	0	0	0	0	0	0	0	0	0	6	8	4	18	0	0	0
LIBBY TWP W	0105	11/4/2008 22:36	9	Central Count	2	9	0	0	0	9	11	9	0	7	2	9	0	7	2	0	0	0	0	0	0	0	0	0	0	0	7	2	9	0	0	0
LOGAN TWP	0110	11/4/2008 22:03	101	Precinct Tabulator	22	91	7	0	0	98	123	98	30	42	26	98	30	42	26	0	0	0	0	0	0	0	0	0	0	30	42	26	98	0	0	0
MCGRATH	0115	11/4/2008 22:03	67	Precinct Tabulator	15	49	18	0	0	67	82	67	31	24	11	66	31	24	12	0	0	0	0	0	0	0	0	0	0	31	24	12	67	0	0	0
MCGREGOR	0120	11/4/2008 22:03	197	Precinct Tabulator	27	137	13	0	0	150	224	150	48	72	26	146	48	72	30	0	0	0	0	0	0	0	0	0	0	48	72	30	150	0	0	0
MCGREGOR TWP	0125	11/4/2008 22:36	57	Precinct Tabulator	10	51	3	0	0	54	67	54	25	22	7	54	25	22	7	0	0	0	0	0	0	0	0	0	0	25	22	7	54	0	0	0
MACVILLE TWP	0130	11/4/2008 23:48	127	Precinct Tabulator	13	101	7	0	0	108	140	108	32	50	26	108	32	50	26	0	0	0	0	0	0	0	0	0	0	32	50	26	108	0	0	0
MILLWARD TWP	0132	11/4/2008 23:48	33	Central Count	2	29	2	0	0	31	35	31	10	14	7	31	10	14	7	0	0	0	0	0	0	0	0	0	0	10	14	7	31	0	0	0
MALMO TWP	0135	11/4/2008 21:39	251	Precinct Tabulator	25	214	22	0	0	236	276	236	71	107	53	231	71	107	58	0	0	0	0	0	0	0	0	0	0	71	107	58	236	0	0	0
MORRISON TWP	0140	11/4/2008 21:39	124	Precinct Tabulator	15	100	9	0	0	109	139	109	47	37	25	109	47	37	25	0	0	0	0	0	0	0	0	0	0	47	37	25	109	0	0	0
NORDLAND TWP	0145	11/4/2008 23:48	686	Precinct Tabulator	76	598	69	0	2	669	762	669	284	249	130	663	284	249	135	0	1	0	0	0	1	0	0	0	1	284	250	135	669	0	0	0
PALISADE	0150	11/4/2008 22:03	104	Precinct Tabulator	25	88	17	0	0	105	129	105	39	43	19	101	39	43	23	0	0	0	0	0	0	0	0	0	0	39	43	23	105	0	0	0
PLINY TWP	0155	11/4/2008 21:39	59	Central Count	2	35	4	0	0	39	61	39	26	11	2	39	26	11	2	0	0	0	0	0	0	0	0	0	0	26	11	2	39	0	0	0
RICE RIVER TWP	0160	11/4/2008 22:03	93	Precinct Tabulator	14	86	3	0	0	89	107	89	44	26	19	89	44	26	19	0	0	0	0	0	0	0	0	0	0	44	26	19	89	0	0	0
SALO TWP	0165	11/4/2008 22:03	67	Precinct Tabulator	9	56	3	0	0	59	76	59	16	31	11	58	16	31	12	0	0	0	0	0	0	0	0	0	0	16	31	12	59	0	0	0
SEAVEY TWP	0170	11/4/2008 22:03	39	Precinct Tabulator	5	30	8	0	0	38	44	38	20	11	6	37	20	11	7	0	0	0	0	0	0	0	0	0	0	20	11	7	38	0	0	0
SHAMROCK TWP	0175	11/5/2008 0:53	848	Precinct Tabulator	101	620	126	4	0	750	949	750	269	323	148	740	269	322	158	0	1	0	0	1	0	0	0	0	0	269	323	158	750	0	0	0
SPALDING TWP	0180	11/4/2008 23:48	136	Central Count	34	80	35	0	0	115	170	115	25	78	9	112	25	78	12	0	0	0	0	0	0	0	0	0	0	25	78	12	115	0	0	0
SPENCER TWP	0185	11/4/2008 22:36	358	Precinct Tabulator	39	305	26	0	0	331	397	331	136	112	79	327	136	112	83	0	0	0	0	0	0	0	0	0	0	136	112	83	331	0	0	0
TAMARACK	0190	11/4/2008 23:48	49	Central Count	2	33	2	0	0	35	51	35	5	20	9	34	5	20	9	0	0	0	0	0	0	0	0	0	0	5	20	9	34	0	0	0
TURNER TWP	0195	11/4/2008 22:36	128	Precinct Tabulator	10	109	6	0	0	115	138	115	52	47	14	113	52	47	16	0	0	0	0	0	0	0	0	0	0	52	47	16	115	0	0	0
VERDON TWP	0200	11/4/2008 23:48	36	Central Count	4	30	4	0	0	34	40	34	14	11	9	34	14	11	9	0	0	0	0	0	0	0	0	0	0	14	11	9	34	0	0	0
WAGNER TWP	0205	11/4/2008 23:48	218	Precinct Tabulator	27	185	22	0	0	207	245	207	73	93	41	207	73	93	41	0	0	0	0	0	0	0	0	0	0	73	93	41	207	0	0	0
WAUKENABO TWP	0210	11/4/2008 22:36	239	Precinct Tabulator	14	192	7	0	0	199	253	199	74	87	37	198	74	87	38	0	0	0	0	0	0	0	0	0	0	74	87	38	199	0	0	0
WEALTHWOOD TWP	0215	11/4/2008 21:39	216	Precinct Tabulator	22	175	25	0	0	200	238	200	58	100	40	198	58	100	42	0	0	0	0	0	0	0	0	0	0	58	100	42	200	0	0	0
WHITE PINE TWP	0220	11/4/2008 23:48	23	Central Count	4	22	2	0	0	24	27	24	14	6	4	24	14	6	4	0	0	0	0	0	0	0	0	0	0	14	6	4	24	0	0	0
WILLIAMS TWP	0225	11/4/2008 22:03	85	Precinct Tabulator	14	63	7	0	0	70	99	70	24	29	15	68	24	29	17	0	0	0	0	0	0	0	0	0	0	24	29	17	70	0	0	0
WORKMAN TWP	0230	11/4/2008 22:36	142	Precinct Tabulator	13	112	10	0	0	122	155	122	40	57	25	122	40	57	25	0	0	0	0	0	0	0	0	0	0	40	57	25	122	0	0	0
NORTHEAST UNORG TOWNS	0240	11/5/2008 0:53	24	Precinct Tabulator	7	31	0	0	0	31	31	31	20	5	6	31	20	5	6	0	0	0	0	0	0	0	0	0	0	20	5	6	31	0	0	0
UNORG TOWN 48-27 (BLIND LAKE UNORG)	0255	11/4/2008 22:03	24	Precinct Tabulator	3	21	3	0	0	24	27	24	8	13	3	24	8	13	3	0	0	0	0	0	0	0	0	0	0	8	13	3	24	0	0	0
UNORG NW AITKIN P2	0260	11/4/2008 22:36	88	Precinct Tabulator	6	72	7	0	0	79	94	79	25	35	19	79	25	35	19	0	0	0	0	0	0	0	0	0	0	25	35	19	79	0	0	0
UNORG TOWN 51-27 (LEMAY UNORG)	0285	11/4/2008 23:48	34	Precinct Tabulator	1	20	2	0	0	22	35	22	5	14	3	22	5	14	3	0	0	0	0	0	0	0	0	0	0	5	14	3	22	0	0	0
UNORG NW AITKIN P1	0290	11/4/2008 22:36	61	Precinct Tabulator	5	44	6	0	0	50	66	50	21	13	16	50	21	13	16	0	0	0	0	0	0	0	0	0	0	21	13	16	50	0	0	0
TOTAL	54		10482		1234	8330	1119	4	2	9455	11716	9455	3615	3892	1849	9356	3617	3891	1951	0	2	0	0	1	1	0	0	2	1	3617	3893	1951	9461	0	7	0

ANOKA

Precinct Name	Precinct Code	Date/Time First Reported	Voters Registered at 7AM	Voting Equipment	Registered on Election Day	Signatures	Regular Military Overseas Ballots	Federal Absentee Ballots	Presidential Absentee Ballots	Total Voters on Nov 4th Lawful or Otherwise	Registered Voters	Acknowledged Attempts On November 4th	Pre-Recount Coleman	Pre-Recount Franken	Pre-Recount Other	Pre-Recount Total	Recounted Coleman	Recounted Franken	Recounted Other	Challenges Franken	Challenges Coleman	Col [W]	Col [CB]	Fra [W]	Fra [CB]	Other [W]	Other [CB]	Change Coleman	Change Franken	Final COLEMAN	Final FRANKEN	Final OTHER	Final TOTAL	Total Voters 11/4 - Pre-Recount Results 11/17	Total Voters 11/4 - Final Recount Results 1/5	Registered Voters 11/4 - Final Recount Results 1/5
ANDOVER P-01	1010	11/4/2008 20:26	2042	Precinct Tabulator	237	1800	174	1	0	1975	2279	1975	1068	551	338	1957	1067	551	355	1	1	1	0	0	0	1	0	0	0	1068	551	356	1975	0	0	0
ANDOVER P-02	1020	11/4/2008 20:41	2021	Precinct Tabulator	281	1741	169	0	0	1910	2302	1910	999	569	331	1899	999	567	342	0	2	0	0	2	0	0	0	0	0	999	569	342	1910	0	0	0
ANDOVER P-03	1030	11/4/2008 20:56	1561	Precinct Tabulator	212	1363	99	2	0	1464	1773	1464	784	438	232	1454	784	438	242	0	0	0	0	0	0	0	0	0	0	784	438	242	1464	0	0	0
ANDOVER P-04	1040	11/4/2008 20:19	1035	Precinct Tabulator	130	810	156	0	0	966	1165	966	520	273	160	953	520	273	172	1	0	0	0	0	0	1	0	0	0	520	273	173	966	0	0	0
ANDOVER P-05	1050	11/4/2008 20:49	1434	Precinct Tabulator	276	1319	85	1	0	1405	1710	1405	657	510	232	1399	657	510	238	0	0	0	0	0	0	0	0	0	0	657	510	238	1405	0	0	0
ANDOVER P-06	1060	11/4/2008 20:19	1693	Precinct Tabulator	151	1485	137	0	0	1622	1844	1622	945	418	250	1613	945	418	259	0	0	0	0	0	0	0	0	0	0	945	418	259	1622	0	0	0
ANDOVER P-07	1070	11/4/2008 21:16	2577	Precinct Tabulator	414	2487	161	2	0	2650	2991	2650	1525	715	398	2638	1525	715	410	0	0	0	0	0	0	0	0	0	0	1525	715	410	2650	0	0	0
ANDOVER P-08	1080	11/4/2008 20:26	2116	Precinct Tabulator	330	1908	177	0	0	2085	2446	2085	1172	582	320	2074	1172	582	330	1	0	0	1	0	0	0	0	1	0	1173	582	330	2085	0	0	0
ANDOVER P-09	1090	11/4/2008 20:41	1677	Precinct Tabulator	229	1526	113	2	0	1641	1906	1641	875	465	290	1630	875	465	301	0	0	0	0	0	0	0	0	0	0	875	465	301	1641	0	0	0
ANDOVER P-10	1100	11/4/2008 20:41	1933	Precinct Tabulator	342	1766	136	1	2	1905	2275	1905	1015	591	284	1890	1015	591	299	0	0	0	0	0	0	0	0	0	0	1015	591	299	1905	0	0	0
ANOKA P-1	1210	11/4/2008 20:41	1018	Precinct Tabulator	220	824	98	0	0	922	1238	922	364	389	151	904	363	389	168	1	0	1	0	0	0	0	0	0	0	364	389	168	921	0	0	0
ANOKA P-2	1220	11/4/2008 20:19	1290	Precinct Tabulator	317	1055	120	1	1	1177	1607	1177	501	479	187	1167	501	478	197	0	0	0	0	0	0	0	0	0	-1	501	478	197	1176	0	0	0
ANOKA P-3	1230	11/4/2008 20:26	1376	Precinct Tabulator	198	1130	94	0	0	1224	1574	1224	543	465	206	1214	543	465	216	0	0	0	0	0	0	0	0	0	0	543	465	216	1224	0	0	0
ANOKA P-4	1240	11/4/2008 20:26	1264	Precinct Tabulator	260	1059	124	0	0	1183	1524	1183	503	461	214	1178	503	461	219	0	0	0	0	0	0	0	0	0	0	503	461	219	1183	0	0	0
ANOKA P-5	1250	11/4/2008 20:49	1214	Precinct Tabulator	228	960	133	1	0	1094	1442	1094	465	431	193	1089	467	431	198	0	0	0	0	0	0	0	0	2	0	467	431	198	1096	0	2	0
ANOKA P-6	1260	11/4/2008 20:19	1074	Precinct Tabulator	278	845	137	2	0	984	1352	984	372	424	174	970	372	423	188	0	1	0	0	1	0	0	0	0	0	372	424	188	984	0	0	0
ANOKA P-7	1270	11/4/2008 20:19	1277	Precinct Tabulator	259	1134	69	1	0	1204	1536	1204	481	490	223	1194	481	490	233	0	0	0	0	0	0	0	0	0	0	481	490	233	1204	0	0	0
ANOKA P-8	1280	11/4/2008 20:33	1228	Precinct Tabulator	174	1071	63	0	0	1134	1402	1134	506	392	229	1127	506	392	236	0	0	0	0	0	0	0	0	0	0	506	392	236	1134	0	0	0
BETHEL P-1	1410	11/4/2008 20:19	267	Precinct Tabulator	67	271	3	1	0	275	334	275	122	88	61	271	122	88	65	0	0	0	0	0	0	0	0	0	0	122	88	65	275	0	0	0
BLAINE D-1 P-1	1610	11/4/2008 20:41	1140	Precinct Tabulator	218	997	66	0	0	1063	1358	1063	454	405	188	1047	454	405	204	0	0	0	0	0	0	0	0	0	0	454	405	204	1063	0	0	0
BLAINE D-1 P-2	1630	11/4/2008 22:18	1942	Precinct Tabulator	361	1839	78	2	0	1919	2303	1919	857	749	303	1909	857	749	313	0	0	0	0	0	0	0	0	0	0	857	749	313	1919	0	0	0
BLAINE D-1 P-3	1640	11/4/2008 20:41	1018	Precinct Tabulator	199	914	60	1	0	975	1217	975	343	439	181	963	343	439	193	0	0	0	0	0	0	0	0	0	0	343	439	193	975	0	0	0
BLAINE D-1 P-4	1650	11/4/2008 20:33	1132	Precinct Tabulator	170	968	60	0	0	1028	1302	1028	414	435	173	1022	414	434	179	1	0	0	0	0	1	0	0	0	0	414	435	179	1028	0	0	0
BLAINE D-1 P-5	1660	11/4/2008 21:16	1482	Precinct Tabulator	238	1295	94	1	0	1390	1720	1390	543	602	238	1383	543	601	245	0	1	0	0	0	1	0	0	0	0	543	602	245	1390	0	0	0
BLAINE D-1 P-6	1670	11/4/2008 21:16	1293	Precinct Tabulator	224	1055	129	1	0	1185	1517	1185	447	544	188	1179	446	544	192	1	0	1	0	0	0	0	0	0	0	447	544	192	1183	0	0	0
BLAINE D-1 P-7	1680	11/4/2008 20:26	1179	Precinct Tabulator	210	1048	44	2	1	1095	1389	1095	438	410	237	1085	438	410	247	0	0	0	0	0	0	0	0	0	0	438	410	247	1095	0	0	0
BLAINE D-2 P-1	1810	11/4/2008 20:41	1382	Precinct Tabulator	246	1199	142	0	0	1341	1628	1341	610	488	235	1333	610	488	242	1	0	1	0	0	0	0	0	1	0	611	488	242	1341	0	0	0
BLAINE D-2 P-2	1820	11/4/2008 21:16	1495	Precinct Tabulator	368	1380	123	0	0	1503	1863	1503	657	596	237	1490	657	596	250	0	0	0	0	0	0	0	0	0	0	657	596	250	1503	0	0	0
BLAINE D-2 P-3	1840	11/4/2008 20:41	1669	Precinct Tabulator	374	1614	82	1	0	1697	2043	1697	677	689	319	1685	677	690	331	0	0	0	0	0	0	0	0	0	1	677	690	331	1698	0	1	0
BLAINE D-2 P-4	1850	11/4/2008 20:26	1657	Precinct Tabulator	275	1482	81	0	1	1564	1932	1564	666	612	273	1551	667	613	284	0	0	0	0	0	0	0	0	1	1	667	613	284	1564	0	0	0
BLAINE D-2 P-5	1860	11/4/2008 20:19	983	Precinct Tabulator	181	859	69	5	0	933	1164	933	352	401	173	926	352	400	180	0	1	0	0	1	0	0	0	0	0	352	401	180	933	0	0	0
BLAINE D-2 P-6	1870	11/4/2008 20:26	1208	Precinct Tabulator	182	1053	53	0	0	1106	1390	1106	375	494	224	1093	375	493	237	0	1	0	0	1	0	0	0	0	0	375	494	237	1106	0	0	0
BLAINE D-2 P-7	1872	11/4/2008 21:50	1299	Precinct Tabulator	176	1182	98	2	0	1282	1475	1282	660	411	204	1275	660	411	210	0	1	0	0	0	1	0	0	0	1	660	412	210	1282	0	0	0
BLAINE D-2 P-8	1875	11/4/2008 20:41	1585	Precinct Tabulator	278	1392	143	1	1	1537	1863	1537	809	503	217	1529	808	503	225	1	0	1	0	0	0	0	0	0	0	809	503	225	1537	0	0	0
BLAINE D-2 P-9	1880	11/4/2008 20:33	2053	Precinct Tabulator	651	2147	243	2	0	2392	2704	2392	1297	731	342	2370	1297	731	364	0	0	0	0	0	0	0	0	0	0	1297	731	364	2392	0	0	0
BLAINE D-3 P-1	2010	11/4/2008 21:39	1496	Precinct Tabulator	261	1402	127	2	0	1531	1757	1531	708	574	238	1520	707	574	249	0	0	0	0	0	0	0	0	-1	0	707	574	249	1530	0	0	0
BLAINE D-3 P-2	2020	11/4/2008 20:41	2560	Precinct Tabulator	482	2416	194	1	0	2611	3042	2611	1348	843	408	2599	1350	843	421	0	0	0	0	0	0	0	0	2	0	1350	843	421	2614	0	3	0
BLAINE D-3 P-3	2040	11/4/2008 20:41	1954	Precinct Tabulator	504	1826	110	0	0	1936	2458	1936	802	752	372	1926	802	752	383	0	0	0	0	0	0	0	0	0	0	802	752	383	1937	0	1	0
BLAINE D-3 P-4	2050	11/4/2008 20:26	1404	Precinct Tabulator	251	1311	93	1	0	1405	1655	1405	573	558	260	1391	574	558	273	0	1	0	0	0	0	1	0	1	0	574	558	274	1406	0	1	0
BLAINE D-3 P-5	2060	11/4/2008 20:19	919	Precinct Tabulator	136	735	36	0	0	771	1055	771	275	329	158	762	275	329	167	0	0	0	0	0	0	0	0	0	0	275	329	167	771	0	0	0
BLAINE D-3 P-6	2070	11/4/2008 20:19	723	Precinct Tabulator	140	627	40	0	0	667	863	667	283	252	129	664	283	252	132	0	0	0	0	0	0	0	0	0	0	283	252	132	667	0	0	0
CENTERVILLE P-1	2410	11/4/2008 20:49	2293	Precinct Tabulator	397	2086	111	0	0	2197	2690	2197	1109	678	394	2181	1111	678	410	1	0	1	0	0	0	0	0	3	0	1112	678	410	2200	0	3	0
CIRCLE PINES P-1	2610	11/4/2008 20:26	1259	Precinct Tabulator	185	1111	53	2	1	1167	1444	1167	437	505	217	1159	437	505	225	0	0	0	0	0	0	0	0	0	0	437	505	225	1167	0	0	0
CIRCLE PINES P-2	2620	11/4/2008 22:03	2073	Precinct Tabulator	261	1787	171	2	0	1960	2334	1960	898	737	314	1949	898	737	324	1	0	1	0	0	0	0	0	1	0	899	737	324	1960	0	0	0
COLUMBIA HEIGHTS P-1	2810	11/4/2008 20:26	1496	Precinct Tabulator	341	1362	69	3	2	1436	1837	1436	421	770	229	1420	421	770	245	0	0	0	0	0	0	0	0	0	0	421	770	245	1436	0	0	0
COLUMBIA HEIGHTS P-2	2820	11/4/2008 20:33	1317	Precinct Tabulator	309	1245	43	1	0	1289	1626	1289	361	688	224	1273	361	688	240	0	0	0	0	0	0	0	0	0	0	361	688	240	1289	0	0	0
COLUMBIA HEIGHTS P-3	2830	11/4/2008 20:41	1337	Precinct Tabulator	251	1180	76	4	3	1263	1588	1263	345	671	228	1244	345	671	247	0	0	0	0	0	0	0	0	0	0	345	671	247	1263	0	0	0
COLUMBIA HEIGHTS P-4	2840	11/4/2008 20:41	1330	Precinct Tabulator	270	1116	80	1	0	1197	1600	1197	343	664	183	1190	343	664	190	0	0	0	0	0	0	0	0	0	0	343	664	190	1197	0	0	0
COLUMBIA HEIGHTS P-5	2850	11/4/2008 20:26	1310	Precinct Tabulator	220	1087	121	1	0	1209	1530	1209	404	593	197	1194	407	594	212	0	0	0	0	0	0	0	0	3	1	407	594	212	1213	0	4	0
COLUMBIA HEIGHTS P-6	2860	11/4/2008 20:26	1226	Precinct Tabulator	183	1069	110	3	0	1182	1409	1182	443	516	207	1166	443	516	222	0	1	0	0	0	0	0	1	0	0	443	516	223	1182	0	0	0
COLUMBIA HEIGHTS P-7	2870	11/4/2008 20:19	1292	Precinct Tabulator	218	1093	70	1	0	1164	1510	1164	365	573	211	1149	365	573	226	0	1	0	0	1	0	0	0	0	1	365	574	226	1165	0	1	0
COLUMBIA HEIGHTS P-8	2880	11/4/2008 20:49	1324	Precinct Tabulator	229	1145	51	2	0	1198	1553	1198	331	634	218	1183	331	634	233	0	0	0	0	0	0	0	0	0	0	331	634	233	1198	0	0	0
COLUMBUS P-1	3010	11/4/2008 20:41	2691	Precinct Tabulator	306	2350	138	0	0	2488	2997	2488	1180	825	470	2475	1180	825	483	0	0	0	0	0	0	0	0	0	0	1180	825	483	2488	0	0	0
COON RAPIDS W-1 P-1	3210	11/4/2008 22:03	1689	Precinct Tabulator	282	1469	105	1	0	1575	1971	1575	750	534	275	1559	750	534	291	0	0	0	0	0	0	0	0	0	0	750	534	291	1575	0	0	0
COON RAPIDS W-1 P-2	3220	11/4/2008 20:49	1729	Precinct Tabulator	312	1522	99	4	0	1625	2041	1625	672	621	317	1610	672	621	332	0	0	0	0	0	0	0	0	0	0	672	621	332	1625	0	0	0
COON RAPIDS W-1 P-3	3230	11/4/2008 20:26	1959	Precinct Tabulator	356	1776	148	1	0	1925	2315	1925	931	670	312	1913	931	670	324	0	0	0	0	0	0	0	0	0	0	931	670	324	1925	0	0	0
COON RAPIDS W-1 P-4	3240	11/4/2008 20:19	2073	Precinct Tabulator	282	1892	153	2	1	2048	2355	2048	1089	614	326	2029	1091	617	346	0	0	0	0	0	0	0	0	2	3	1091	617	346	2054	0	6	0
COON RAPIDS W-2 P-1	3410	11/4/2008 21:03	2357	Precinct Tabulator	422	2086	249	3	2	2340	2779	2340	1038	872	414	2324	1036	873	428	2	1	0	0	0	0	2	1	-2	1	1036	873	431	2340	0	0	0
COON RAPIDS W-2 P-2	3420	11/4/2008 20:26	2029	Precinct Tabulator	264	1789	148	0	0	1937	2293	1937	906	709	313	1928	905	709	322	0	0	0	0	0	0	0	0	-1	0	905	709	322	1936	0	0	0
COON RAPIDS W-2 P-3	3430	11/4/2008 20:19	2058	Precinct Tabulator	360	1813	169	1	0	1983	2418	1983	861	774	330	1965	862	774	347	0	0	0	0	0	0	0	0	1	0	862	774	347	1983	0	0	0
COON RAPIDS W-2 P-4	3440	11/4/2008 20:41	1789	Precinct Tabulator	285	1622	79	1	0	1702	2074	1702	671	696	325	1692	671	696	335	0	0	0	0	0	0	0	0	0	0	671	696	335	1702	0	0	0
COON RAPIDS W-3 P-1	3610	11/4/2008 20:49	1611	Precinct Tabulator	363	1345	106	2	0	1453	1974	1453	590	612	223	1425	590	612	251	0	0	0	0	0	0	0	0	0	0	590	612	251	1453	0	0	0
COON RAPIDS W-3 P-2	3620	11/4/2008 20:19	2144	Precinct Tabulator	322	1913	123	1	0	2037	2466	2037	874	811	341	2026	874	810	351	1	0	0	0	1	0	0	0	0	0	875	810	351	2036	0	0	0
COON RAPIDS W-3 P-3	3630	11/4/2008 20:33	1457	Precinct Tabulator	305	1268	115	0	0	1383	1762	1383	560	573	240	1373	560	573	250	0	0	0	0	0	0	0	0	0	0	560	573	250	1383	0	0	0
COON RAPIDS W-3 P-4	3640	11/4/2008 21:39	1801	Precinct Tabulator	329	1567	121	1	0	1689	2130	1689	668	708	294	1670	669	708	312	0	2	0	0	2	0	0	0	1	2	669	710	312	1691	0	2	0
COON RAPIDS W-4 P-1	3810	11/4/2008 20:26	640	Precinct Tabulator	159	566	66	1	1	634	799	634	253	274	97	624	253	274	107	0	0	0	0	0	0	0	0	0	0	253	274	107	634	0	0	0
COON RAPIDS W-4 P-2	3820	11/4/2008 21:16	1810	Precinct Tabulator	277	1594	158	1	1	1754	2087	1754	733	694	309	1736	733	694	327	0	0	0	0	0	0	0	0	0	0	733	694	327	1754	0	0	0
COON RAPIDS W-4 P-3	3830	11/4/2008 20:26	1439	Precinct Tabulator	206	1289	84	3	0	1376	1645	1376	596	531	242	1369	595	531	249	1	0	0	1	0	0	0	0	0	0	596	531	249	1376	0	0	0
COON RAPIDS W-4 P-4	3840	11/4/2008 20:19	1423	Precinct Tabulator	285	1223	80	1	0	1304	1708	1304	474	562	254	1290	474	562	270	0	0	0	0	0	0	0	0	0	0	474	562	270	1306	0	2	0
COON RAPIDS W-4 P-5	3850	11/4/2008 20:41	1552	Precinct Tabulator	304	1331	105	0	0	1436	1856	1436	616	530	272	1418	616	530	290	0	0	0	0	0	0	0	0	0	0	616	530	290	1436	0	0	0
COON RAPIDS W-5 P-1	4010	11/4/2008 20:26	1311	Precinct Tabulator	259	1128	68	1	0	1197	1570	1197	499	491	194	1184	499	490	207	0	1	0	0	1	0	0	0	0	0	499	491	207	1197	0	0	0
COON RAPIDS W-5 P-2	4020	11/4/2008 20:19	1217	Precinct Tabulator	238	1079	59	0	1	1139	1455	1139	436	478	215	1129	436	478	225	0	0	0	0	0	0	0	0	0	0	436	478	225	1139	0	0	0
COON RAPIDS W-5 P-3	4030	11/4/2008 20:41	1594	Precinct Tabulator	286	1395	93	0	0	1488	1880	1488	543	639	300	1482	541	636	305	2	1	1	1	0	0	1	0	0	-3	543	636	306	1485	0	0	0
COON RAPIDS W-5 P-4	4040	11/4/2008 21:50	1220	Precinct Tabulator	239	1102	55	0	0	1157	1459	1157	428	506	211	1145	428	506	223	0	0	0	0	0	0	0	0	0	0	428	506	223	1157	0	0	0
COON RAPIDS W-5 P-5	4050	11/4/2008 20:26	1396	Precinct Tabulator	385	1243	87	0	0	1330	1781	1330	562	511	230	1303	563	511	256	0	0	0	0	0	0	0	0	1	0	563	511	256	1330	0	0	0
EAST BETHEL P-1	4210	11/4/2008 20:33	2165	Precinct Tabulator	386	2018	98	0	0	2116	2551	2116	1003	676	421	2100	1003	676	436	0	1	0	0	0	0	1	0	0	0	1003	676	437	2116	0	0	0
EAST BETHEL P-2	4220	11/4/2008 20:56	2370	Precinct Tabulator	392	2124	128	0	0	2252	2762	2252	1038	746	455	2239	1038	746	468	0	0	0	0	0	0	0	0	0	0	1038	746	468	2252	0	0	0
EAST BETHEL P-3	4230	11/4/2008 20:41	2046	Precinct Tabulator	338	1874	112	0	0	1986	2384	1986	920	653	399	1972	919	653	413	1	0	0	1	0	0	0	0	0	0	920	653	413	1986	0	0	0
FRIDLEY W-1 P-1	4410	11/4/2008 21:39	1362	Precinct Tabulator	175	1152	84	1	0	1237	1537	1237	484	526	217	1227	484	525	227	1	0	0	0	0	0	1	0	0	-1	484	525	228	1237	0	0	0
FRIDLEY W-1 P-2	4420	11/4/2008 20:33	1333	Precinct Tabulator	168	1197	86	0	0	1283	1501	1283	496	551	229	1276	496	551	236	0	0	0	0	0	0	0	0	0	0	496	551	236	1283	0	0	0
FRIDLEY W-1 P-3	4430	11/4/2008 20:33	1434	Precinct Tabulator	313	1208	114	2	0	1324	1747	1324	422	660	227	1309	421	659	241	1	2	1	0	1	0	1	0	0	0	422	660	242	1324	0	0	0
FRIDLEY W-1 P-4	4440	11/4/2008 20:26	1259	Precinct Tabulator	238	1083	63	4	0	1150	1497	1150	396	557	186	1139	396	557	197	0	0	0	0	0	0	0	0	0	0	396	557	197	1150	0	0	0
FRIDLEY W-2 P-1	4610	11/4/2008 20:26	1185	Precinct Tabulator	282	1031	58	0	0	1089	1467	1089	392	459	221	1072	391	459	238	0	0	0	0	0	0	0	0	-1	0	391	459	238	1088	0	0	0
FRIDLEY W-2 P-2	4620	11/4/2008 21:16	1029	Precinct Tabulator	225	883	55	1	0	939	1254	939	312	453	162	927	311	454	171	1	2	1	0	0	0	2	0	0	1	312	454	173	939	0	0	0
FRIDLEY W-2 P-3	4630	11/4/2008 20:33	1494	Precinct Tabulator	193	1269	122	2	0	1393	1687	1393	580	578	225	1383	580	578	235	0	0	0	0	0	0	0	0	0	0	580	578	235	1393	0	0	0
FRIDLEY W-2 P-4	4640	11/4/2008 20:19	747	Precinct Tabulator	104	632	74	4	0	710	851	710	288	313	104	705	288	313	108	0	1	0	0	0	0	0	1	0	0	288	313	109	710	0	0	0
FRIDLEY W-2 P-5	4650	11/4/2008 20:26	733	Precinct Tabulator	138	657	48	1	0	706	871	706	260	325	116	701	260	325	121	0	0	0	0	0	0	0	0	0	0	260	325	121	706	0	0	0
FRIDLEY W-3 P-1	4810	11/4/2008 21:50	1192	Precinct Tabulator	305	1085	74	1	0	1160	1497	1160	407	547	193	1147	407	547	206	0	0	0	0	0	0	0	0	0	0	407	547	206	1160	0	0	0
FRIDLEY W-3 P-2	4820	11/4/2008 20:56	1639	Precinct Tabulator	312	1448	127	3	0	1578	1951	1578	575	710	281	1566	574	709	292	2	1	1	0	1	0	1	0	0	0	575	710	293	1578	0	0	0
FRIDLEY W-3 P-3	4830	11/4/2008 20:26	807	Precinct Tabulator	324	749	52	0	0	801	1131	801	231	416	138	785	231	417	153	1	0	0	0	0	0	1	0	0	1	231	417	154	802	0	1	0
FRIDLEY W-3 P-4	4840	11/4/2008 20:26	1073	Precinct Tabulator	205	929	52	0	0	981	1278	981	297	498	178	973	297	497	186	0	1	0	0	1	0	0	0	0	0	297	498	186	981	0	0	0
HAM LAKE P-1	5010	11/4/2008 20:33	1105	Precinct Tabulator	196	989	81	2	0	1072	1301	1072	541	344	182	1067	539	344	187	3	0	0	2	0	0	0	1	0	0	541	344	188	1073	0	1	0
HAM LAKE P-2	5020	11/4/2008 20:41	1612	Precinct Tabulator	164	1309	187	0	2	1498	1776	1498	850	396	245	1491	849	396	252	1	0	1	0	0	0	0	0	0	0	850	396	252	1498	0	0	0
HAM LAKE P-3	5030	11/4/2008 20:33	1279	Precinct Tabulator	178	1136	72	0	0	1208	1457	1208	606	360	233	1199	606	360	242	0	0	0	0	0	0	0	0	0	0	606	360	242	1208	0	0	0
HAM LAKE P-4	5040	11/4/2008 20:26	1702	Precinct Tabulator	239	1557	118	0	0	1675	1941	1675	904	488	275	1667	902	488	283	2	1	2	0	1	0	0	0	0	1	904	489	283	1676	0	1	0
HAM LAKE P-5	5050	11/4/2008 21:16	1940	Precinct Tabulator	261	1746	134	1	0	1881	2201	1881	1029	531	305	1865	1025	531	320	4	1	4	0	0	0	0	1	0	0	1029	531	321	1881	0	0	0
HAM LAKE P-6	5060	11/4/2008 20:41	1669	Precinct Tabulator	262	1501	125	0	0	1626	1931	1626	895	436	283	1614	895	436	296	0	1	0	0	1	0	0	0	0	1	895	437	296	1628	0	2	0
HILLTOP P-1	5210	11/4/2008 20:33	408	Precinct Tabulator	85	320	5	0	0	325	493	325	67	189	62	318	67	188	69	0	1	0	0	1	0	0	0	0	0	67	189	69	325	0	0	0
LEXINGTON P-1	5410	11/4/2008 22:03	1005	Precinct Tabulator	240	929	36	1	0	966	1245	966	350	401	206	957	348	401	215	3	0	1	1	0	0	1	0	0	0	350	401	216	967	0	1	0
LINO LAKES P-1	5610	11/4/2008 20:33	1139	Precinct Tabulator	199	1079	79	0	0	1158	1338	1158	511	398	236	1145	511	396	249	0	2	0	0	2	0	0	0	0	0	511	398	249	1158	0	0	0
LINO LAKES P-2	5620	11/4/2008 20:19	1664	Precinct Tabulator	339	1607	133	0	0	1740	2003	1740	821	588	314	1723	822	588	331	1	0	1	0	0	0	0	0	2	0	823	588	331	1742	0	2	0
LINO LAKES P-3	5630	11/4/2008 21:03	1525	Precinct Tabulator	198	1343	108	0	0	1451	1723	1451	647	504	285	1436	647	505	299	1	0	1	0	0	0	0	0	1	1	648	505	299	1452	0	1	0
LINO LAKES P-4	5640	11/4/2008 20:41	2070	Precinct Tabulator	285	1825	208	2	0	2035	2355	2035	1177	548	294	2019	1174	548	310	3	0	3	0	0	0	0	0	0	0	1177	548	310	2035	0	0	0
LINO LAKES P-5	5650	11/4/2008 20:56	1047	Precinct Tabulator	182	980	95	0	0	1075	1229	1075	487	383	195	1065	485	383	204	3	0	1	1	0	0	1	0	0	0	487	383	205	1075	0	0	0
LINO LAKES P-6	5660	11/4/2008 20:41	1829	Precinct Tabulator	237	1527	217	0	0	1744	2066	1744	1025	444	259	1728	1023	442	275	2	2	2	0	1	1	0	0	0	0	1025	444	275	1744	0	0	0
LINO LAKES P-7	5670	11/4/2008 20:33	1870	Precinct Tabulator	206	1723	125	0	0	1848	2076	1848	1007	545	288	1840	1005	544	297	1	1	1	0	0	0	0	1	-1	-1	1006	544	298	1848	0	0	0
LINWOOD P-1	5810	11/4/2008 22:36	3152	Precinct Tabulator	496	2912	139	0	0	3051	3648	3051	1460	983	584	3027	1455	981	606	4	5	3	2	2	0	1	1	0	0	1460	983	608	3051	0	0	0
NOWTHEN P-1	5910	11/4/2008 21:16	2642	Precinct Tabulator	353	2497	112	0	0	2609	2995	2609	1452	677	471	2600	1448	672	479	4	5	4	0	2	2	0	1	0	-1	1452	676	480	2608	0	0	0
OAK GROVE P-1	6010	11/4/2008 20:26	1621	Precinct Tabulator	318	1523	148	0	0	1671	1939	1671	823	501	322	1646	821	500	347	2	1	2	0	1	0	0	0	0	0	823	501	347	1671	0	0	0
OAK GROVE P-2	6020	11/4/2008 20:26	1671	Precinct Tabulator	240	1533	106	3	0	1642	1911	1642	884	468	274	1626	884	468	290	0	0	0	0	0	0	0	0	0	0	884	468	290	1642	0	0	0
OAK GROVE P-3	6030	11/4/2008 20:19	1432	Precinct Tabulator	201	1311	103	0	0	1414	1633	1414	734	379	288	1401	733	377	301	1	2	1	0	2	0	0	0	0	0	734	379	301	1414	0	0	0
RAMSEY W-1 P-1	6210	11/4/2008 20:49	2390	Precinct Tabulator	464	2296	165	5	0	2466	2854	2466	1269	757	427	2453	1263	753	438	7	4	7	0	4	0	0	0	1	0	1270	757	438	2465	0	0	0
RAMSEY W-1 P-2	6220	11/4/2008 20:26	1391	Precinct Tabulator	170	1250	110	2	0	1362	1561	1362	727	388	241	1356	727	386	247	1	2	1	0	2	0	0	0	1	0	728	388	247	1363	0	1	0
RAMSEY W-2 P-1	6410	11/4/2008 21:16	1397	Precinct Tabulator	158	1249	91	1	0	1340	1555	1340	748	347	234	1329	748	347	244	1	0	1	0	0	0	0	0	0	0	749	347	244	1340	0	0	0
RAMSEY W-2 P-2	6420	11/4/2008 20:56	1635	Precinct Tabulator	304	1513	110	1	1	1625	1939	1625	806	495	305	1606	804	492	324	2	3	2	0	2	1	0	0	0	0	806	495	324	1625	0	0	0
RAMSEY W-3 P-1	6610	11/4/2008 20:49	1722	Precinct Tabulator	525	1840	118	0	0	1958	2247	1958	972	632	333	1937	968	633	354	5	0	5	0	0	0	0	0	1	1	973	633	354	1960	0	2	0
RAMSEY W-3 P-2	6620	11/4/2008 20:41	1039	Precinct Tabulator	196	971	63	0	1	1035	1235	1035	451	370	202	1023	450	370	213	1	0	1	0	0	0	0	0	0	0	451	370	213	1034	0	0	0
RAMSEY W-4 P-1	6810	11/4/2008 21:03	1468	Precinct Tabulator	308	1407	99	2	0	1508	1776	1508	709	500	287	1496	708	499	299	1	2	1	0	2	0	0	0	0	1	709	501	299	1509	0	1	0
RAMSEY W-4 P-2	6820	11/4/2008 21:03	1597	Precinct Tabulator	241	1441	120	0	0	1561	1838	1561	759	490	296	1545	756	489	310	3	1	3	0	1	0	0	0	0	0	759	490	310	1559	0	0	0
SAINT FRANCIS P-1	7010	11/4/2008 21:16	2116	Precinct Tabulator	449	2017	99	2	0	2118	2565	2118	980	689	429	2098	974	686	447	7	4	4	2	4	0	1	0	0	1	980	690	448	2118	0	0	0
SAINT FRANCIS P-2	7020	11/4/2008 21:39	1545	Precinct Tabulator	315	1438	91	5	0	1534	1860	1534	749	485	287	1521	744	483	300	5	2	5	0	1	1	0	0	0	0	749	485	300	1534	0	0	0
SPRING LAKE PARK P-1A	7210	11/4/2008 20:33	960	Precinct Tabulator	204	831	62	2	0	895	1164	895	357	382	152	891	353	380	155	2	2	1	0	2	0	1	0	-3	0	354	382	156	892	0	0	0
SPRING LAKE PARK P-2	7220	11/4/2008 20:41	1392	Precinct Tabulator	210	1227	75	0	0	1302	1602	1302	498	545	247	1290	493	540	258	6	5	5	0	1	3	0	2	0	-1	498	544	260	1302	0	0	0
SPRING LAKE PARK P-3	7230	11/4/2008 20:26	1531	Precinct Tabulator	284	1378	69	1	0	1448	1815	1448	501	667	269	1437	499	664	279	3	3	2	0	3	0	1	0	0	0	501	667	280	1448	0	0	0
TOTAL	124		189349		33223	169482	12926	129	22	182559	222572	182559	82289	66790	31958	181037	82219	66742	33442	102	74	76	13	44	14	19	10	18	11	82308	66800	33471	182579	0	39	0

BECKER

Precinct Name	Precinct Code	Date/Time First Reported	Voters Registered at 7AM	Voting Equipment	Registered on Election Day	Signatures	Regular Military Overseas Ballots	Federal Absentee Ballots	Presidential Absentee Ballots	Total Voters on Nov 4th Lawful or Otherwise	Registered Voters	Acknowledged Attempts On November 4th	Pre-Recount Coleman	Pre-Recount Franken	Pre-Recount Other	Pre-Recount Total	Recounted Coleman	Recounted Franken	Recounted Other	Challenges Franken	Challenges Coleman	Col [W]	Col [CB]	Fra [W]	Fra [CB]	Other [W]	Other [CB]	Change Coleman	Change Franken	Final COLEMAN	Final FRANKEN	Final OTHER	Final TOTAL	Total Voters 11/4 - Pre-Recount Results 11/17	Total Voters 11/4 - Final Recount Results 1/5	Registered Voters 11/4 - Final Recount Results 1/5
ATLANTA TWP	0005	11/4/2008 21:50	59	Precinct Tabulator	2	39	0	0	0	39	61	39	16	19	4	39	20	22	8	0	0	0	0	0	0	0	0	4	3	20	22	8	50	0	11	0
AUDUBON	0010	11/4/2008 22:18	272	Precinct Tabulator	40	218	19	0	0	237	312	237	107	70	49	226	107	68	60	0	2	0	0	0	2	0	0	0	0	107	70	60	237	0	0	0
AUDUBON TWP	0015	11/4/2008 21:39	379	Precinct Tabulator	31	298	48	1	0	347	410	347	158	119	62	339	159	118	69	0	1	0	0	1	0	0	0	1	0	159	119	69	347	0	0	0
BURLINGTON TWP	0020	11/4/2008 22:52	930	Precinct Tabulator	130	784	50	0	0	834	1060	834	453	249	123	825	452	244	132	1	5	1	0	4	1	0	0	0	0	453	249	132	834	0	0	0
CALLAWAY	0025	11/4/2008 21:16	120	Precinct Tabulator	17	90	4	0	0	94	137	94	26	49	15	90	27	48	19	0	1	0	0	1	4	0	0	1	4	27	53	19	99	0	5	0
CALLAWAY TWP	0030	11/4/2008 22:52	182	Precinct Tabulator	0	116	0	0	0	116	182	116	41	57	17	115	54	54	20	2	8	2	0	4	0	0	0	15	1	56	58	20	134	0	18	0
CARSONVILLE TWP	0035	11/4/2008 21:39	198	Precinct Tabulator	27	123	13	0	0	136	225	136	70	56	8	134	70	56	10	0	0	0	0	0	0	0	0	0	0	70	56	10	136	0	0	0
CORMORANT TWP	0040	11/4/2008 22:18	818	Precinct Tabulator	56	577	133	0	0	710	874	710	338	242	126	706	333	238	129	6	4	4	2	4	0	0	0	1	0	339	242	129	710	0	0	0
CUBA TWP	0045	11/4/2008 22:18	165	Precinct Tabulator	17	149	15	0	0	164	182	164	70	69	23	162	70	60	25	0	9	0	0	9	0	0	0	0	0	70	69	25	164	0	0	0
DETROIT TWP	0050	11/4/2008 21:16	1318	Precinct Tabulator	179	1059	128	1	0	1188	1497	1188	621	384	172	1177	610	376	182	11	9	9	1	9	0	0	1	-1	1	620	385	183	1188	0	0	0
DETROIT LAKES W1 P1	0055	11/5/2008 0:08	1328	Precinct Tabulator	457	1185	89	4	0	1278	1785	1278	588	483	195	1266	587	482	207	1	1	0	1	1	0	0	0	0	0	588	483	207	1278	0	0	0
DETROIT LAKES W1 P2	0060	11/5/2008 0:08	54	Precinct Tabulator	5	47	8	0	0	55	59	55	36	15	4	55	35	15	4	1	0	1	0	0	0	0	0	0	0	36	15	4	55	0	0	0
DETROIT LAKES W2 P1	0065	11/4/2008 23:28	1540	Precinct Tabulator	352	1188	211	0	0	1399	1892	1399	714	473	177	1364	710	467	211	5	6	4	0	2	4	0	1	0	0	714	473	212	1399	0	0	0
DETROIT LAKES W3 P1	0075	11/4/2008 23:28	1572	Precinct Tabulator	336	1185	245	0	0	1430	1908	1430	770	475	169	1414	769	471	184	1	5	1	0	4	1	0	0	0	0	770	476	184	1430	0	0	0
DETROIT LAKES W3 P2	0080	11/4/2008 23:28	111	Precinct Tabulator	11	71	13	0	0	84	122	84	52	15	15	82	52	15	17	0	0	0	0	0	0	0	0	0	0	52	15	17	84	0	0	0
EAGLE VIEW TWP	0082	11/4/2008 22:18	107	Precinct Tabulator	20	81	21	0	0	102	127	102	31	54	14	99	31	54	17	0	0	0	0	0	0	0	0	0	0	31	54	17	102	0	0	0
ERIE TWP	0085	11/4/2008 22:18	1096	Precinct Tabulator	135	861	115	0	0	976	1231	976	525	303	144	972	525	303	148	0	0	0	0	0	0	0	0	0	0	525	303	148	976	0	0	0
EVERGREEN TWP	0090	11/4/2008 21:50	179	Precinct Tabulator	10	131	0	0	0	131	189	131	67	44	20	131	67	44	20	0	0	0	0	0	0	0	0	0	0	67	44	20	131	0	0	0
FOREST TWP	0095	11/4/2008 22:36	89	Precinct Tabulator	0	72	0	0	0	72	89	72	40	25	7	72	40	25	7	0	0	0	0	0	0	0	0	0	0	40	25	7	72	0	0	0
FRAZEE	0100	11/4/2008 22:52	677	Precinct Tabulator	158	523	54	0	0	577	835	577	288	192	79	559	288	186	96	1	6	1	0	5	1	0	0	1	0	289	192	96	577	0	0	0
GREEN VALLEY TWP	0105	11/4/2008 21:39	184	Precinct Tabulator	24	154	13	0	0	167	208	167	67	75	23	165	67	75	25	0	0	0	0	0	0	0	0	0	0	67	75	25	167	0	0	0
HAMDEN TWP	0110	11/4/2008 22:36	164	Precinct Tabulator	0	131	0	0	0	131	164	131	49	55	25	129	49	54	27	0	1	0	0	1	0	0	0	0	0	49	55	27	131	0	0	0
HEIGHT OF LAND TWP	0115	11/4/2008 21:50	445	Precinct Tabulator	28	334	36	0	0	370	473	370	211	112	46	369	211	112	47	0	0	0	0	0	0	0	0	0	0	211	112	47	370	0	0	0
HOLMESVILLE TWP	0120	11/4/2008 21:50	335	Precinct Tabulator	36	279	37	0	0	316	371	316	173	98	43	314	173	98	45	0	0	0	0	0	0	0	0	0	0	173	98	45	316	0	0	0
LAKE EUNICE TWP	0125	11/4/2008 23:28	1055	Precinct Tabulator	88	792	125	0	0	917	1143	917	437	340	135	912	434	336	140	3	4	2	1	1	3	0	0	0	0	437	340	140	917	0	0	0
LAKE PARK	0130	11/4/2008 23:43	494	Precinct Tabulator	56	390	9	0	0	399	550	399	166	170	53	389	166	169	63	0	1	0	0	0	1	0	0	0	0	166	170	63	399	0	0	0
LAKE PARK TWP	0135	11/4/2008 23:43	315	Precinct Tabulator	33	247	44	1	0	292	348	292	119	106	57	282	119	105	68	0	1	0	0	1	0	0	0	0	0	119	106	68	293	0	1	0
LAKE VIEW TWP	0140	11/4/2008 21:16	1177	Precinct Tabulator	150	910	140	5	0	1055	1327	1055	564	343	137	1044	564	343	148	0	0	0	0	0	0	0	0	0	0	564	343	148	1055	0	0	0
MAPLE GROVE TWP	0145	11/4/2008 22:18	220	Precinct Tabulator	34	173	13	0	0	186	254	186	65	101	16	182	65	101	20	0	0	0	0	0	0	0	0	0	0	65	101	20	186	0	0	0
OGEMA	0150	11/4/2008 21:50	67	Precinct Tabulator	8	50	0	0	0	50	75	50	12	27	10	49	12	27	11	0	0	0	0	0	0	0	0	0	0	12	27	11	50	0	0	0
OSAGE TWP	0155	11/4/2008 22:18	509	Precinct Tabulator	64	432	29	0	0	461	573	461	236	148	74	458	236	146	77	0	2	0	0	2	0	0	0	0	0	236	148	77	461	0	0	0
PINE POINT TWP	0160	11/4/2008 22:18	129	Precinct Tabulator	47	115	0	0	0	115	176	115	24	81	9	114	24	81	10	0	0	0	0	0	0	0	0	0	0	24	81	10	115	0	0	0
RICEVILLE TWP	0165	11/4/2008 21:50	70	Precinct Tabulator	3	46	0	0	0	46	73	46	26	11	9	46	29	14	9	0	0	0	0	0	0	0	0	3	3	29	14	9	52	0	6	0
RICHWOOD TWP	0170	11/4/2008 21:50	372	Precinct Tabulator	55	329	18	0	0	347	427	347	162	123	56	341	162	122	62	0	1	0	0	1	0	0	0	0	0	162	123	62	347	0	0	0
ROUND LAKE TWP	0175	11/4/2008 22:52	118	Precinct Tabulator	10	76	0	0	0	76	128	76	27	41	8	76	27	42	8	0	0	0	0	0	0	0	0	0	1	27	42	8	77	0	1	0
RUNEBERG TWP	0180	11/4/2008 22:52	219	Precinct Tabulator	43	206	9	0	0	215	262	215	118	54	41	213	117	53	43	1	1	1	0	1	0	0	0	0	0	118	54	43	215	0	0	0
SAVANNAH TWP	0185	11/4/2008 21:50	137	Precinct Tabulator	8	108	10	0	0	118	145	118	65	36	14	115	65	36	17	0	0	0	0	0	0	0	0	0	0	65	36	17	118	0	0	0
SHELL LAKE TWP	0190	11/4/2008 22:18	201	Precinct Tabulator	12	149	6	0	0	155	213	155	66	64	24	154	65	66	27	2	2	2	0	2	0	0	0	1	4	67	68	27	162	0	7	0
SILVER LEAF TWP	0195	11/4/2008 21:16	287	Precinct Tabulator	25	232	16	0	0	248	312	248	112	89	42	243	112	89	47	0	0	0	0	0	0	0	0	0	0	112	89	47	248	0	0	0
SPRING CREEK TWP	0200	11/4/2008 21:50	60	Precinct Tabulator	4	43	0	0	0	43	64	43	25	11	7	43	25	11	7	0	0	0	0	0	0	0	0	0	0	25	11	7	43	0	0	0
SPRUCE GROVE TWP	0205	11/4/2008 22:18	215	Precinct Tabulator	26	198	14	0	0	212	241	212	113	67	31	211	113	67	32	0	0	0	0	0	0	0	0	0	0	113	67	32	212	0	0	0
SUGAR BUSH TWP	0210	11/4/2008 23:43	299	Precinct Tabulator	44	240	28	0	0	268	343	268	113	120	33	266	107	112	35	6	8	6	0	6	2	0	0	0	0	113	120	35	268	0	0	0
TOAD LAKE TWP	0215	11/4/2008 21:39	316	Precinct Tabulator	20	235	28	0	0	263	336	263	143	79	38	260	131	59	39	11	19	11	0	16	2	1	0	-1	-2	142	77	40	259	0	0	0
TWO INLETS TWP	0220	11/4/2008 22:18	158	Precinct Tabulator	18	124	16	0	0	140	176	140	86	33	21	140	86	33	21	0	0	0	0	0	0	0	0	0	0	86	33	21	140	0	0	0
WALWORTH TWP	0225	11/4/2008 22:52	60	Precinct Tabulator	0	46	0	0	0	46	60	46	24	19	1	44	24	20	2	0	0	0	0	0	0	0	0	0	1	24	20	2	46	0	0	0
WHITE EARTH TWP	0230	11/4/2008 22:18	337	Precinct Tabulator	96	298	5	0	0	303	433	303	92	180	25	297	90	179	31	2	1	2	0	1	0	0	0	0	0	92	180	31	303	0	0	0
WOLF LAKE	0235	11/4/2008 22:18	32	Precinct Tabulator	3	24	0	0	0	24	35	24	15	8	1	24	15	8	1	0	0	0	0	0	0	0	0	0	0	15	8	1	24	0	0	0
WOLF LAKE TWP	0240	11/4/2008 22:52	138	Precinct Tabulator	8	106	0	0	0	106	146	106	80	16	8	104	91	15	13	0	0	0	0	0	0	0	0	11	-1	91	15	13	119	0	13	0
TOTAL	48		19307		2926	15264	1762	12	0	17038	22233	17038	8401	6000	2410	16811	8385	5919	2640	54	98	47	5	75	22	1	2	36	15	8437	6016	2643	17096	0	62	0

BELTRAMI

Precinct Name	Precinct Code	Date/Time First Reported	Voters Registered at 7AM	Voting Equipment	Registered on Election Day	Signatures	Regular Military Overseas Ballots	Federal Absentee Ballots	Presidential Absentee Ballots	Total Voters on Nov 4th Lawful or Otherwise	Registered Voters	Acknowledged Attempts On November 4th	Pre-Recount Coleman	Pre-Recount Franken	Pre-Recount Other	Pre-Recount Total	Recounted Coleman	Recounted Franken	Recounted Other	Challenges Franken	Challenges Coleman	Col [W]	Col [CB]	Fra [W]	Fra [CB]	Other [W]	Other [CB]	Change Coleman	Change Franken	Final COLEMAN	Final FRANKEN	Final OTHER	Final TOTAL	Total Voters 11/4 - Pre-Recount Results 11/17	Total Voters 11/4 - Final Recount Results 1/5	Registered Voters 11/4 - Final Recount Results 1/5
ALASKA TWP	0005	11/4/2008 22:36	140	Central Count	15	114	10	0	0	124	155	124	40	69	13	122	40	69	15	0	0	0	0	0	0	0	0	0	0	40	69	15	124	0	0	0
BATTLE TWP	0010	11/4/2008 21:03	22	Central Count	0	19	0	0	0	19	22	19	10	6	3	19	10	6	3	0	0	0	0	0	0	0	0	0	0	10	6	3	19	0	0	0
BEMIDJI TWP	0015	11/4/2008 23:58	1839	Precinct Tabulator	382	1551	132	3	1	1687	2221	1687	866	618	182	1666	866	618	203	0	0	0	0	0	0	0	0	0	0	866	618	203	1687	0	0	0
BEMIDJI W-1	0020	11/4/2008 23:53	1209	Precinct Tabulator	458	952	83	6	0	1041	1667	1041	415	487	105	1007	414	487	139	1	0	1	0	0	0	0	0	0	0	415	487	139	1041	0	0	0
BEMIDJI W-2	0025	11/5/2008 1:08	1177	Precinct Tabulator	353	894	106	0	0	1000	1530	1000	391	469	127	987	391	469	169	0	1	0	0	0	0	1	0	0	0	391	469	170	1030	0	30	0
BEMIDJI W-3	0030	11/5/2008 1:08	2065	Precinct Tabulator	594	1605	218	2	0	1825	2659	1825	785	792	201	1778	785	792	248	0	0	0	0	0	0	0	0	0	0	785	792	248	1825	0	0	0
BEMIDJI W-4	0035	11/5/2008 0:08	1430	Precinct Tabulator	347	1037	153	0	1	1191	1777	1191	477	547	139	1163	477	547	167	0	0	0	0	0	0	0	0	0	0	477	547	167	1191	0	0	0
BEMIDJI W-5	0040	11/4/2008 23:38	1601	Precinct Tabulator	314	1372	134	1	0	1507	1915	1507	599	694	192	1485	599	695	213	0	1	0	0	0	0	0	1	0	1	599	695	214	1508	0	1	0
BENVILLE TWP	0045	11/4/2008 23:09	65	Central Count	2	42	8	0	0	50	67	50	20	22	7	49	20	22	8	0	0	0	0	0	0	0	0	0	0	20	22	8	50	0	0	0
BIRCH TWP	0050	11/4/2008 22:03	56	Central Count	10	51	7	0	0	58	66	58	29	23	6	58	29	23	6	0	0	0	0	0	0	0	0	0	0	29	23	6	58	0	0	0
BLACKDUCK	0055	11/4/2008 22:36	359	Precinct Tabulator	93	303	29	0	0	332	452	332	156	128	39	323	156	128	48	0	0	0	0	0	0	0	0	0	0	156	128	48	332	0	0	0
BUZZLE TWP	0060	11/4/2008 23:58	180	Central Count	21	154	15	0	0	169	201	169	73	77	19	169	73	77	19	0	0	0	0	0	0	0	0	0	0	73	77	19	169	0	0	0
CORMANT TWP	0065	11/4/2008 21:29	107	Central Count	5	78	6	0	0	84	112	84	48	21	14	83	48	21	15	0	0	0	0	0	0	0	0	0	0	48	21	15	84	0	0	0
DURAND TWP	0070	11/4/2008 21:39	118	Central Count	10	86	11	0	0	97	128	97	50	33	14	97	50	33	14	0	0	0	0	0	0	0	0	0	0	50	33	14	97	0	0	0
ECKLES TWP	0075	11/5/2008 0:08	650	Precinct Tabulator	188	608	41	0	2	651	838	651	312	245	88	645	312	245	94	0	0	0	0	0	0	0	0	0	0	312	245	94	651	0	0	0
FROHN TWP	0080	11/4/2008 23:58	971	Precinct Tabulator	126	789	73	2	0	864	1097	864	406	338	113	857	406	338	120	0	0	0	0	0	0	0	0	0	0	406	338	120	864	0	0	0
FUNKLEY	0085	11/4/2008 21:03	6	Central Count	0	3	0	0	0	3	6	3	1	1	1	3	1	1	1	0	0	0	0	0	0	0	0	0	0	1	1	1	3	0	0	0
GRANT VALLEY TWP	0090	11/4/2008 23:09	1062	Precinct Tabulator	205	947	54	3	0	1004	1267	1004	496	364	134	994	496	364	144	0	0	0	0	0	0	0	0	0	0	496	364	144	1004	0	0	0
HAGALI TWP	0095	11/4/2008 22:52	208	Central Count	29	168	15	0	0	183	237	183	96	60	25	181	96	60	27	0	0	0	0	0	0	0	0	0	0	96	60	27	183	0	0	0
HAMRE TWP	0100	11/4/2008 21:29	8	Central Count	0	7	0	0	0	7	8	7	2	5	0	7	2	5	0	0	0	0	0	0	0	0	0	0	0	2	5	0	7	0	0	0
HINES TWP	0105	11/5/2008 0:38	430	Precinct Tabulator	58	364	28	1	0	393	488	393	200	120	68	388	200	121	72	0	0	0	0	0	0	0	0	0	1	200	121	72	393	0	0	0
HORNET TWP	0110	11/4/2008 22:36	115	Central Count	15	95	4	0	0	99	130	99	45	38	16	99	45	38	16	0	0	0	0	0	0	0	0	0	0	45	38	16	99	0	0	0
JONES TWP	0115	11/4/2008 21:39	141	Central Count	8	110	8	0	0	118	149	118	63	35	19	117	63	35	19	1	0	0	0	0	0	1	0	0	0	63	35	20	118	0	0	0
KELLIHER	0120	11/4/2008 23:58	166	Central Count	19	123	9	0	0	132	185	132	58	57	14	129	58	57	18	0	0	0	0	0	0	0	0	0	0	58	57	18	133	0	1	0
KELLIHER TWP	0125	11/4/2008 22:18	75	Central Count	4	55	3	0	0	58	79	58	26	19	13	58	26	19	13	0	0	0	0	0	0	0	0	0	0	26	19	13	58	0	0	0
LAMMERS TWP	0130	11/4/2008 21:29	306	Precinct Tabulator	48	272	11	0	1	284	354	284	165	72	43	280	165	72	47	0	0	0	0	0	0	0	0	0	0	165	72	47	284	0	0	0
LANGOR TWP	0135	11/4/2008 22:03	109	Central Count	9	80	9	0	0	89	118	89	46	26	15	87	46	26	17	0	0	0	0	0	0	0	0	0	0	46	26	17	89	0	0	0
LEE TWP	0140	11/4/2008 21:03	26	Central Count	1	18	1	0	0	19	27	19	10	5	4	19	10	5	4	0	0	0	0	0	0	0	0	0	0	10	5	4	19	0	0	0
LIBERTY TWP	0145	11/5/2008 0:08	416	Precinct Tabulator	49	324	29	0	0	353	465	353	165	139	44	348	165	139	51	0	0	0	0	0	0	0	0	0	0	165	139	51	355	0	2	0
MAPLE RIDGE TWP	0150	11/4/2008 22:18	62	Central Count	9	54	10	0	0	64	71	64	19	26	17	62	19	26	19	0	0	0	0	0	0	0	0	0	0	19	26	19	64	0	0	0
MINNIE TWP	0155	11/4/2008 21:39	15	Central Count	0	10	0	0	0	10	15	10	6	3	1	10	6	3	1	0	0	0	0	0	0	0	0	0	0	6	3	1	10	0	0	0
MOOSE LAKE TWP	0160	11/4/2008 22:18	127	Central Count	6	105	9	0	0	114	133	114	60	32	15	107	60	32	22	0	0	0	0	0	0	0	0	0	0	60	32	22	114	0	0	0
NEBISH TWP	0165	11/4/2008 21:39	167	Central Count	13	150	11	0	0	161	180	161	63	70	27	160	63	70	28	0	0	0	0	0	0	0	0	0	0	63	70	28	161	0	0	0
NORTHERN TWP P 01	0170	11/4/2008 22:52	2535	Precinct Tabulator	420	2150	223	2	0	2375	2955	2375	1261	841	245	2347	1261	840	274	0	1	0	0	0	0	0	1	0	-1	1261	840	275	2376	0	1	0
NORTHERN TWP P 02	0172	11/4/2008 22:52	258	Precinct Tabulator	32	197	32	0	0	229	290	229	117	89	19	225	117	90	21	0	0	0	0	0	0	0	0	0	1	117	90	21	228	0	0	0
O'BRIEN TWP	0175	11/4/2008 22:03	34	Central Count	2	30	1	0	0	31	36	31	16	11	3	30	16	11	4	0	0	0	0	0	0	0	0	0	0	16	11	4	31	0	0	0
PONEMAH PREC	0180	11/4/2008 22:52	565	Precinct Tabulator	43	367	0	0	0	367	608	367	27	313	23	363	27	313	27	0	0	0	0	0	0	0	0	0	0	27	313	27	367	0	0	0
PORT HOPE TWP	0185	11/4/2008 22:03	429	Precinct Tabulator	72	394	22	0	0	416	501	416	212	147	56	415	212	147	57	0	0	0	0	0	0	0	0	0	0	212	147	57	416	0	0	0
QUIRING TWP	0190	11/4/2008 21:39	42	Central Count	3	37	2	0	0	39	45	39	26	8	5	39	26	8	5	0	0	0	0	0	0	0	0	0	0	26	8	5	39	0	0	0
RED LAKE AGENCY PREC	0195	11/5/2008 0:08	1113	Precinct Tabulator	208	872	15	0	1	888	1321	888	58	787	41	886	58	787	43	0	0	0	0	0	0	0	0	0	0	58	787	43	888	0	0	0
REDBY PREC	0200	11/4/2008 23:09	828	Precinct Tabulator	115	631	3	0	0	634	943	634	40	564	19	623	40	564	30	0	0	0	0	0	0	0	0	0	0	40	564	30	634	0	0	0
LITTLE ROCK	0202	11/4/2008 22:18	451	Precinct Tabulator	71	354	1	0	0	355	522	355	21	319	14	354	21	319	15	0	0	0	0	0	0	0	0	0	0	21	319	15	355	0	0	0
ROOSEVELT TWP	0205	11/4/2008 23:09	153	Central Count	24	134	10	0	0	144	177	144	43	82	18	143	43	82	19	0	0	0	0	0	0	0	0	0	0	43	82	19	144	0	0	0
SHOOKS TWP	0210	11/4/2008 22:03	104	Central Count	4	83	6	0	0	89	108	89	66	11	11	88	66	11	12	0	0	0	0	0	0	0	0	0	0	66	11	12	89	0	0	0
SHOTLEY TWP	0215	11/4/2008 21:29	37	Central Count	2	29	5	0	0	34	39	34	14	16	4	34	14	16	4	0	0	0	0	0	0	0	0	0	0	14	16	4	34	0	0	0
SOLWAY	0220	11/4/2008 22:03	49	Central Count	4	40	4	0	0	44	53	44	28	10	4	42	28	10	6	0	0	0	0	0	0	0	0	0	0	28	10	6	44	0	0	0
SPRUCE GROVE TWP	0225	11/4/2008 22:03	36	Central Count	3	33	2	0	0	35	39	35	12	19	4	35	12	19	3	0	0	0	0	0	0	0	0	0	0	12	19	3	34	0	0	0
STEENERSON TWP	0230	11/4/2008 21:03	23	Central Count	0	21	0	0	0	21	23	21	4	10	7	21	4	10	7	0	0	0	0	0	0	0	0	0	0	4	10	7	21	0	0	0
SUGAR BUSH TWP	0235	11/4/2008 21:03	134	Central Count	8	100	11	0	0	111	142	111	54	41	16	111	54	41	16	0	0	0	0	0	0	0	0	0	0	54	41	16	111	0	0	0
SUMMIT TWP	0240	11/4/2008 23:09	176	Central Count	19	156	9	0	0	165	195	165	120	27	18	165	120	27	18	0	0	0	0	0	0	0	0	0	0	120	27	18	165	0	0	0
TAYLOR TWP	0245	11/4/2008 21:39	74	Central Count	1	59	2	0	0	61	75	61	30	19	11	60	30	19	12	0	0	0	0	0	0	0	0	0	0	30	19	12	61	0	0	0
TEN LAKE TWP	0250	11/5/2008 8:32	569	Precinct Tabulator	93	428	50	0	0	478	662	478	163	274	37	474	163	274	41	0	0	0	0	0	0	0	0	0	0	163	274	41	478	0	0	0
TENSTRIKE	0255	11/4/2008 22:03	104	Central Count	8	90	8	0	0	98	112	98	47	42	9	98	47	42	9	0	0	0	0	0	0	0	0	0	0	47	42	9	98	0	0	0
TURTLE LAKE TWP	0260	11/4/2008 23:28	891	Precinct Tabulator	116	698	118	3	0	819	1007	819	437	268	107	812	437	268	114	0	1	0	0	0	1	0	0	0	1	437	269	114	820	0	1	0
TURTLE RIVER	0265	11/4/2008 22:03	61	Central Count	5	49	5	0	0	54	66	54	18	29	5	52	18	29	7	0	0	0	0	0	0	0	0	0	0	18	29	7	54	0	0	0
TURTLE RIVER TWP	0270	11/4/2008 23:28	762	Precinct Tabulator	93	601	92	1	0	694	855	694	291	318	78	687	291	318	85	0	0	0	0	0	0	0	0	0	0	291	318	85	694	0	0	0
UNORG DIST 1	0275	11/4/2008 21:29	28	Central Count	0	20	2	0	0	22	28	22	9	11	1	21	9	11	2	0	0	0	0	0	0	0	0	0	0	9	11	2	22	0	0	0
UNORG DIST 2	0280	11/4/2008 22:03	15	Central Count	0	14	0	0	0	14	15	14	4	7	3	14	4	7	3	0	0	0	0	0	0	0	0	0	0	4	7	3	14	0	0	0
UNORG DIST 3	0285	11/4/2008 22:03	118	Central Count	4	88	13	0	0	101	122	101	40	45	15	100	40	45	16	0	0	0	0	0	0	0	0	0	0	40	45	16	101	0	0	0
WASKISH TWP	0290	11/4/2008 22:18	81	Central Count	2	67	2	0	0	69	83	69	34	26	9	69	34	26	9	0	0	0	0	0	0	0	0	0	0	34	26	9	69	0	0	0
WILTON	0295	11/4/2008 22:18	96	Central Count	15	79	16	0	0	95	111	95	44	41	9	94	44	41	10	0	0	0	0	0	0	0	0	0	0	44	41	10	95	0	0	0
WOODROW TWP	0300	11/4/2008 22:18	43	Central Count	4	34	7	0	0	41	47	41	20	14	6	40	19	14	7	1	0	1	0	0	0	0	0	0	0	20	14	7	41	0	0	0
TOTAL	62		25237		4762	20395	1888	24	6	22313	29999	22313	9454	10030	2515	21999	9452	10032	2856	3	4	2	0	0	1	1	3	0	3	9454	10033	2860	22347	0	36	0

BENTON

Precinct Name	Precinct Code	Date/Time First Reported	Voters Registered at 7AM	Voting Equipment	Registered on Election Day	Signatures	Regular Military Overseas Ballots	Federal Absentee Ballots	Presidential Absentee Ballots	Total Voters on Nov 4th Lawful or Otherwise	Registered Voters	Acknowledged Attempts On November 4th	Pre-Recount Coleman	Pre-Recount Franken	Pre-Recount Other	Pre-Recount Total	Recounted Coleman	Recounted Franken	Recounted Other	Challenges Franken	Challenges Coleman	Col [W]	Col [CB]	Fra [W]	Fra [CB]	Other [W]	Other [CB]	Change Coleman	Change Franken	Final COLEMAN	Final FRANKEN	Final OTHER	Final TOTAL	Total Voters 11/4 - Pre-Recount Results 11/17	Total Voters 11/4 - Final Recount Results 1/5	Registered Voters 11/4 - Final Recount Results 1/5
ALBERTA TWP	0005	11/4/2008 21:50	457	Precinct Tabulator	49	373	13	0	0	386	506	386	159	119	103	381	159	119	108	0	0	0	0	0	0	0	0	0	0	159	119	108	386	0	0	0
FOLEY	0010	11/4/2008 22:36	1339	Precinct Tabulator	226	1072	77	0	0	1149	1565	1149	472	374	289	1135	470	373	303	2	1	2	0	1	0	0	0	0	0	472	374	303	1149	0	0	0
GILMAN	0015	11/4/2008 23:48	116	Precinct Tabulator	8	107	0	0	0	107	124	107	39	32	33	104	39	32	36	0	0	0	0	0	0	0	0	0	0	39	32	36	107	0	0	0
GILMANTON TWP	0020	11/4/2008 22:18	517	Precinct Tabulator	46	427	28	0	0	455	563	455	188	131	132	451	188	131	136	0	0	0	0	0	0	0	0	0	0	188	131	136	455	0	0	0
GLENDORADO TWP	0025	11/5/2008 0:18	511	Precinct Tabulator	59	439	28	0	0	467	570	467	215	135	111	461	215	135	117	0	0	0	0	0	0	0	0	0	0	215	135	117	467	0	0	0
GRAHAM TWP	0030	11/5/2008 0:38	324	Precinct Tabulator	46	293	3	0	0	296	370	296	167	55	71	293	165	54	74	2	1	2	0	1	0	0	0	0	0	167	55	74	296	0	0	0
GRANITE LEDGE TWP	0035	11/4/2008 23:28	449	Precinct Tabulator	64	382	31	0	0	413	513	413	220	94	97	411	219	91	99	1	3	0	1	2	1	0	0	0	0	220	94	99	413	0	0	0
LANGOLA TWP	0040	11/4/2008 22:52	592	Precinct Tabulator	89	532	12	0	0	544	681	544	252	158	132	542	251	156	134	1	2	0	1	1	1	0	0	0	0	252	158	134	544	0	0	0
MAYHEW LAKE TWP	0045	11/4/2008 22:52	519	Precinct Tabulator	51	447	12	0	0	459	570	459	203	119	131	453	202	119	137	1	0	1	0	0	0	0	0	0	0	203	119	137	459	0	0	0
MAYWOOD TWP	0050	11/4/2008 22:03	558	Precinct Tabulator	58	468	25	0	0	493	616	493	224	139	123	486	224	139	129	1	0	1	0	0	0	0	0	1	0	225	139	129	493	0	0	0
MINDEN TWP P-1	0055	11/5/2008 1:28	1063	Precinct Tabulator	122	952	58	0	0	1010	1185	1010	511	256	236	1003	508	255	243	3	0	3	0	0	0	0	0	0	-1	511	255	243	1009	0	0	0
MINDEN TWP P-2	0056	11/5/2008 1:28	4	Precinct Tabulator	2	4	0	0	0	4	6	4	2	2	0	4	2	2	0	0	0	0	0	0	0	0	0	0	0	2	2	0	4	0	0	0
RICE	0060	11/4/2008 23:09	664	Precinct Tabulator	238	690	19	0	0	709	902	709	303	223	175	701	303	223	183	0	0	0	0	0	0	0	0	0	0	303	223	183	709	0	0	0
RONNEBY	0065	11/4/2008 23:38	27	Hand Count	5	27	0	0	0	27	32	27	11	9	7	27	11	9	7	0	0	0	0	0	0	0	0	0	0	11	9	7	27	0	0	0
ROYALTON	0067	11/4/2008 20:02	0		0	0	0	0	0	0	0	0	0	0	0	0	0	0	0	0	0	0	0	0	0	0	0	0	0	0	0	0	0	0	0	0
ST CLOUD W-2 P-1	0070	11/5/2008 1:43	455	Precinct Tabulator	102	365	24	0	0	389	557	389	111	206	68	385	111	206	71	1	0	1	0	0	0	0	0	1	0	112	206	71	389	0	0	0
ST CLOUD W-2 P-2	0075	11/5/2008 1:48	1031	Precinct Tabulator	351	816	49	0	0	865	1382	865	329	363	167	859	329	363	172	0	0	0	0	0	0	0	0	0	0	329	363	172	864	0	0	0
ST CLOUD W-2 P-3	0080	11/5/2008 1:53	786	Precinct Tabulator	168	642	24	0	0	666	954	666	225	293	138	656	225	293	148	0	0	0	0	0	0	0	0	0	0	225	293	148	666	0	0	0
ST CLOUD W-2 P-4	0085	11/5/2008 2:03	848	Precinct Tabulator	341	635	20	0	0	655	1189	655	209	316	115	640	207	315	130	2	1	2	0	1	0	0	0	0	0	209	316	130	655	0	0	0
ST CLOUD W-2 P-8	0086	11/5/2008 2:08	149	Precinct Tabulator	57	163	18	0	0	181	206	181	86	58	34	178	86	58	37	0	0	0	0	0	0	0	0	0	0	86	58	37	181	0	0	0
ST GEORGE TWP	0090	11/4/2008 23:09	695	Precinct Tabulator	85	617	48	0	0	665	780	665	331	160	165	656	329	160	174	2	0	2	0	0	0	0	0	0	0	331	160	174	665	0	0	0
SARTELL	0095	11/4/2008 23:33	1170	Precinct Tabulator	255	914	108	0	0	1022	1425	1022	456	353	195	1004	456	350	212	0	4	0	0	2	1	1	0	0	0	456	353	213	1022	0	0	0
SAUK RAPIDS P-1	0100	11/5/2008 2:18	1403	Precinct Tabulator	254	1176	64	0	0	1240	1657	1240	521	458	236	1215	519	457	260	2	2	2	1	1	0	0	0	1	0	522	458	260	1240	0	0	0
SAUK RAPIDS P-2	0105	11/5/2008 2:23	1299	Precinct Tabulator	231	1077	83	0	0	1160	1530	1160	490	421	244	1155	489	420	247	3	1	1	0	1	0	1	1	0	0	490	421	249	1160	0	0	0
SAUK RAPIDS P-3	0110	11/5/2008 2:33	1729	Precinct Tabulator	214	1511	62	0	0	1573	1943	1573	749	502	313	1564	749	500	322	0	2	0	0	2	0	0	0	0	0	749	502	322	1573	0	0	0
SAUK RAPIDS P-4	0111	11/5/2008 2:38	1409	Precinct Tabulator	269	1027	144	0	0	1171	1678	1171	503	417	234	1154	503	416	251	0	0	0	0	0	0	0	0	1	-1	503	416	251	1170	0	0	0
SAUK RAPIDS P-5	0112	11/5/2008 2:43	845	Precinct Tabulator	204	764	30	0	0	794	1049	794	373	250	159	782	373	250	172	0	0	0	0	0	0	0	0	0	0	373	250	172	795	0	1	0
SAUK RAPIDS P-6	0113	11/5/2008 2:48	174	Precinct Tabulator	91	213	12	0	0	225	265	225	98	80	45	223	97	80	47	1	0	1	0	0	0	0	0	0	0	98	80	47	225	0	0	0
SAUK RAPIDS P-7	0114	11/5/2008 2:53	176	Precinct Tabulator	74	196	3	0	0	199	250	199	102	63	34	199	102	63	34	0	0	0	0	0	0	0	0	0	0	102	63	34	199	0	0	0
SAUK RAPIDS TWP P-1	0115	11/4/2008 22:36	104	Precinct Tabulator	13	95	2	0	0	97	117	97	53	16	26	95	53	16	27	0	0	0	0	0	0	0	0	0	0	53	16	27	96	0	0	0
SAUK RAPIDS TWP P-3	0117	11/4/2008 22:18	282	Precinct Tabulator	18	233	16	0	0	249	300	249	123	69	56	248	123	69	58	0	0	0	0	0	0	0	0	0	0	123	69	58	250	0	1	0
WATAB TWP	0120	11/5/2008 0:08	1843	Precinct Tabulator	325	1666	93	0	0	1759	2168	1759	745	615	379	1739	737	608	397	8	8	8	0	5	3	0	0	0	1	745	616	397	1758	0	0	0
TOTAL	32		21538		4115	18323	1106	0	0	19429	25653	19429	8470	6486	4248	19204	8444	6462	4465	30	25	26	3	14	9	2	1	4	-1	8473	6485	4468	19426	0	2	0

BIG STONE

Precinct Name	Precinct Code	Date/Time First Reported	Voters Registered at 7AM	Voting Equipment	Registered on Election Day	Signatures	Regular Military Overseas Ballots	Federal Absentee Ballots	Presidential Absentee Ballots	Total Voters on Nov 4th Lawful or Otherwise	Registered Voters	Acknowledged Attempts On November 4th	Pre-Recount Coleman	Pre-Recount Franken	Pre-Recount Other	Pre-Recount Total	Recounted Coleman	Recounted Franken	Recounted Other	Challenges Franken	Challenges Coleman	Col [W]	Col [CB]	Fra [W]	Fra [CB]	Other [W]	Other [CB]	Change Coleman	Change Franken	Final COLEMAN	Final FRANKEN	Final OTHER	Final TOTAL	Total Voters 11/4 - Pre-Recount Results 11/17	Total Voters 11/4 - Final Recount Results 1/5	Registered Voters 11/4 - Final Recount Results 1/5
AKRON TWP	0005	11/4/2008 23:28	121	Precinct Tabulator	7	106	9	0	0	115	128	115	28	69	15	112	28	69	18	0	0	0	0	0	0	0	0	0	0	28	69	18	115	0	0	0
ALMOND TWP	0010	11/4/2008 21:39	88	Precinct Tabulator	6	69	3	0	0	72	94	72	22	35	14	71	22	35	15	0	0	0	0	0	0	0	0	0	0	22	35	15	72	0	0	0
ARTICHOKE TWP	0015	11/5/2008 0:13	61	Precinct Tabulator	0	58	1	0	0	59	61	59	19	27	13	59	19	27	13	0	0	0	0	0	0	0	0	0	0	19	27	13	59	0	0	0
BARRY	0020	11/4/2008 21:50	7	Precinct Tabulator	5	6	5	0	0	11	12	11	4	3	4	11	4	3	4	0	0	0	0	0	0	0	0	0	0	4	3	4	11	0	0	0
BIG STONE TWP	0025	11/4/2008 22:18	196	Precinct Tabulator	14	157	23	0	0	180	210	180	100	51	28	179	100	51	29	0	0	0	0	0	0	0	0	0	0	100	51	29	180	0	0	0
BROWNS VALLEY TWP	0030	11/5/2008 0:08	98	Precinct Tabulator	1	86	4	0	0	90	99	90	24	58	8	90	24	58	8	0	0	0	0	0	0	0	0	0	0	24	58	8	90	0	0	0
BEARDSLEY	0031	11/4/2008 23:09	132	Precinct Tabulator	0	112	0	0	0	112	132	112	34	59	15	108	34	59	18	1	0	0	0	1	0	0	0	1	0	35	59	18	112	0	0	0
CLINTON	0035	11/4/2008 23:28	291	Precinct Tabulator	20	212	12	1	0	225	311	225	72	107	43	222	72	107	46	0	0	0	0	0	0	0	0	0	0	72	107	46	225	0	0	0
CORRELL	0040	11/4/2008 23:43	28	Precinct Tabulator	1	22	1	0	0	23	29	23	6	9	8	23	6	9	8	0	0	0	0	0	0	0	0	0	0	6	9	8	23	0	0	0
FOSTER TWP	0045	11/4/2008 23:09	103	Precinct Tabulator	2	85	7	0	0	92	105	92	38	43	11	92	38	43	11	0	0	0	0	0	0	0	0	0	0	38	43	11	92	0	0	0
GRACEVILLE	0050	11/5/2008 0:13	407	Precinct Tabulator	35	274	67	1	0	342	442	342	110	167	61	338	111	167	63	0	1	0	0	1	0	0	0	1	1	111	168	63	342	0	0	0
GRACEVILLE TWP	0055	11/4/2008 22:18	84	Precinct Tabulator	1	50	2	0	0	52	85	52	25	18	9	52	25	18	9	0	0	0	0	0	0	0	0	0	0	25	18	9	52	0	0	0
JOHNSON	0056	11/4/2008 22:03	16	Precinct Tabulator	0	13	0	0	0	13	16	13	1	4	8	13	1	4	8	0	0	0	0	0	0	0	0	0	0	1	4	8	13	0	0	0
MALTA TWP	0060	11/4/2008 23:38	54	Precinct Tabulator	2	50	2	1	0	53	56	53	22	26	5	53	22	26	5	0	0	0	0	0	0	0	0	0	0	22	26	5	53	0	0	0
MOONSHINE TWP	0065	11/5/2008 0:08	57	Precinct Tabulator	2	51	2	0	0	53	59	53	28	16	9	53	28	16	9	0	0	0	0	0	0	0	0	0	0	28	16	9	53	0	0	0
ODESSA	0070	11/4/2008 23:53	85	Precinct Tabulator	1	65	1	0	0	66	86	66	30	26	10	66	30	25	10	1	0	0	0	0	1	0	0	0	0	30	26	10	66	0	0	0
ODESSA TWP	0075	11/4/2008 22:36	107	Precinct Tabulator	4	94	4	0	0	98	111	98	50	31	16	97	51	31	17	0	0	0	0	0	0	0	0	1	0	51	31	17	99	0	1	0
ORTONVILLE-P-1	0080	11/4/2008 22:36	857	Precinct Tabulator	76	629	94	0	0	723	933	723	350	248	103	701	349	248	125	1	0	1	0	0	0	0	0	0	0	350	248	125	723	0	0	0
ORTONVILLE-P-2	0085	11/4/2008 23:33	481	Precinct Tabulator	53	347	25	0	0	372	534	372	148	158	63	369	148	158	66	0	0	0	0	0	0	0	0	0	0	148	158	66	372	0	0	0
ORTONVILLE TWP	0086	11/4/2008 23:48	72	Precinct Tabulator	3	61	3	0	0	64	75	64	29	17	16	62	29	17	18	0	0	0	0	0	0	0	0	0	0	29	17	18	64	0	0	0
OTREY TWP	0090	11/5/2008 0:18	68	Precinct Tabulator	2	56	8	0	0	64	70	64	21	29	13	63	21	29	13	0	1	0	0	1	0	0	0	0	1	21	30	13	64	0	0	0
PRIOR TWP	0095	11/4/2008 22:52	162	Precinct Tabulator	5	104	7	1	0	112	167	112	36	54	20	110	36	53	22	0	1	0	0	0	1	0	0	0	0	36	54	22	112	0	0	0
TOQUA TWP	0100	11/4/2008 22:52	39	Precinct Tabulator	0	32	0	0	0	32	39	32	11	17	4	32	11	17	4	0	0	0	0	0	0	0	0	0	0	11	17	4	32	0	0	0
TOTAL	23		3614		240	2739	280	4	0	3023	3854	3023	1208	1272	496	2976	1209	1270	539	3	3	1	1	2	2	0	0	3	2	1211	1274	539	3024	0	1	0

BLUE EARTH

Precinct Name	Precinct Code	Date/Time First Reported	Voters Registered at 7AM	Voting Equipment	Registered on Election Day	Signatures	Regular Military Overseas Ballots	Federal Absentee Ballots	Presidential Absentee Ballots	Total Voters on Nov 4th Lawful or Otherwise	Registered Voters	Acknowledged Attempts On November 4th	Pre-Recount Coleman	Pre-Recount Franken	Pre-Recount Other	Pre-Recount Total	Recounted Coleman	Recounted Franken	Recounted Other	Challenges Franken	Challenges Coleman	Col [W]	Col [CB]	Fra [W]	Fra [CB]	Other [W]	Other [CB]	Change Coleman	Change Franken	Final COLEMAN	Final FRANKEN	Final OTHER	Final TOTAL	Total Voters 11/4 - Pre-Recount Results 11/17	Total Voters 11/4 - Final Recount Results 1/5	Registered Voters 11/4 - Final Recount Results 1/5
AMBOY	0005	11/4/2008 22:52	358	Precinct Tabulator	36	282	18	0	0	300	394	300	125	97	77	299	123	95	78	2	2	2	0	2	0	0	0	0	0	125	97	78	300	0	0	0
BEAUFORD TWP	0010	11/4/2008 22:03	260	Precinct Tabulator	4	212	15	0	0	227	266	227	96	72	58	226	96	72	59	0	0	0	0	0	0	0	0	0	0	96	72	59	227	0	0	0
BUTTERNUT VALLEY TWP	0015	11/4/2008 22:03	219	Precinct Tabulator	14	186	8	0	0	194	233	194	78	66	48	192	78	65	49	0	2	0	0	0	1	0	1	0	0	78	66	50	194	0	0	0
CAMBRIA TWP	0020	11/4/2008 22:36	179	Precinct Tabulator	19	143	18	0	0	161	198	161	58	66	36	160	55	66	37	3	0	3	0	0	0	0	0	0	0	58	66	37	161	0	0	0
CERESCO TWP	0025	11/4/2008 22:36	143	Precinct Tabulator	6	106	7	0	0	113	149	113	52	25	36	113	51	25	36	1	0	1	0	0	0	0	0	0	0	52	25	36	113	0	0	0
DANVILLE TWP	0030	11/4/2008 22:36	180	Precinct Tabulator	5	157	2	0	0	159	185	159	68	56	33	157	68	56	34	1	0	0	0	0	0	1	0	0	0	68	56	35	159	0	0	0
DECORIA TWP	0035	11/4/2008 23:09	755	Precinct Tabulator	78	645	44	0	0	689	833	689	298	214	168	680	296	213	177	2	1	2	0	1	0	0	0	0	0	298	214	177	689	0	0	0
EAGLE LAKE	0040	11/4/2008 23:28	1321	Precinct Tabulator	239	1147	69	0	0	1216	1560	1216	495	410	301	1206	490	404	309	6	7	4	1	6	0	2	0	0	0	495	410	311	1216	0	0	0
GARDEN CITY TWP	0045	11/4/2008 23:09	487	Precinct Tabulator	69	398	29	0	0	427	556	427	184	142	99	425	184	142	101	0	0	0	0	0	0	0	0	0	0	184	142	101	427	0	0	0
GOOD THUNDER	0050	11/4/2008 21:50	368	Precinct Tabulator	51	300	6	0	0	306	419	306	105	128	70	303	104	125	70	1	6	1	0	2	1	3	0	0	0	105	128	73	306	0	0	0
JAMESTOWN TWP	0055	11/4/2008 22:52	450	Precinct Tabulator	65	412	30	0	0	442	515	442	207	126	107	440	207	126	108	1	0	0	0	0	0	1	0	0	0	207	126	109	442	0	0	0
JUDSON TWP	0060	11/4/2008 21:29	381	Precinct Tabulator	39	331	25	0	0	356	420	356	141	125	86	352	141	125	90	0	0	0	0	0	0	0	0	0	0	141	125	90	356	0	0	0
LAKE CRYSTAL	0065	11/4/2008 23:09	1608	Precinct Tabulator	240	1257	67	1	0	1325	1848	1325	434	562	313	1309	433	557	327	3	5	2	0	4	1	1	0	1	0	435	562	328	1325	0	0	0
LE RAY TWP	0070	11/4/2008 23:28	513	Precinct Tabulator	47	413	29	0	0	442	560	442	182	157	99	438	180	154	102	3	3	2	0	3	0	1	0	0	0	182	157	103	442	0	0	0
LIME TWP	0075	11/4/2008 23:28	858	Precinct Tabulator	92	715	50	0	0	765	950	765	331	276	149	756	331	276	157	1	0	0	0	0	0	1	0	0	0	331	276	158	765	0	0	0
LINCOLN TWP	0080	11/4/2008 21:50	124	Precinct Tabulator	10	114	2	0	0	116	134	116	56	32	28	116	56	32	28	0	0	0	0	0	0	0	0	0	0	56	32	28	116	0	0	0
LYRA TWP	0085	11/4/2008 21:50	248	Precinct Tabulator	12	183	14	0	0	197	260	197	94	53	46	193	93	53	50	1	0	1	0	0	0	0	0	0	0	94	53	50	197	0	0	0
MCPHERSON TWP	0090	11/4/2008 22:36	252	Precinct Tabulator	32	230	11	0	0	241	284	241	97	78	62	237	92	73	66	4	6	4	0	6	0	0	0	-1	1	96	79	66	241	0	0	0
MADISON LAKE	0095	11/4/2008 22:52	623	Precinct Tabulator	102	499	31	0	0	530	725	530	179	226	121	526	179	226	125	0	0	0	0	0	0	0	0	0	0	179	226	125	530	0	0	0
MANKATO W-02 P-01	0100	11/4/2008 20:56	107	Precinct Tabulator	15	70	4	0	0	74	122	74	16	48	10	74	15	47	10	1	1	1	0	1	0	0	0	0	0	16	48	10	74	0	0	0
MANKATO W-02 P-02	0105	11/4/2008 20:56	1979	Precinct Tabulator	596	1650	173	5	0	1828	2575	1828	514	941	350	1805	499	908	372	15	34	15	0	30	3	1	0	0	0	514	941	373	1828	0	0	0
MANKATO W-02 P-03	0106	11/4/2008 22:36	2606	Precinct Tabulator	532	2113	293	0	0	2406	3138	2406	958	1000	426	2384	955	999	448	2	1	2	0	1	0	0	0	-1	0	957	1000	448	2405	0	0	0
MANKATO W-04 P-04	0110	11/4/2008 20:56	1276	Precinct Tabulator	396	960	76	0	0	1036	1672	1036	462	398	149	1009	462	397	176	0	1	0	0	1	0	0	0	0	0	462	398	176	1036	0	0	0
MANKATO W-04 P-05	0115	11/4/2008 20:49	1422	Precinct Tabulator	384	1096	161	0	0	1257	1806	1257	466	550	223	1239	465	550	241	1	0	1	0	0	0	0	0	0	0	466	550	241	1257	0	0	0
MANKATO W-04 P-06	0120	11/4/2008 20:56	1451	Precinct Tabulator	439	1138	80	0	0	1218	1890	1218	330	674	199	1203	330	674	214	0	0	0	0	0	0	0	0	0	0	330	674	214	1218	0	0	0
MANKATO W-01 P-07	0125	11/4/2008 20:56	1949	Precinct Tabulator	318	1593	154	0	0	1747	2267	1747	677	752	309	1738	659	731	318	18	21	17	1	10	11	0	0	0	0	677	752	318	1747	0	0	0
MANKATO W-01 P-08	0130	11/4/2008 20:56	1511	Precinct Tabulator	461	1250	92	0	0	1342	1972	1342	474	631	219	1324	474	631	237	0	0	0	0	0	0	0	0	0	0	474	631	237	1342	0	0	0
MANKATO W-01 P-09	0135	11/4/2008 20:56	1377	Precinct Tabulator	379	1332	120	0	0	1452	1756	1452	588	590	256	1434	582	585	271	8	6	6	0	5	0	3	0	0	0	588	590	274	1452	0	0	0
MANKATO W-05 P-10	0140	11/4/2008 20:56	344	Precinct Tabulator	102	325	42	0	0	367	446	367	108	185	67	360	107	185	74	1	0	1	0	0	0	0	0	0	0	108	185	74	367	0	0	0
MANKATO W-05 P-11	0145	11/4/2008 20:56	1867	Precinct Tabulator	331	1568	126	0	0	1694	2198	1694	620	792	263	1675	610	775	282	9	16	8	1	4	12	0	0	-1	-1	619	791	282	1692	0	0	0
MANKATO W-05 P-12	0150	11/4/2008 20:56	547	Precinct Tabulator	205	568	33	0	0	601	752	601	176	313	104	593	172	308	111	5	5	2	0	4	1	1	2	-2	0	174	313	114	601	0	0	0
MANKATO W-05 P-13	0155	11/4/2008 21:16	1297	Precinct Tabulator	826	1214	4	0	1	1219	2123	1219	516	546	114	1176	516	546	156	1	0	0	0	0	1	0	0	0	1	516	547	156	1219	0	0	0
MANKATO W-03 P-14	0160	11/4/2008 21:16	1266	Precinct Tabulator	827	1182	16	0	0	1198	2093	1198	459	542	155	1156	458	541	197	1	1	0	0	1	0	0	1	-1	0	458	542	198	1198	0	0	0
MANKATO W-03 P-15	0165	11/4/2008 20:56	1474	Precinct Tabulator	294	1209	158	4	0	1371	1768	1371	615	522	210	1347	615	522	234	0	0	0	0	0	0	0	0	0	0	615	522	234	1371	0	0	0
MANKATO W-03 P-16	0170	11/4/2008 21:16	973	Precinct Tabulator	487	706	1	0	0	707	1460	707	358	268	53	679	358	268	80	0	1	0	0	0	1	0	0	0	1	358	269	80	707	0	0	0

County	Precinct Name	Precinct Code	Date/Time First Reported	Voters Registered at 7AM	Voting Equipment	Registered on Election Day	Signatures	Regular Military Overseas Ballots	Federal Absentee Ballots	Presidential Absentee Ballots	Total Voters on Nov 4th Lawful or Otherwise	Registered Voters	Acknowledged Attempts On November 4th	November 17th 2008 7:18:47 AM CT Coleman	November 17th 2008 7:18:47 AM CT Franken	November 17th 2008 7:18:47 AM CT Other	November 17th 2008 7:18:47 AM CT Total	Recounted Coleman	Recounted Franken	Recounted Other	Challenges Franken	Challenges Coleman	Disposition Col [W]	Disposition Col [CB]	Disposition Fra [W]	Disposition Fra [CB]	Disposition Other [W]	Disposition Other [CB]	Change Coleman	Change Franken	Final Recount Totals COLEMAN	Final Recount Totals FRANKEN	Final Recount Totals OTHER	Final Recount Totals TOTAL	Total Voters 11/4 - Pre-Recount Results 11/17	Total Voters 11/4 - Final Recount Results 1/5	Registered Voters 11/4 - Final Recount Results 1/5
BLUE EARTH	MANKATO W-03 P-17	0175	11/4/2008 20:56	1085	Precinct Tabulator	536	1026	37	0	0	1063	1621	1063	408	480	158	1046	408	480	175	0	0	0	0	0	0	0	0	0	0	408	480	175	1063	0	0	0
	MANKATO W-03 P-18	0180	11/4/2008 21:16	786	Precinct Tabulator	344	739	41	0	0	780	1130	780	290	360	115	765	290	360	130	0	0	0	0	0	0	0	0	0	0	290	360	130	780	0	0	0
	MANKATO W-02 P-19	0185	11/4/2008 20:49	4	Precinct Tabulator	0	4	0	0	0	4	4	4	1	3	0	4	1	3	0	0	0	0	0	0	0	0	0	0	0	1	3	0	4	0	0	0
	MANKATO TWP	0195	11/4/2008 20:56	1404	Precinct Tabulator	146	1148	117	0	0	1265	1550	1265	592	435	233	1260	581	428	238	11	7	11	0	7	0	0	0	0	0	592	435	238	1265	0	0	0
	MAPLETON	0200	11/4/2008 22:18	914	Precinct Tabulator	155	806	63	0	0	869	1069	869	299	357	209	865	294	352	211	6	6	5	0	3	2	1	1	0	0	299	357	213	869	0	0	0
	MAPLETON TWP	0205	11/4/2008 22:03	168	Precinct Tabulator	12	142	2	0	0	144	180	144	77	32	35	144	77	32	35	0	0	0	0	0	0	0	0	0	0	77	32	35	144	0	0	0
	MEDO TWP	0210	11/4/2008 22:36	228	Precinct Tabulator	10	181	0	0	0	181	238	181	91	55	35	181	91	55	35	0	0	0	0	0	0	0	0	0	0	91	55	35	181	0	0	0
	MINNESOTA LAKE	0212	11/4/2008 20:49	5	Precinct Tabulator	0	2	0	0	0	2	5	2	1	0	1	2	1	0	0	0	0	0	0	0	0	0	0	0	0	1	0	0	1	0	0	0
	PEMBERTON	0215	11/4/2008 22:36	133	Precinct Tabulator	17	108	9	0	0	117	150	117	48	50	17	115	47	49	18	2	1	1	0	1	0	1	0	0	0	48	50	19	117	0	0	0
	PLEASANT MOUND TWP	0220	11/4/2008 22:36	169	Precinct Tabulator	14	124	9	0	0	133	183	133	72	35	23	130	70	33	26	2	2	2	0	2	0	0	0	0	0	72	35	26	133	0	0	0
	RAPIDAN TWP	0225	11/4/2008 23:28	797	Precinct Tabulator	64	675	42	0	0	717	861	717	331	234	148	713	329	233	15	2	1	2	0	1	0	0	0	0	0	331	234	15	580	0	0	0
	SAINT CLAIR	0230	11/4/2008 22:52	523	Precinct Tabulator	75	455	21	1	0	477	598	477	150	173	147	470	149	172	154	1	1	1	0	1	0	0	0	0	0	150	173	154	477	0	0	0
	SHELBY TWP	0235	11/4/2008 22:52	194	Precinct Tabulator	14	164	15	0	0	179	208	179	72	63	43	178	67	60	43	5	4	5	0	3	0	1	0	0	0	72	63	44	179	0	0	0
	SKYLINE	0240	11/4/2008 22:36	223	Precinct Tabulator	6	203	0	0	0	203	229	203	90	82	31	203	89	82	31	1	0	1	0	0	0	0	0	0	0	90	82	31	203	0	0	0
	SOUTH BEND TWP	0245	11/4/2008 21:50	868	Precinct Tabulator	150	720	83	0	0	803	1018	803	314	310	171	795	314	310	179	0	0	0	0	0	0	0	0	0	0	314	310	179	803	0	0	0
	STERLING TWP	0250	11/4/2008 22:52	207	Precinct Tabulator	23	183	4	0	0	187	230	187	86	51	45	182	85	51	50	1	0	1	0	0	0	0	0	0	0	86	51	50	187	0	0	0
	VERNON CENTER	0255	11/4/2008 23:09	206	Precinct Tabulator	31	190	1	1	0	192	237	192	69	60	61	190	69	60	63	0	0	0	0	0	0	0	0	0	0	69	60	63	192	0	0	0
	VERNON CENTER TWP	0260	11/4/2008 21:29	168	Precinct Tabulator	0	141	3	0	0	144	168	144	57	38	45	140	57	38	49	0	0	0	0	0	0	0	0	0	0	57	38	49	144	0	0	0
	TOTAL	53		38855		9351	32715	2455	12	1	35183	48206	35183	13665	14481	6561	34707	13553	14350	6876	122	141	103	4	99	34	18	5	-5	2	13660	14483	6899	35042	0	0	0
BROWN	ALBIN TWP	0005	11/4/2008 23:28	168	Precinct Tabulator	25	144	11	0	0	155	193	155	85	36	34	155	85	36	34	0	0	0	0	0	0	0	0	0	0	85	36	34	155	0	0	0
	BASHAW TWP	0010	11/4/2008 23:28	138	Precinct Tabulator	13	132	3	0	0	135	151	135	61	39	34	134	61	39	34	0	1	0	0	0	0	0	1	0	0	61	39	35	135	0	0	0
	BURNSTOWN TWP	0015	11/4/2008 23:28	146	Precinct Tabulator	21	122	8	0	0	130	167	130	76	27	26	129	76	27	27	0	0	0	0	0	0	0	0	0	0	76	27	27	130	0	0	0
	COBDEN	0020	11/4/2008 23:28	22	Precinct Tabulator	3	13	1	0	0	14	25	14	5	7	2	14	5	7	2	0	0	0	0	0	0	0	0	0	0	5	7	2	14	0	0	0
	COMFREY	0025	11/4/2008 23:28	257	Precinct Tabulator	34	200	14	0	0	214	291	214	79	75	57	211	79	75	60	0	0	0	0	0	0	0	0	0	0	79	75	60	214	0	0	0
	COTTONWOOD TWP	0030	11/4/2008 23:28	512	Precinct Tabulator	63	454	28	0	0	482	575	482	200	149	129	478	200	150	132	0	0	0	0	0	0	0	0	0	0	200	150	132	482	0	0	0
	EDEN TWP	0035	11/4/2008 23:28	152	Precinct Tabulator	19	135	9	0	0	144	171	144	81	25	36	142	81	25	38	0	0	0	0	0	0	0	0	0	0	81	25	38	144	0	0	0
	EVAN	0040	11/4/2008 23:28	38	Precinct Tabulator	6	32	5	0	0	37	44	37	12	17	7	36	12	17	8	0	0	0	0	0	0	0	0	0	0	12	17	8	37	0	0	0
	HANSKA	0045	11/4/2008 23:28	248	Precinct Tabulator	50	219	6	0	0	225	298	225	67	112	43	222	67	112	46	0	0	0	0	0	0	0	0	0	0	67	112	46	225	0	0	0
	HOME TWP	0050	11/4/2008 23:28	330	Precinct Tabulator	30	283	8	0	0	291	360	291	188	43	59	290	187	43	60	1	0	0	1	0	0	0	0	0	0	188	43	60	291	0	0	0
	LAKE HANSKA TWP	0055	11/4/2008 23:28	182	Precinct Tabulator	23	165	4	0	0	169	205	169	62	76	31	169	61	76	31	1	0	1	0	0	0	0	0	0	0	62	76	31	169	0	0	0
	LEAVENWORTH TWP	0060	11/4/2008 23:28	157	Precinct Tabulator	26	155	5	0	0	160	183	160	95	32	32	159	95	32	33	0	0	0	0	0	0	0	0	0	0	95	32	33	160	0	0	0
	LINDEN TWP	0065	11/4/2008 23:28	175	Precinct Tabulator	23	152	9	0	0	161	198	161	56	49	56	161	56	49	56	0	0	0	0	0	0	0	0	0	0	56	49	56	161	0	0	0
	MILFORD TWP	0070	11/4/2008 23:28	481	Precinct Tabulator	47	413	35	0	0	448	528	448	226	119	100	445	226	119	103	0	0	0	0	0	0	0	0	0	0	226	119	103	448	0	0	0
	MULLIGAN TWP	0075	11/4/2008 23:28	143	Precinct Tabulator	7	108	2	0	0	110	150	110	50	39	21	110	50	39	21	0	0	0	0	0	0	0	0	0	0	50	39	21	110	0	0	0
	NEW ULM W-1 P-1	0080	11/4/2008 23:28	886	Precinct Tabulator	140	747	53	0	0	800	1026	800	342	324	130	796	342	324	134	0	0	0	0	0	0	0	0	0	0	342	324	134	800	0	0	0
	NEW ULM W-1 P-2	0085	11/4/2008 23:28	945	Precinct Tabulator	188	787	61	0	0	848	1133	848	343	322	175	840	343	322	183	0	0	0	0	0	0	0	0	0	0	343	322	183	848	0	0	0
	NEW ULM W-2 P-1	0090	11/4/2008 23:28	892	Precinct Tabulator	150	720	55	0	2	777	1042	777	301	293	172	766	301	294	182	0	0	0	0	0	0	0	0	0	1	301	294	182	777	0	0	0
	NEW ULM W-2 P-2	0095	11/4/2008 23:28	1028	Precinct Tabulator	179	755	108	0	0	863	1207	863	368	324	159	851	368	324	170	0	1	0	0	0	1	0	0	0	1	368	325	170	863	0	0	0
	NEW ULM W-3 P-1	0100	11/4/2008 23:28	1453	Precinct Tabulator	161	1127	148	2	0	1277	1614	1277	578	443	245	1266	578	443	255	1	0	1	0	0	0	0	0	1	0	579	443	255	1277	0	0	0
	NEW ULM W-3 P-2	0105	11/4/2008 23:28	960	Precinct Tabulator	96	746	54	0	0	800	1056	800	319	290	184	793	317	290	191	2	0	2	0	0	0	0	0	0	0	319	290	191	800	0	0	0
	NEW ULM W-4 P-1	0110	11/4/2008 23:28	938	Precinct Tabulator	101	778	49	0	0	827	1039	827	335	288	200	823	335	287	204	0	1	0	0	1	0	0	0	0	0	335	288	204	827	0	0	0
	NEW ULM W-4 P-2	0115	11/4/2008 23:28	1448	Precinct Tabulator	232	1117	116	1	0	1234	1680	1234	730	304	179	1213	730	304	200	0	0	0	0	0	0	0	0	0	0	730	304	200	1234	0	0	0
	NORTH STAR TWP	0120	11/4/2008 23:28	154	Precinct Tabulator	14	131	6	0	0	137	168	137	85	26	24	135	84	26	26	1	0	1	0	0	0	0	0	0	0	85	26	26	137	0	0	0
	PRAIRIEVILLE TWP	0125	11/4/2008 23:28	187	Precinct Tabulator	15	163	5	0	0	168	202	168	118	18	32	168	118	18	32	0	0	0	0	0	0	0	0	0	0	118	18	32	168	0	0	0
	SIGEL TWP	0130	11/4/2008 23:28	234	Precinct Tabulator	24	192	11	0	0	203	258	203	94	60	48	202	94	60	49	0	0	0	0	0	0	0	0	0	0	94	60	49	203	0	0	0
	SLEEPY EYE W-1	0135	11/4/2008 23:28	786	Precinct Tabulator	164	633	73	0	0	706	950	706	315	254	132	701	316	254	136	0	0	0	0	0	0	0	0	1	0	316	254	136	706	0	0	0
	SLEEPY EYE W-2	0140	11/4/2008 23:28	1064	Precinct Tabulator	143	814	82	0	0	896	1207	896	466	252	164	882	466	252	178	0	0	0	0	0	0	0	0	0	0	466	252	178	896	0	0	0
	SPRINGFIELD W-1	0145	11/4/2008 23:28	556	Precinct Tabulator	87	431	44	0	0	475	643	475	205	165	101	471	205	165	105	0	0	0	0	0	0	0	0	0	0	205	165	105	475	0	0	0
	SPRINGFIELD W-2	0150	11/4/2008 23:28	579	Precinct Tabulator	98	518	19	0	0	537	677	537	234	173	125	532	234	173	130	0	0	0	0	0	0	0	0	0	0	234	173	130	537	0	0	0
	STARK TWP	0155	11/4/2008 23:28	196	Precinct Tabulator	21	159	12	0	0	171	217	171	110	25	35	170	110	25	36	0	0	0	0	0	0	0	0	0	0	110	25	36	171	0	0	0
	STATELY TWP	0160	11/4/2008 23:28	94	Precinct Tabulator	15	79	7	0	0	86	109	86	41	26	18	85	41	26	19	0	0	0	0	0	0	0	0	0	0	41	26	19	86	0	0	0
	TOTAL	32		15549		2218	12624	1051	3	2	13680	17767	13680	6327	4432	2790	13549	6323	4433	2915	6	3	5	1	1	1	0	1	2	2	6329	4435	2916	13680	0	0	0
CARLTON	ATKINSON TWP	0005	11/4/2008 22:18	243	Precinct Tabulator	25	213	18	0	0	232	268	231	86	99	47	232	86	99	47	0	0	0	0	0	0	0	0	0	0	86	99	47	232	0	0	0
	AUTOMBA TWP	0010	11/4/2008 23:28	91	Precinct Tabulator	9	77	3	0	0	80	100	80	20	35	22	77	20	35	25	0	0	0	0	0	0	0	0	0	0	20	35	25	80	0	0	0
	BARNUM	0015	11/4/2008 22:18	323	Precinct Tabulator	69	267	22	0	0	289	392	289	83	138	65	286	83	137	68	0	1	0	0	0	1	0	0	0	0	83	138	68	289	0	0	0
	BARNUM TWP	0020	11/5/2008 2:28	688	Precinct Tabulator	88	612	34	0	0	646	776	646	218	303	119	640	218	303	125	1	0	0	0	1	0	0	0	0	1	218	304	125	647	0	1	0
	BESEMAN TWP	0025	11/5/2008 2:28	64	Precinct Tabulator	0	50	0	0	0	50	64	50	17	23	10	50	17	23	10	0	0	0	0	0	0	0	0	0	0	17	23	10	50	0	0	0
	BLACKHOOF TWP	0030	11/4/2008 23:28	515	Precinct Tabulator	86	470	26	0	0	496	601	496	168	235	88	491	168	235	93	0	0	0	0	0	0	0	0	0	0	168	235	93	496	0	0	0
	CARLTON	0035	11/4/2008 21:50	465	Precinct Tabulator	83	338	87	0	0	425	548	425	129	231	60	420	129	231	65	0	0	0	0	0	0	0	0	0	0	129	231	65	425	0	0	0
	CLOQUET W-1	0040	11/4/2008 23:28	1583	Precinct Tabulator	317	1375	128	0	0	1503	1900	1503	542	780	164	1486	542	776	179	1	5	0	0	3	1	1	1	0	0	542	780	181	1503	0	0	0
	CLOQUET W-2	0045	11/4/2008 22:18	1237	Precinct Tabulator	287	1057	57	0	0	1114	1524	1114	290	649	160	1099	290	649	175	0	0	0	0	0	0	0	0	0	0	290	649	175	1114	0	0	0
	CLOQUET W-3	0050	11/4/2008 23:28	1161	Precinct Tabulator	339	1029	61	0	0	1090	1500	1090	295	609	174	1078	295	607	183	0	5	0	0	1	2	0	2	0	1	295	610	185	1090	0	0	0
	CLOQUET W-4	0055	11/4/2008 23:28	1321	Precinct Tabulator	285	1118	82	0	0	1200	1606	1200	395	660	136	1191	395	659	145	0	1	0	0	1	0	0	0	0	0	395	660	145	1200	0	0	0
	CLOQUET W-5 P-1	0060	11/5/2008 2:28	1205	Precinct Tabulator	176	1018	107	0	0	1124	1381	1125	439	525	152	1116	437	523	160	2	2	1	1	2	0	0	0	0	0	439	525	160	1124	0	0	0
	CLOQUET W-5 P-2	0065	11/4/2008 21:50	394	Precinct Tabulator	81	296	8	0	0	304	475	304	38	226	32	296	38	226	40	0	0	0	0	0	0	0	0	0	0	38	226	40	304	0	0	0
	CLEAR CREEK UNORG	0068	11/5/2008 2:28	72	Precinct Tabulator	8	63	8	0	0	71	80	71	22	36	13	71	22	36	13	0	0	0	0	0	0	0	0	0	0	22	36	13	71	0	0	0
	CORONA UNORG	0070	11/5/2008 2:28	81	Precinct Tabulator	12	66	12	0	0	78	93	78	22	35	21	78	22	35	21	0	0	0	0	0	0	0	0	0	0	22	35	21	78	0	0	0
	CROMWELL	0075	11/5/2008 2:28	111	Precinct Tabulator	22	77	22	0	0	99	133	99	34	48	17	99	34	48	17	0	0	0	0	0	0	0	0	0	0	34	48	17	99	0	0	0
	EAGLE TWP	0080	11/4/2008 23:28	356	Precinct Tabulator	36	315	26	0	0	341	392	341	114	167	55	336	113	167	60	1	0	1	0	0	0	0	0	0	0	114	167	60	341	0	0	0
	HOLYOKE TWP	0085	11/5/2008 2:48	129	Precinct Tabulator	10	114	11	0	0	125	139	125	41	61	22	124	41	60	23	0	1	0	0	1	0	0	0	0	0	41	61	23	125	0	0	0
	KALEVALA TWP	0090	11/5/2008 2:28	206	Precinct Tabulator	22	160	30	0	0	190	228	190	66	92	30	188	66	92	32	0	0	0	0	0	0	0	0	0	0	66	92	32	190	0	0	0
	KETTLE RIVER	0095	11/5/2008 2:48	84	Precinct Tabulator	9	72	10	0	0	82	93	82	24	40	18	82	24	40	18	0	0	0	0	0	0	0	0	0	0	24	40	18	82	0	0	0
	LAKEVIEW TWP	0100	11/4/2008 21:50	107	Precinct Tabulator	19	97	8	0	0	105	126	105	26	58	21	105	26	57	21	0	1	0	0	1	0	0	0	0	0	26	58	21	105	0	0	0
	MAHTOWA TWP	0105	11/4/2008 23:28	381	Precinct Tabulator	47	334	28	0	0	362	428	362	115	197	44	356	114	197	50	1	0	0	1	0	0	0	0	0	0	115	197	50	362	0	0	0
	MOOSE LAKE	0110	11/4/2008 22:18	906	Precinct Tabulator	160	623	105	0	0	728	1066	728	225	395	93	713	224	395	108	1	0	1	0	0	0	0	0	0	0	225	395	108	728	0	0	0
	MOOSE LAKE TWP	0115	11/4/2008 23:28	650	Precinct Tabulator	75	554	34	0	0	589	725	588	235	269	80	584	232	267	85	3	2	3	0	2	0	0	0	0	0	235	269	85	589	0	0	0
	PROGRESS UNORG	0118	11/5/2008 2:28	12	Precinct Tabulator	0	9	2	0	0	11	12	11	1	9	1	11	1	7	1	0	2	0	0	2	0	0	0	0	0	1	9	1	11	0	0	0
	PERCH LAKE TWP	0120	11/5/2008 2:28	614	Precinct Tabulator	105	521	54	0	0	577	719	575	121	374	70	565	119	372	83	1	2	0	1	2	0	0	0	-1	0	120	374	83	577	0	0	0
	RED CLOVER UNORG	0125	11/4/2008 23:28	132	Precinct Tabulator	14	108	17	0	0	125	146	125	36	63	26	125	36	62	26	0	1	0	0	1	0	0	0	0	0	36	63	26	125	0	0	0
	SAWYER UNORG	0130	11/5/2008 2:28	236	Precinct Tabulator	19	152	25	0	0	177	255	177	46	104	24	174	46	104	27	0	0	0	0	0	0	0	0	0	0	46	104	27	177	0	0	0
	SCANLON	0135	11/4/2008 22:18	596	Precinct Tabulator	117	534	31	0	0	565	713	565	188	292	78	558	186	291	85	2	1	2	0	0	1	0	0	0	0	188	292	85	565	0	0	0
	SILVER BROOK TWP	0140	11/4/2008 22:18	425	Precinct Tabulator	60	368	27	0	0	395	485	395	155	172	66	393	155	171	68	0	1	0	0	0	1	0	0	0	0	155	172	68	395	0	0	0
	SILVER TWP	0145	11/4/2008 23:28	294	Precinct Tabulator	35	260	8	0	0	268	329	268	87	134	43	264	86	134	47	0	1	0	1	0	0	0	0	0	0	87	134	47	268	0	0	0
	SKELTON TWP	0150	11/4/2008 23:28	262	Precinct Tabulator	30	229	14	0	0	242	292	243	64	127	49	240	64	127	51	0	0	0	0	0	0	0	0	0	0	64	127	51	242	0	0	0
	SPLIT ROCK TWP	0155	11/5/2008 2:28	76	Precinct Tabulator	5	65	5	0	0	70	81	70	19	37	14	70	18	37	14	1	0	1	0	0	0	0	0	0	0	19	37	14	70	0	0	0
	THOMSON	0160	11/5/2008 2:48	93	Precinct Tabulator	11	80	11	0	0	91	104	91	21	55	15	91	21	52	15	0	3	0	0	2	1	0	0	0	0	21	55	15	91	0	0	0
	THOMSON TWP	0165	11/4/2008 23:28	3033	Precinct Tabulator	535	2734	188	0	0	2922	3568	2922	1126	1362	406	2894	1125	1352	431	3	11	1	0	8	3	2	0	0	1	1126	1363	433	2922	0	0	0
	TWIN LAKES TWP	0170	11/4/2008 23:28	1291	Precinct Tabulator	243	1184	93	0	0	1278	1534	1277	463	613	194	1270	461	609	202	3	4	3	0	4	0	0	0	1	0	464	613	202	1279	0	1	0
	WRENSHALL	0175	11/5/2008 2:28	216	Precinct Tabulator	36	179	36	0	0	215	252	215	48	124	42	214	48	122	42	0	3	0	0	2	1	0	0	0	1	48	125	42	215	0	0	0
	WRENSHALL TWP	0180	11/4/2008 23:28	234	Precinct Tabulator	22	194	24	0	0	218	256	218	71	107	36	214	71	107	40	0	0	0	0	0	0	0	0	0	0	71	107	40	218	0	0	0
	WRIGHT	0185	11/5/2008 2:48	55	Precinct Tabulator	11	41	12	0	0	53	66	53	9	33	11	53	9	33	11	0	0	0	0	0	0	0	0	0	0	9	33	11	53	0	0	0
	TOTAL	39		19942		3508	17053	1474	0	0	18530	23450	18527	6099	9517	2718	18334	6082	9477	2906	20	47	13	4	33	11	3	3	0	4	6099	9521	2912	18532	0	2	0
CARVER	BENTON TWP	0005	11/4/2008 20:19	546		60	465	31	0	0	496	606	496	281	104	106	491	281	104	111	0	0	0	0	0	0	0	0	0	0	281	104	111	496	0	0	0
	CAMDEN TWP	0010	11/4/2008 22:36	579	Precinct Tabulator	65	490	39	1	0	530	644	530	296	109	120	525	296	109	124	1	0	0	1	0	0	0	0	1	0	297	109	124	530	0	0	0
	CARVER	0015	11/4/2008 20:41	1820	Precinct Tabulator	323	1683	97	0	0	1780	2143	1780	916	509	346	1771	916	509	355	0	0	0	0	0	0	0	0	0	0	916	509	355	1780	0	0	0
	CHANHASSEN P-1	0020	11/4/2008 20:41	1947	Precinct Tabulator	191	1601	221	0	1	1823	2138	1823	1048	542	212	1802	1048	542	233	0	0	0	0	0	0	0	0	0	0	1048	542	233	1823	0	0	0
	CHANHASSEN P-2	0025	11/4/2008 22:36	1898	Precinct Tabulator	220	1540	179	2	0	1721	2118	1721	860	587	257	1704	860	586	274	0	1	0	0	0	1	0	0	0	0	860	587	274	1721	0	0	0
	CHANHASSEN P-3	0030	11/4/2008 20:49	1508	Precinct Tabulator	291	1340	172	4	1	1517	1799	1517	914	408	186	1508	913	407	195	1	1	1	0	1	0	0	0	0	0	914	408	195	1517	0	0	0
	CHANHASSEN P-4	0035	11/4/2008 22:36	2430	Precinct Tabulator	389	1918	278	1	1	2198	2819	2198	1094	760	320	2174	1094	760	344	0	0	0	0	0	0	0	0	0	0	1094	760	344	2198	0	0	0
	CHANHASSEN P-5	0036	11/4/2008 22:36	1756	Precinct Tabulator	158	1438	190	5	0	1633	1914	1633	929	484	209	1622	929	484	219	0	1	0	0	0	0	1	0	0	0	929	484	220	1633	0	0	0
	CHANHASSEN P-6	0037	11/4/2008 22:36	2135	Precinct Tabulator	247	1767	244	4	1	2016	2382	2016	1176	531	291	1998	1176	532	308	0	0	0	0	0	0	0	0	0	1	1176	532	308	2016	0	0	0
	CHANHASSEN P-7	0038	11/4/2008 21:03	2970	Precinct Tabulator	401	2451	318	4	0	2773	3371	2773	1725	707	322	2754	1723	707	341	2	0	2	0	0	0	0	0	0	0	1725	707	341	2773	0	0	0
	CHASKA W-1 P-1	0040	11/4/2008 20:41	2911	Precinct Tabulator	521	2341	340	4	1	2686	3432	2686	1229	949	475	2653	1229	948	508	0	1	0	0	1	0	0	0	0	0	1229	949	508	2686	0	0	0
	CHASKA W-1 P-2	0043	11/4/2008 22:36	107	Precinct Tabulator	14	100	9	0	0	109	121	109	69	21	19	109	69	21	19	0	0	0	0	0	0	0	0	0	0	69	21	19	109	0	0	0
	CHASKA W-2 P-1	0045	11/4/2008 20:41	1784	Precinct Tabulator	390	1478	142	2	1	1623	2174	1623	700	619	287	1606	700	619	304	0	0	0	0	0	0	0	0	0	0	700	619	304	1623	0	0	0
	CHASKA W-2 P-2	0047	11/4/2008 21:29	2632	Precinct Tabulator	576	2387	280	0	0	2667	3208	2667	1521	768	351	2640	1522	767	378	0	0	0	0	0	0	0	0	1	-1	1522	767	378	2667	0	0	0
	CHASKA W-3	0050	11/4/2008 20:41	2482	Precinct Tabulator	485	1941	258	1	0	2200	2967	2200	991	780	406	2177	990	776	429	1	2	0	1	1	1	0	0	0	-2	991	778	429	2198	0	0	0
	CHASKA W-4	0055	11/4/2008 21:50	2920	Precinct Tabulator	446	2329	339	0	0	2668	3366	2668	1426	790	429	2645	1423	789	452	1	0	0	1	0	0	0	0	0	0	1424	789	452	2665	0	0	0
	COLOGNE	0065	11/4/2008 21:50	754	Precinct Tabulator	198	739	34	1	0	774	952	774	375	226	163	764	375	226	173	0	0	0	0	0	0	0	0	0	0	375	226	173	774	0	0	0
	DAHLGREN TWP	0070	11/4/2008 20:41	883	Precinct Tabulator	121	766	51	0	0	817	1004	817	434	188	184	806	434	188	195	0	0	0	0	0	0	0	0	0	0	434	188	195	817	0	0	0
	HAMBURG	0075	11/4/2008 22:36	291	Precinct Tabulator	58	276	4	0	0	280	349	280	147	69	62	278	147	69	64	0	0	0	0	0	0	0	0	0	0	147	69	64	280	0	0	0
	HANCOCK TWP	0080	11/4/2008 22:03	235	Precinct Tabulator	24	201	15	0	0	216	259	216	131	42	40	213	131	42	43	0	0	0	0	0	0	0	0	0	0	131	42	43	216	0	0	0
	HOLLYWOOD TWP	0085	11/4/2008 20:41	698	Precinct Tabulator	80	616	33	0	0	649	778	649	368	133	140	641	368	133	147	0	0	0	0	0	0	0	0	0	0	368	133	147	648	0	0	0
	LAKETOWN TWP	0090	11/4/2008 20:19	1476	Precinct Tabulator	281	1241	108	0	1	1350	1757	1350	857	271	202	1330	857	270	222	0	1	0	0	1	0	0	0	0	0	857	271	222	1350	0	0	0
	MAYER	0095	11/4/2008 20:41	886	Precinct Tabulator	241	879	41	0	0	920	1127	920	502	253	153	908	503	253	164	0	0	0	0	0	0	0	0	1	0	503	253	164	920	0	0	0
	NEW GERMANY	0100	11/4/2008 22:36	198	Precinct Tabulator	46	170	4	0	0	174	244	174	90	50	29	169	90	50	34	0	0	0	0	0	0	0	0	0	0	90	50	34	174	0	0	0
	NORWOOD YOUNG AMERICA	0105	11/4/2008 20:41	1867	Precinct Tabulator	382	1720	76	1	0	1797	2249	1797	895	461	424	1780	895	461	441	0	0	0	0	0	0	0	0	0	0	895	461	441	1797	0	0	0
	SAN FRANCISCO TWP	0110	11/4/2008 20:41	599	Precinct Tabulator	41	496	31	0	0	527	640	527	266	165	94	525	266	165	96	0	0	0	0	0	0	0	0	0	0	266	165	96	527	0	0	0
	VICTORIA P-1	0115	11/4/2008 22:36	1101	Precinct Tabulator	110	870	116	1	1	988	1211	988	623	239	120	982	623	239	126	0	0	0	0	0	0	0	0	0	0	623	239	126	988	0	0	0
	VICTORIA P-2	0117	11/4/2008 22:36	3250	Precinct Tabulator	475	2821	290	0	0	3111	3725	3111	1869	726	494	3089	1859	726	514	11	1	9	0	0	1	0	2	-1	1	1868	727	516	3111	0	0	0
	WACONIA W-1	0120	11/4/2008 21:29	2997	Precinct Tabulator	508	2563	304	1	0	2868	3505	2868	1599	746	492	2837	1598	745	521	3	1	2	0	0	1	1	0	1	0	1600	746	522	2868	0	0	0
	WACONIA W-2	0125	11/4/2008 22:36	2845	Precinct Tabulator	515	2512	197	0	0	2709	3360	2709	1370	786	518	2674	1369	785	552	1	1	0	1	0	0	0	1	0	-1	1370	785	553	2708	0	0	0
	WACONIA TWP	0130	11/4/2008 22:36	812	Precinct Tabulator	75	698	49	0	0	747	887	747	422	167	154	743	422	168	157	0	0	0	0	0	0	0	0	0	1	422	168	157	747	0	0	0
	WATERTOWN	0135	11/4/2008 22:36	2359	Precinct Tabulator	454	2091	90	0	0	2181	2813	2181	1133	616	412	2161	1133	616	432	0	0	0	0	0	0	0	0	0	0	1133	616	432	2181	0	0	0
	WATERTOWN TWP	0140	11/4/2008 20:49	882	Precinct Tabulator	65	743	56	1	0	800	947	800	421	220	152	793	420	221	159	0	0	0	0	0	0	0	0	-1	1	420	221	159	800	0	0	0
	YOUNG AMERICA TWP	0150	11/4/2008 22:36	501	Precinct Tabulator	44	428	30	0	0	458	545	458	291	77	87	455	291	77	90	0	0	0	0	0	0	0	0	0	0	291	77	90	458	0	0	0
	TOTAL	34		53059		8495	45099	4666	33	8	49806	61554	49806	26968	14103	8256	49327	26950	14094	8724	21	10	14	4	4	4	2	3	2	0	26968	14102	8729	49799	0	0	0
CASS	ANSEL TWP	0005	11/5/2008 1:28	56	Precinct Tabulator	5	46	3	0	0	49	61	49	26	11	11	48	26	11	12	0	0	0	0	0	0	0	0	0	0	26	11	12	49	0	0	0
	BACKUS	0010	11/5/2008 2:48	157	Precinct Tabulator	7	111	8	0	0	119	164	119	49	44	25	118	49	44	26	0	0	0	0	0	0	0	0	0	0	49	44	26	119	0	0	0
	BARCLAY TWP	0015	11/5/2008 5:45	325	Precinct Tabulator	17	240	21	0	0	261	342	261	145	64	52	261	145	64	52	0	0	0	0	0	0	0	0	0	0	145	64	52	261	0	0	0
	BECKER TWP	0020	11/5/2008 0:48	269	Precinct Tabulator	48	225	16	0	0	241	317	241	107	75	57	239	107	75	59	0	0	0	0	0	0	0	0	0	0	107	75	59	241	0	0	0
	BENA	0025	11/5/2008 4:33	43	Precinct Tabulator	6	25	6	0	0	31	49	31	1	24	6	31	1	24	6	0	0	0	0	0	0	0	0	0	0	1	24	6	31	0	0	0
	BEULAH TWP	0030	11/5/2008 3:28	55	Precinct Tabulator	0	38	0	0	0	38	55	38	16	15	7	38	16	15	7	0	0	0	0	0	0	0	0	0	0	16	15	7	38	0	0	0
	BIRCH LAKE TWP	0035	11/4/2008 21:50	485	Precinct Tabulator	23	328	78	0	0	406	508	406	184	141	75	400	184	141	81	0	0	0	0	0	0	0	0	0	0	184	141	81	406	0	0	0
	BLIND LAKE TWP	0040	11/5/2008 3:43	56	Precinct Tabulator	3	35	3	0	0	38	59	38	17	14	7	38	17	14	7	0	0	0	0	0	0	0	0	0	0	17	14	7	38	0	0	0
	BOY LAKE TWP	0045	11/4/2008 22:52	139	Precinct Tabulator	28	122	21	0	0	143	167	143	50	72	21	143	50	72	21	0	0	0	0	0	0	0	0	0	0	50	72	21	143	0	0	0
	BOY RIVER CITY	0050	11/5/2008 2:18	24	Precinct Tabulator	1	7	1	0	0	8	25	8	2	4	2	8	2	4	2	0	0	0	0	0	0	0	0	0	0	2	4	2	8	0	0	0
	BOY RIVER TWP	0055	11/5/2008 1:53	60	Precinct Tabulator	1	46	1	0	0	47	61	47	19	17	11	47	19	17	11	0	0	0	0	0	0	0	0	0	0	19	17	11	47	0	0	0
	BULL MOOSE TWP	0060	11/5/2008 2:23	62	Precinct Tabulator	0	48	6	0	0	54	62	54	30	15	8	53	30	15	9	0	0	0	0	0	0	0	0	0	0	30	15	9	54	0	0	0
	BUNGO TWP	0065	11/5/2008 1:13	103	Precinct Tabulator	10	78	8	0	0	86	113	86	44	25	16	85	44	25	17	0	0	0	0	0	0	0	0	0	0	44	25	17	86	0	0	0
	BYRON TWP	0070	11/5/2008 4:43	78	Precinct Tabulator	6	60	7	0	2	69	84	69	20	20	25	65	20	20	29	0	0	0	0	0	0	0	0	0	0	20	20	29	69	0	0	0
	CASS LAKE	0075	11/4/2008 22:03	377	Precinct Tabulator	90	288	8	0	0	296	467	296	69	193	29	291	69	193	34	0	0	0	0	0	0	0	0	0	0	69	193	34	296	0	0	0
	CHICKAMAW BEACH	0080	11/4/2008 23:58	89	Precinct Tabulator	4	72	6	0	0	78	93	78	34	23	19	76	34	23	21	0	0	0	0	0	0	0	0	0	0	34	23	21	78	0	0	0
	CROOKED LAKE TWP	0085	11/5/2008 1:43	418	Precinct Tabulator	50	353	51	0	0	404	468	404	178	140	84	402	178	141	85	0	0	0	0	0	0	0	0	0	1	178	141	85	404	0	0	0
	DEERFIELD TWP	0090	11/4/2008 21:29	90	Precinct Tabulator	9	71	11	0	0	82	99	82	35	31	16	82	35	31	16	0	0	0	0	0	0	0	0	0	0	35	31	16	82	0	0	0
	EAST GULL LAKE	0095	11/5/2008 0:48	763	Precinct Tabulator	85	538	146	0	1	685	848	685	425	171	79	675	424	171	88	2	0	1	0	0	0	0	1	0	0	425	171	89	685	0	0	0
	FAIRVIEW TWP	0100	11/5/2008 0:48	527	Precinct Tabulator	79	410	77	0	0	487	606	487	293	120	73	486	293	120	74	0	0	0	0	0	0	0	0	0	0	293	120	74	487	0	0	0
	FEDERAL DAM	0105	11/5/2008 1:53	74	Precinct Tabulator	7	43	9	0	0	52	81	52	27	16	9	52	27	16	9	0	0	0	0	0	0	0	0	0	0	27	16	9	52	0	0	0
	GOULD TWP	0110	11/5/2008 3:13	128	Precinct Tabulator	15	80	17	0	0	97	143	97	26	54	17	97	26	54	17	0	0	0	0	0	0	0	0	0	0	26	54	17	97	0	0	0
	HACKENSACK	0115	11/4/2008 21:39	215	Precinct Tabulator	41	192	15	0	0	207	256	207	81	87	33	201	81	87	39	0	0	0	0	0	0	0	0	0	0	81	87	39	207	0	0	0
	HARDWOOD SOUTH	0118	11/5/2008 4:33	23	Precinct Tabulator	1	22	1	0	0	23	24	23	15	7	1	23	15	7	1	0	0	0	0	0	0	0	0	0	0	15	7	1	23	0	0	0
	HIRAM TWP	0120	11/4/2008 21:39	308	Precinct Tabulator	11	200	70	0	0	270	319	270	130	93	46	269	130	93	47	0	0	0	0	0	0	0	0	0	0	130	93	47	270	0	0	0
	HOME BROOK TWP	0125	11/5/2008 0:48	151	Precinct Tabulator	20	134	8	0	0	142	171	142	76	43	22	141	76	44	22	0	0	0	0	0	0	0	0	0	1	76	44	22	142	0	0	0
	INGUADONA	0130	11/5/2008 6:31	144	Precinct Tabulator	7	119	9	0	0	128	151	128	50	45	33	128	50	45	33	0	0	0	0	0	0	0	0	0	0	50	45	33	128	0	0	0
	KEGO TWP	0135	11/5/2008 2:13	382	Precinct Tabulator	45	300	46	0	0	346	427	346	148	141	56	345	148	141	56	1	0	0	0	0	0	1	0	0	0	148	141	57	346	0	0	0
	LAKE SHORE	0140	11/5/2008 0:48	836	Precinct Tabulator	92	585	179	0	0	764	928	764	479	187	95	761	479	187	98	0	0	0	0	0	0	0	0	0	0	479	187	98	764	0	0	0
	LEECH LAKE TWP	0145	11/4/2008 21:50	335	Precinct Tabulator	21	234	35	0	0	269	356	269	147	84	33	264	147	84	38	0	0	0	0	0	0	0	0	0	0	147	84	38	269	0	0	0
	LIMA TWP	0150	11/5/2008 3:43	60	Precinct Tabulator	2	45	2	0	0	47	62	47	20	21	6	47	20	21	6	0	0	0	0	0	0	0	0	0	0	20	21	6	47	0	0	0
	LONGVILLE	0155	11/5/2008 2:03	148	Precinct Tabulator	5	100	10	0	0	110	153	110	65	28	13	106	65	28	17	0	0	0	0	0	0	0	0	0	0	65	28	17	110	0	0	0
	LOON LAKE TWP	0160	11/5/2008 1:08	307	Precinct Tabulator	53	287	18	1	0	306	360	306	136	105	63	304	135	105	65	1	0	1	0	0	0	0	0	0	0	136	105	65	306	0	0	0
	MCKINLEY TWP	0165	11/5/2008 0:33	71	Precinct Tabulator	9	58	3	0	0	61	80	61	31	22	7	60	31	22	8	0	0	0	0	0	0	0	0	0	0	31	22	8	61	0	0	0
	MAPLE TWP	0170	11/5/2008 1:23	230	Precinct Tabulator	29	204	6	0	0	210	259	210	106	69	32	207	105	69	35	1	0	1	0	0	0	0	0	0	0	106	69	35	210	0	0	0
	MAY TWP	0175	11/5/2008 0:48	481	Precinct Tabulator	89	426	36	0	0	462	570	462	256	132	73	461	255	132	74	0	0	0	0	0	0	0	0	-1	0	255	132	74	461	0	0	0
	MEADOWBROOK TWP	0180	11/5/2008 4:13	129	Precinct Tabulator	0	89	1	0	0	90	129	90	48	25	16	89	48	25	17	0	0	0	0	0	0	0	0	0	0	48	25	17	90	0	0	0
	OTTERTAIL PENINSULA TWP	0184	11/5/2008 0:28	52	Precinct Tabulator	3	35	5	0	0	40	55	40	18	16	5	39	18	16	6	0	0	0	0	0	0	0	0	0	0	18	16	6	40	0	0	0
	MOOSE LAKE TWP	0185	11/5/2008 2:43	90	Precinct Tabulator	3	63	3	0	0	66	93	66	26	23	14	63	26	23	17	0	0	0	0	0	0	0	0	0	0	26	23	17	66	0	0	0
	MOTLEY	0187	11/5/2008 3:08	5	Precinct Tabulator	0	4	0	0	0	4	5	4	0	2	2	4	0	1	2	0	1	0	0	0	1	0	0	0	0	0	2	2	4	0	0	0
	PIKE BAY TWP	0190	11/4/2008 23:33	764	Precinct Tabulator	143	593	23	0	0	616	907	616	151	415	42	608	151	415	40	0	1	0	0	0	0	0	1	0	0	151	415	50	616	0	0	0
	PILLAGER	0195	11/5/2008 0:48	231	Precinct Tabulator	67	212	10	0	0	222	298	222	100	82	36	218	100	82	40	0	0	0	0	0	0	0	0	0	0	100	82	40	222	0	0	0
	PINE LAKE TWP	0200	11/5/2008 0:03	153	Precinct Tabulator	11	111	21	0	0	132	164	132	53	54	22	129	53	54	25	0	0	0	0	0	0	0	0	0	0	53	54	25	132	0	0	0
	PINE RIVER	0205	11/5/2008 1:08	475	Precinct Tabulator	88	338	49	0	0	387	563	387	178	132	65	375	178	132	77	0	0	0	0	0	0	0	0	0	0	178	132	77	387	0	0	0
	PINE RIVER TWP	0210	11/5/2008 1:28	636	Precinct Tabulator	122	562	46	0	2	610	758	610	311	176	114	601	311	177	122	0	0	0	0	0	0	0	0	0	1	311	177	122	610	0	0	0
	PONTO LAKE TWP	0215	11/5/2008 2:13	389	Precinct Tabulator	46	322	54	0	0	376	435	376	178	127	69	374	178	127	71	0	0	0	0	0	0	0	0	0	0	178	127	71	376	0	0	0
	POPLAR TWP	0220	11/5/2008 1:43	58	Precinct Tabulator	2	38	2	0	0	40	60	40	20	7	13	40	20	7	13	0	0	0	0	0	0	0	0	0	0	20	7	13	40	0	0	0
	POWERS TWP	0225	11/5/2008 1:08	537	Precinct Tabulator	42	419	58	0	0	477	579	477	197	183	93	473	197	183	97	0	0	0	0	0	0	0	0	0	0	197	183	97	477	0	0	0
	REMER	0230	11/5/2008 4:08	212	Precinct Tabulator	18	141	19	0	0	160	230	160	48	74	34	156	48	74	38	0	0	0	0	0	0	0	0	0	0	48	74	38	160	0	0	0
	REMER TWP	0235	11/5/2008 4:03	115	Precinct Tabulator	10	78	17	0	0	95	125	95	44	31	17	92	44	31	20	0	0	0	0	0	0	0	0	0	0	44	31	20	95	0	0	0
	ROGERS POINT	0237	11/4/2008 23:28	2	Precinct Tabulator	0	2	0	0	0	2	2	2	0	2	0	2	0	2	0	0	0	0	0	0	0	0	0	0	0	0	2	0	2	0	0	0
	ROGERS TWP	0240	11/4/2008 23:48	53	Precinct Tabulator	4	40	4	0	0	44	57	44	24	15	5	44	24	15	5	0	0	0	0	0	0	0	0	0	0	24	15	5	44	0	0	0
	SALEM TWP	0245	11/4/2008 22:52	60	Precinct Tabulator	7	48	2	0	0	50	67	50	29	14	6	49	29	14	7	0	0	0	0	0	0	0	0	0	0	29	14	7	50	0	0	0
	SHINGOBEE TWP P-1	0250	11/4/2008 23:28	1080	Precinct Tabulator	99	788	171	0	0	959	1179	959	505	297	150	952	505	297	157	0	0	0	0	0	0	0	0	0	0	505	297	157	959	0	0	0
	SHINGOBEE TWP P-2	0252	11/4/2008 21:50	127	Precinct Tabulator	12	70	6	0	0	76	139	76	8	62	4	74	8	62	6	0	0	0	0	0	0	0	0	0	0	8	62	6	76	0	0	0
	SLATER TWP	0255	11/4/2008 23:48	146	Precinct Tabulator	1	108	6	0	0	114	147	114	54	34	24	112	54	34	26	0	0	0	0	0	0	0	0	0	0	54	34	26	114	0	0	0
	SMOKY HOLLOW TWP	0260	11/5/2008 2:03	45	Precinct Tabulator	4	36	8	0	0	44	49	44	25	12	7	44	25	12	7	0	0	0	0	0	0	0	0	0	0	25	12	7	44	0	0	0
	SUCKER LAKES	0262	11/4/2008 23:43	11	Precinct Tabulator	1	8	0	0	0	8	12	8	3	1	4	8	3	1	4	0	0	0	0	0	0	0	0	0	0	3	1	4	8	0	0	0
	SYLVAN TWP	0265	11/5/2008 0:48	1414	Precinct Tabulator	302	1273	100	0	0	1373	1716	1373	626	504	239	1369	626	504	243	0	0	0	0	0	0	0	0	0	0	626	504	243	1373	0	0	0
	THUNDER LAKE TWP	0270	11/4/2008 22:36	222	Precinct Tabulator	14	157	43	0	0	200	236	200	98	64	37	199	98	64	38	0	0	0	0	0	0	0	0	0	0	98	64	38	200	0	0	0
	TORREY TWP	0275	11/5/2008 2:18	97	Precinct Tabulator	5	80	8	0	0	88	102	88	42	29	14	85	42	29	17	0	0	0	0	0	0	0	0	0	0	42	29	17	88	0	0	0
	TRELIPE TWP	0280	11/4/2008 22:36	129	Precinct Tabulator	15	112	12	0	0	124	144	124	62	40	21	123	62	40	22	0	0	0	0	0	0	0	0	0	0	62	40	22	124	0	0	0
	TURTLE LAKE TWP	0285	11/4/2008 22:52	527	Precinct Tabulator	60	382	52	0	0	434	587	434	196	174	56	426	196	174	64	0	0	0	0	0	0	0	0	0	0	196	174	64	434	0	0	0
	WABEDO TWP	0290	11/4/2008 23:28	320	Precinct Tabulator	23	235	74	0	0	309	343	309	153	110	42	305	153	111	45	0	0	0	0	0	0	0	0	0	1	153	111	45	309	0	0	0
	WAHNENA	0295	11/4/2008 23:28	88	Precinct Tabulator	6	69	8	0	0	77	94	77	37	26	12	75	37	26	14	0	0	0	0	0	0	0	0	0	0	37	26	14	77	0	0	0
	WALDEN TWP	0300	11/5/2008 1:13	257	Precinct Tabulator	14	199	16	0	0	215	271	215	115	60	37	212	115	60	40	0	0	0	0	0	0	0	0	0	0	115	60	40	215	0	0	0
	WALKER	0305	11/4/2008 22:36	690	Precinct Tabulator	89	516	83	0	3	602	779	602	252	267	70	589	253	267	82	0	0	0	0	0	0	0	0	1	0	253	267	82	602	0	0	0
	WILKINSON TWP	0310	11/4/2008 22:18	222	Precinct Tabulator	45	190	24	0	0	212	267	212	77	109	24	210	77	109	26	0	0	0	0	0	0	0	0	0	0	77	109	26	212	0	0	0
	WILLOW RIVER	0312	11/4/2008 23:43	33	Precinct Tabulator	4	20	7	0	0	27	37	27	12	11	4	27	12	11	4	0	0	0	0	0	0	0	0	0	0	12	11	4	27	0	0	0
	WILSON TWP	0315	11/5/2008 2:23	373	Precinct Tabulator	70	332	12	0	0	344	443	344	165	120	57	342	165	120	58	0	1	0	0	0	0	0	1	0	0	165	120	59	344	0	0	0
	WINNIE PORTAGE LAKES	0317	11/5/2008 2:48	151	Precinct Tabulator	18	81	18	0	0	99	169	99	51	36	12	99	51	36	12	0	0	0	0	0	0	0	0	0	0	51	36	12	99	0	0	0
	WOODROW TWP	0320	11/5/2008 0:03	620	Precinct Tabulator	40	430	126	0	0	556	660	556	242	197	115	554	242	197	117	0	0	0	0	0	0	0	0	0	0	242	197	117	556	0	0	0
	TOTAL	72		18582		2307	14351	2028	1	8	16388	20889	16388	7685	5884	2644	16213	7682	5887	2810	5	3	3	0	0	1	1	3	0	4	7685	5888	2814	16387	0	0	0
CHIPPEWA	BIG BEND TWP	0005	11/4/2008 21:29	177	Precinct Tabulator	18	141	13	0	0	154	195	154	25	87	40	152	25	87	41	1	0	0	0	0	0	1	0	0	0	25	87	42	154	0	0	0
	CLARA CITY	0010	11/4/2008 23:38	773	Precinct Tabulator	124	633	69	0	0	702	897	702	304	232	147	683	304	232	164	1	1	0	0	0	0	0	2	0	0	304	232	166	702	0	0	0
	CRATE TWP	0015	11/4/2008 23:38	115	Precinct Tabulator	17	99	10	0	0	99	132	99	38	43	16	97	37	44	18	1	0	1	0	0	0	0	0	0	1	38	44	18	100	0	1	0
	GRACE TWP	0020	11/4/2008 22:03	70	Precinct Tabulator	4	56	3	0	0	59	74	59	22	25	12	59	22	25	12	0	0	0	0	0	0	0	0	0	0	22	25	12	59	0	0	0
	GRANITE FALLS W-2	0025	11/5/2008 0:18	520	Precinct Tabulator	109	413	48	0	0	461	629	461	160	204	93	457	160	204	97	0	0	0	0	0	0	0	0	0	0	160	204	97	461	0	0	0
	GRANITE FALLS TWP	0030	11/5/2008 0:18	150	Precinct Tabulator	22	125	6	0	0	131	172	131	52	48	31	131	52	48	31	0	0	0	0	0	0	0	0	0	0	52	48	31	131	0	0	0
	HAVELOCK TWP	0035	11/4/2008 22:03	117	Precinct Tabulator	14	106	10	0	0	116	131	116	35	51	29	115	35	51	30	0	0	0	0	0	0	0	0	0	0	35	51	30	116	0	0	0
	KRAGERO TWP	0040	11/4/2008 22:03	100	Precinct Tabulator	7	81	11	0	0	92	107	92	20	59	12	91	20	59	13	0	0	0	0	0	0	0	0	0	0	20	59	13	92	0	0	0
	LEENTHROP TWP	0045	11/4/2008 22:03	167	Precinct Tabulator	12	134	13	0	0	147	179	147	47	59	41	147	47	59	41	0	0	0	0	0	0	0	0	0	0	47	59	41	147	0	0	0
	LONE TREE TWP	0050	11/4/2008 23:38	147	Precinct Tabulator	14	105	2	0	0	107	161	107	59	26	21	106	59	26	22	0	0	0	0	0	0	0	0	0	0	59	26	22	107	0	0	0
	LOURISTON TWP	0055	11/4/2008 21:29	93	Precinct Tabulator	8	72	6	0	0	78	101	78	41	25	11	77	41	25	12	0	0	0	0	0	0	0	0	0	0	41	25	12	78	0	0	0
	MANDT TWP	0060	11/4/2008 21:03	100	Precinct Tabulator	11	78	9	0	0	87	111	87	12	56	19	87	12	56	19	0	0	0	0	0	0	0	0	0	0	12	56	19	87	0	0	0
	MAYNARD	0065	11/4/2008 22:03	227	Precinct Tabulator	23	185	6	0	0	191	250	191	57	79	51	187	57	79	55	0	0	0	0	0	0	0	0	0	0	57	79	55	191	0	0	0
	MILAN	0070	11/4/2008 22:03	184	Precinct Tabulator	30	146	12	1	0	159	214	159	34	79	43	156	34	79	46	0	0	0	0	0	0	0	0	0	0	34	79	46	159	0	0	0
	MONTEVIDEO P-1	0075	11/5/2008 1:18	1412	Precinct Tabulator	228	1069	141	3	0	1213	1640	1213	432	519	251	1202	433	519	262	0	0	0	0	0	0	0	0	0	0	433	519	262	1214	0	1	0
	MONTEVIDEO P-2	0090	11/5/2008 1:03	1548	Precinct Tabulator	238	1240	96	0	0	1336	1786	1336	504	554	261	1319	504	553	277	0	1	0	0	0	1	0	0	0	0	504	554	277	1335	0	0	0
	RHEIDERLAND TWP	0105	11/4/2008 22:03	174	Precinct Tabulator	23	162	7	0	0	169	197	169	122	30	16	168	122	30	17	0	0	0	0	0	0	0	0	0	0	122	30	17	169	0	0	0
	ROSEWOOD TWP	0110	11/4/2008 22:03	211	Precinct Tabulator	18	177	6	0	0	183	229	183	88	47	48	183	88	47	48	0	0	0	0	0	0	0	0	0	0	88	47	48	183	0	0	0
	SPARTA TWP	0115	11/4/2008 22:03	517	Precinct Tabulator	54	403	35	1	0	439	571	439	151	180	104	435	151	180	108	0	0	0	0	0	0	0	0	0	0	151	180	108	439	0	0	0
	STONEHAM TWP	0120	11/4/2008 22:03	156	Precinct Tabulator	12	126	8	0	0	134	168	134	61	41	32	134	61	41	32	0	0	0	0	0	0	0	0	0	0	61	41	32	134	0	0	0
	TUNSBERG TWP	0125	11/4/2008 21:29	129	Precinct Tabulator	10	104	5	0	0	109	139	109	38	44	26	108	38	44	28	0	0	0	0	0	0	0	0	0	0	38	44	28	110	0	1	0
	WATSON	0130	11/4/2008 21:29	108	Precinct Tabulator	23	98	8	0	0	106	131	106	35	48	22	105	35	48	22	0	0	0	0	0	0	0	0	0	0	35	48	22	105	0	0	0
	WOODS TWP	0135	11/4/2008 23:38	140	Precinct Tabulator	17	112	8	0	1	121	151	121	81	22	17	120	81	22	18	0	0	0	0	0	0	0	0	0	0	81	22	18	121	0	0	0
	TOTAL	23		7335		1036	5855	532	5	1	6393	8371	6393	2418	2558	1343	6319	2418	2558	1413	3	2	1	0	0	1	1	2	0	1	2419	2559	1416	6394	0	3	0
CHISAGO	AMADOR TWP	0005	11/4/2008 22:18	549	Precinct Tabulator	94	516	20	0	0	536	643	536	261	169	104	534	261	169	106	0	0	0	0	0	0	0	0	0	0	261	169	106	536	0	0	0
	CENTER CITY	0015	11/4/2008 21:16	398	Precinct Tabulator	64	337	38	0	0	375	462	375	159	143	70	372	159	143	71	2	0	1	1	0	0	0	0	2	0	161	143	71	375	0	0	0
	CHISAGO CITY P-A	0020	11/4/2008 23:33	1897	Precinct Tabulator	357	1492	254	0	0	1746	2254	1746	826	577	317	1720	825	575	343	0	0	0	0	0	0	0	0	-1	-2	825	575	343	1743	0	0	0
	CHISAGO CITY P-B	0021	11/4/2008 23:33	1083	Precinct Tabulator	169	905	108	0	0	1013	1252	1013	504	343	160	1007	504	342	166	0	0	0	0	0	0	0	0	0	-1	504	342	166	1012	0	0	0
	CHISAGO LAKE TWP (N)	0025	11/4/2008 22:52	1440	Precinct Tabulator	263	1283	134	0	0	1417	1703	1417	689	461	254	1404	689	460	264	0	2	0	1	1	0	0	0	1	0	690	461	264	1415	0	0	0
	CHISAGO LAKE TWP (S)	0030	11/4/2008 22:52	1480	Precinct Tabulator	211	1289	137	0	0	1426	1691	1426	698	467	252	1417	698	467	261	0	0	0	0	0	0	0	0	0	0	698	467	261	1426	0	0	0
	FISH LAKE TWP	0035	11/4/2008 22:03	1221	Precinct Tabulator	174	1159	1	0	0	1160	1395	1160	533	385	238	1156	532	385	242	1	0	1	0	0	0	0	0	0	0	533	385	242	1160	0	0	0
	FRANCONIA TWP	0040	11/4/2008 23:09	1044	Precinct Tabulator	172	923	94	0	0	1017	1216	1017	454	373	181	1008	454	372	190	0	0	0	0	0	0	0	0	0	-1	454	372	190	1016	0	0	0
	HARRIS P-A	0045	11/4/2008 22:18	611	Precinct Tabulator	119	562	31	0	0	593	730	593	252	237	98	587	252	239	104	0	0	0	0	0	0	0	0	0	2	252	239	104	595	0	2	0
	HARRIS P-B	0047	11/4/2008 22:18	129	Precinct Tabulator	8	99	0	0	0	99	137	99	35	32	31	98	35	30	32	0	0	0	0	0	0	0	0	0	-2	35	30	32	97	0	0	0
	LENT TWP	0050	11/4/2008 22:18	1899	Precinct Tabulator	334	1688	104	0	0	1792	2233	1792	921	486	366	1773	921	486	384	0	0	0	0	0	0	0	0	0	0	921	486	384	1791	0	0	0
	LINDSTROM	0055	11/4/2008 23:28	2753	Precinct Tabulator	505	2310	277	0	0	2587	3258	2587	1242	906	423	2571	1242	906	439	0	0	0	0	0	0	0	0	0	0	1242	906	439	2587	0	0	0
	NESSEL TWP	0060	11/4/2008 23:09	1229	Precinct Tabulator	204	1122	85	0	0	1207	1433	1207	565	396	241	1202	565	395	246	0	1	0	0	0	1	0	0	0	0	565	396	246	1207	0	0	0
	NORTH BRANCH P-N	0065	11/4/2008 23:09	2142	Precinct Tabulator	518	1936	75	1	0	2012	2660	2012	926	674	398	1998	926	674	411	0	1	0	0	1	0	0	0	0	1	926	675	411	2012	0	0	0
	NORTH BRANCH P-S	0066	11/5/2008 0:23	3263	Precinct Tabulator	762	2842	219	0	0	3061	4025	3061	1399	1057	564	3020	1399	1057	604	0	1	0	0	0	1	0	0	0	1	1399	1058	604	3061	0	0	0
	RUSH CITY	0070	11/4/2008 22:18	993	Precinct Tabulator	281	895	49	0	0	944	1274	944	334	393	210	937	334	393	217	0	0	0	0	0	0	0	0	0	0	334	393	217	944	0	0	0
	RUSHSEBA TWP	0075	11/4/2008 22:36	496	Precinct Tabulator	81	441	14	0	0	457	577	455	199	126	126	451	199	126	132	0	0	0	0	0	0	0	0	0	0	199	126	132	457	0	0	0
	SHAFER	0080	11/4/2008 21:50	467	Precinct Tabulator	183	479	21	0	0	490	650	500	204	194	88	486	204	194	91	1	0	0	1	0	0	0	0	1	0	205	194	91	490	0	0	0
	SHAFER TWP	0085	11/4/2008 22:18	668	Precinct Tabulator	130	609	38	0	0	647	798	647	291	220	134	645	291	220	134	1	0	0	0	0	0	1	0	0	0	291	220	135	646	0	0	0
	STACY	0090	11/4/2008 22:36	719	Precinct Tabulator	212	664	23	0	0	687	931	687	284	250	144	678	284	250	153	0	0	0	0	0	0	0	0	0	0	284	250	153	687	0	0	0
	SUNRISE TWP	0095	11/4/2008 22:52	1226	Precinct Tabulator	192	1052	77	0	0	1129	1418	1129	497	365	260	1122	497	365	267	0	0	0	0	0	0	0	0	0	0	497	365	267	1129	0	0	0
	TAYLORS FALLS	0100	11/4/2008 22:03	664	Precinct Tabulator	121	569	46	0	0	615	785	615	250	262	92	604	250	262	103	0	0	0	0	0	0	0	0	0	0	250	262	103	615	0	0	0
	WYOMING P-A	0105	11/4/2008 23:33	2417	Precinct Tabulator	473	2010	147	0	0	2157	2890	2157	1074	673	386	2133	1074	673	410	0	0	0	0	0	0	0	0	0	0	1074	673	410	2157	0	0	0
	WYOMING P-B	0106	11/4/2008 23:09	2440	Precinct Tabulator	328	2064	180	0	0	2244	2768	2244	1168	646	410	2224	1168	646	430	0	0	0	0	0	0	0	0	0	0	1168	646	430	2244	0	0	0
	TOTAL	24		31228		5955	27246	2172	1	0	29411	37183	29419	13765	9835	5547	29147	13763	9829	5800	5	5	2	3	2	2	1	0	3	-2	13768	9833	5801	29402	0	2	0
CLAY	ALLIANCE TWP	0005	11/4/2008 22:18	157	Precinct Tabulator	24	133	6	0	0	139	181	139	65	43	29	137	65	43	31	0	0	0	0	0	0	0	0	0	0	65	43	31	139	0	0	0
	BARNESVILLE CITY W-1	0010	11/4/2008 23:28	444	Precinct Tabulator	104	411	18	0	0	429	548	429	188	177	59	424	188	178	66	0	0	0	0	0	0	0	0	0	1	188	178	66	432	0	3	0
	BARNESVILLE CITY W-2	0015	11/4/2008 23:28	380	Precinct Tabulator	61	316	15	0	0	331	441	331	148	126	50	324	148	126	54	0	0	0	0	0	0	0	0	0	0	148	126	54	328	0	0	0
	BARNESVILLE CITY W-3	0020	11/4/2008 23:28	506	Precinct Tabulator	106	440	49	0	0	489	612	489	203	205	73	481	203	204	78	0	0	0	0	0	0	0	0	0	-1	203	204	78	485	0	0	0
	BARNESVILLE TWP	0025	11/4/2008 22:18	107	Precinct Tabulator	15	95	6	0	0	101	122	101	51	31	17	99	51	31	19	0	0	0	0	0	0	0	0	0	0	51	31	19	101	0	0	0
	COMSTOCK	0030	11/4/2008 21:29	59	Precinct Tabulator	14	58	6	0	0	64	73	64	27	28	6	61	26	28	9	0	0	0	0	0	0	0	0	-1	0	26	28	9	63	0	0	0
	CROMWELL TWP	0035	11/4/2008 23:28	218	Precinct Tabulator	34	191	11	1	0	203	252	203	98	81	22	201	98	81	24	0	0	0	0	0	0	0	0	0	0	98	81	24	203	0	0	0
	DILWORTH	0040	11/5/2008 0:28	2005	Precinct Tabulator	432	1595	162	3	0	1760	2437	1760	718	759	259	1736	717	760	282	0	0	0	0	0	0	0	0	-1	1	717	760	282	1759	0	0	0
	EGLON TWP	0045	11/4/2008 22:18	298	Precinct Tabulator	54	270	17	1	0	288	352	288	148	93	42	283	148	93	47	0	0	0	0	0	0	0	0	0	0	148	93	47	288	0	0	0
	ELKTON TWP	0050	11/4/2008 21:29	195	Precinct Tabulator	16	158	16	0	0	174	211	174	60	86	26	172	59	86	28	1	0	1	0	0	0	0	0	0	0	60	86	28	174	0	0	0
	ELMWOOD TWP	0055	11/4/2008 23:28	256	Precinct Tabulator	27	225	14	0	0	239	283	239	114	82	43	239	114	82	43	0	0	0	0	0	0	0	0	0	0	114	82	43	239	0	0	0
	FELTON	0060	11/4/2008 22:18	114	Precinct Tabulator	15	97	4	0	0	101	129	101	48	34	16	98	48	34	19	0	0	0	0	0	0	0	0	0	0	48	34	19	101	0	0	0
	FELTON TWP	0065	11/4/2008 21:29	55	Precinct Tabulator	8	45	1	0	0	46	63	46	25	12	9	46	25	12	9	0	0	0	0	0	0	0	0	0	0	25	12	9	46	0	0	0
	FLOWING TWP	0070	11/4/2008 22:18	52	Precinct Tabulator	7	49	1	0	0	50	59	50	19	26	5	50	19	26	5	0	0	0	0	0	0	0	0	0	0	19	26	5	50	0	0	0
	GEORGETOWN	0075	11/4/2008 22:18	72	Precinct Tabulator	9	52	3	0	0	55	81	55	18	20	14	52	18	20	17	0	0	0	0	0	0	0	0	0	0	18	20	17	55	0	0	0
	GEORGETOWN TWP	0080	11/4/2008 22:18	105	Precinct Tabulator	18	94	3	0	0	97	123	97	49	37	12	98	49	36	12	0	0	0	0	0	0	0	0	0	-1	49	36	12	97	1	0	0
	GLYNDON	0085	11/4/2008 23:28	655	Precinct Tabulator	143	596	32	0	0	628	798	628	274	237	103	614	274	237	117	0	0	0	0	0	0	0	0	0	0	274	237	117	628	0	0	0
	GLYNDON TWP	0090	11/4/2008 23:28	184	Precinct Tabulator	24	157	13	0	0	170	208	170	96	47	24	167	96	47	27	0	0	0	0	0	0	0	0	0	0	96	47	27	170	0	0	0
	GOOSE PRAIRIE TWP	0095	11/4/2008 23:28	119	Precinct Tabulator	22	100	4	0	0	104	141	104	47	34	18	99	47	34	23	0	0	0	0	0	0	0	0	0	0	47	34	23	104	0	0	0
	HAGEN TWP	0100	11/4/2008 22:18	99	Precinct Tabulator	9	86	2	0	0	88	108	88	41	29	16	86	41	29	18	0	0	0	0	0	0	0	0	0	0	41	29	18	88	0	0	0
	HAWLEY	0105	11/5/2008 0:28	1081	Precinct Tabulator	284	962	31	0	0	993	1365	993	443	363	168	974	446	363	186	0	1	0	0	0	1	0	0	3	1	446	364	186	996	0	3	0
	HAWLEY TWP	0110	11/5/2008 0:28	259	Precinct Tabulator	42	236	14	1	0	251	301	251	105	103	40	248	102	103	25	0	1	0	0	0	1	0	0	-3	1	102	104	25	231	0	0	0
	HIGHLAND GROVE TWP	0115	11/4/2008 23:28	181	Precinct Tabulator	27	171	7	0	0	178	208	178	62	82	33	177	62	82	34	0	0	0	0	0	0	0	0	0	0	62	82	34	178	0	0	0
	HITTERDAL	0120	11/4/2008 23:28	143	Precinct Tabulator	22	130	6	0	0	136	165	136	47	61	26	134	47	61	28	0	0	0	0	0	0	0	0	0	0	47	61	28	136	0	0	0
	HOLY CROSS TWP	0125	11/4/2008 21:29	92	Precinct Tabulator	11	78	6	0	0	84	103	84	42	27	12	81	43	27	15	0	0	0	0	0	0	0	0	1	0	43	27	15	85	0	1	0
	HUMBOLDT TWP	0130	11/4/2008 22:18	147	Precinct Tabulator	26	116	18	0	0	134	173	134	56	64	12	132	56	64	14	0	0	0	0	0	0	0	0	0	0	56	64	14	134	0	0	0
	KEENE TWP	0135	11/4/2008 21:29	77	Precinct Tabulator	12	70	2	0	0	72	89	72	25	36	10	71	26	36	10	0	0	0	0	0	0	0	0	1	0	26	36	10	72	0	0	0
	KRAGNES TWP	0140	11/4/2008 23:28	181	Precinct Tabulator	26	156	24	0	0	180	207	180	114	48	18	180	114	48	18	0	0	0	0	0	0	0	0	0	0	114	48	18	180	0	0	0
	KURTZ TWP	0145	11/4/2008 21:29	204	Precinct Tabulator	27	168	16	0	0	184	231	184	92	66	25	183	92	66	26	0	0	0	0	0	0	0	0	0	0	92	66	26	184	0	0	0
	MOLAND TWP	0150	11/4/2008 21:29	208	Precinct Tabulator	23	167	13	0	0	180	231	180	94	60	22	176	94	60	26	0	0	0	0	0	0	0	0	0	0	94	60	26	180	0	0	0
	MOORHEAD CITY W-1 P-1	0155	11/4/2008 22:18	1533	Precinct Tabulator	346	1308	132	2	0	1442	1879	1442	602	627	191	1420	604	627	211	0	0	0	0	0	0	0	0	2	0	604	627	211	1442	0	0	0
	MOORHEAD CITY W-1 P-2	0160	11/4/2008 23:28	1431	Precinct Tabulator	353	1193	140	0	0	1333	1784	1333	541	594	175	1310	539	594	197	0	0	0	0	0	0	0	0	-2	0	539	594	197	1330	0	0	0
	MOORHEAD CITY W-1 P-3	0165	11/4/2008 23:28	1248	Precinct Tabulator	289	869	116	3	0	985	1537	988	384	456	127	967	380	447	160	0	0	0	0	0	0	0	0	-4	-9	380	447	160	987	0	2	0
	MOORHEAD CITY W-2 P-1	0170	11/4/2008 23:28	1417	Precinct Tabulator	513	1137	89	0	0	1226	1930	1226	402	678	125	1205	401	678	145	1	0	1	0	0	0	0	0	0	0	402	678	145	1225	0	0	0
	MOORHEAD CITY W-2 P-2	0175	11/5/2008 0:28	1946	Precinct Tabulator	704	1573	84	5	0	1662	2650	1662	691	783	150	1624	690	783	189	1	0	0	1	0	0	0	0	0	0	691	783	189	1663	0	1	0
	MOORHEAD CITY W-2 P-3	0180	11/5/2008 0:28	1739	Precinct Tabulator	481	1469	146	2	0	1617	2220	1617	716	677	201	1594	716	678	223	0	0	0	0	0	0	0	0	0	1	716	678	223	1617	0	0	0
	MOORHEAD CITY W-3 P-1	0185	11/4/2008 23:28	1619	Precinct Tabulator	358	1242	161	1	0	1404	1977	1404	538	659	187	1384	538	660	207	0	0	0	0	0	0	0	0	0	1	538	660	207	1405	0	1	0
	MOORHEAD CITY W-3 P-2	0190	11/5/2008 0:28	1457	Precinct Tabulator	693	1140	129	1	0	1270	2150	1270	587	496	117	1200	586	496	187	0	0	0	0	0	0	0	0	-1	0	586	496	187	1269	0	0	0
	MOORHEAD CITY W-3 P-3	0195	11/5/2008 1:28	2310	Precinct Tabulator	456	1953	291	0	0	2244	2766	2244	1279	703	240	2222	1279	703	263	0	0	0	0	0	0	0	0	0	0	1279	703	263	2245	0	1	0
	MOORHEAD CITY W-4 P-1	0200	11/4/2008 23:28	1757	Precinct Tabulator	509	1543	166	0	0	1709	2266	1709	783	692	211	1686	783	693	233	0	0	0	0	0	0	0	0	0	1	783	693	233	1709	0	0	0
	MOORHEAD CITY W-4 P-2	0205	11/5/2008 0:28	1742	Precinct Tabulator	855	1736	135	2	0	1873	2597	1873	771	876	197	1844	771	876	226	0	0	0	0	0	0	0	0	0	0	771	876	226	1873	0	0	0
	MOORHEAD CITY W-4 P-3	0210	11/5/2008 0:28	1649	Precinct Tabulator	365	1453	161	0	0	1614	2014	1614	778	646	174	1598	777	645	196	0	1	0	0	0	0	0	1	-1	-1	777	645	197	1619	0	5	0
	MOORHEAD CITY W-4 P-4	0212	11/5/2008 0:28	93	Precinct Tabulator	17	91	5	0	0	96	110	96	49	35	10	94	49	35	12	0	0	0	0	0	0	0	0	0	0	49	35	12	96	0	0	0
	MOORHEAD TWP	0215	11/4/2008 21:29	156	Precinct Tabulator	13	104	16	0	0	120	169	120	68	39	12	119	68	39	13	0	0	0	0	0	0	0	0	0	0	68	39	13	120	0	0	0
	MORKEN TWP	0220	11/4/2008 22:18	118	Precinct Tabulator	14	103	5	0	0	108	132	108	44	45	18	107	44	45	19	0	0	0	0	0	0	0	0	0	0	44	45	19	108	0	0	0
	OAKPORT TWP	0225	11/5/2008 0:28	1148	Precinct Tabulator	173	981	93	0	0	1074	1321	1074	568	373	123	1064	568	368	133	0	0	0	0	0	0	0	0	0	-5	568	368	133	1069	0	0	0
	PARKE TWP	0230	11/4/2008 22:18	325	Precinct Tabulator	42	287	25	0	0	302	367	312	146	106	47	299	146	106	49	1	0	0	1	0	0	0	0	1	0	147	106	49	302	0	0	0
	RIVERTON TWP	0235	11/4/2008 22:18	292	Precinct Tabulator	40	253	15	0	0	268	332	268	132	94	38	264	132	94	42	0	0	0	0	0	0	0	0	0	0	132	94	42	268	0	0	0
	SABIN	0240	11/4/2008 23:28	256	Precinct Tabulator	70	252	7	0	0	259	326	259	132	78	45	255	132	78	52	0	0	0	0	0	0	0	0	0	0	132	78	52	262	0	3	0
	SKREE TWP	0245	11/4/2008 22:18	100	Precinct Tabulator	11	87	6	0	0	93	111	93	33	44	16	93	33	44	16	0	0	0	0	0	0	0	0	0	0	33	44	16	93	0	0	0
	SPRING PRAIRIE TWP	0250	11/4/2008 21:29	140	Precinct Tabulator	13	110	8	0	0	118	153	118	47	44	26	117	47	44	27	0	0	0	0	0	0	0	0	0	0	47	44	27	118	0	0	0
	TANSEM TWP	0255	11/4/2008 22:18	169	Precinct Tabulator	19	145	6	0	0	151	188	151	70	46	35	151	70	46	35	0	0	0	0	0	0	0	0	0	0	70	46	35	151	0	0	0
	ULEN	0260	11/4/2008 23:28	286	Precinct Tabulator	69	250	18	0	0	268	355	268	90	130	38	258	90	130	48	0	0	0	0	0	0	0	0	0	0	90	130	48	268	0	0	0
	ULEN TWP	0265	11/4/2008 23:28	101	Precinct Tabulator	16	88	2	0	0	90	117	90	50	27	12	89	50	27	13	0	0	0	0	0	0	0	0	0	0	50	27	13	90	0	0	0
	VIDING TWP	0270	11/4/2008 22:18	65	Precinct Tabulator	5	57	3	0	0	60	70	60	19	32	8	59	19	32	9	0	0	0	0	0	0	0	0	0	0	19	32	9	60	0	0	0
	TOTAL	55		31750		8066	26846	2479	22	0	29334	39816	29347	13037	12077	3732	28846	13028	12065	4215	4	3	2	2	0	2	0	1	-5	-10	13032	12067	4216	29315	1	20	0
CLEARWATER	BAGLEY CITY	0005	11/4/2008 22:52	700	Precinct Tabulator	139	502	67	0	0	569	839	569	234	241	74	549	234	241	94	0	0	0	0	0	0	0	0	0	0	234	241	94	569	0	0	0
	BEAR CREEK TWP	0010	11/4/2008 22:52	86	Precinct Tabulator	5	54	8	0	0	62	91	62	20	27	12	59	20	27	15	0	0	0	0	0	0	0	0	0	0	20	27	15	62	0	0	0
	CLEARBROOK CITY	0015	11/4/2008 22:52	336	Precinct Tabulator	46	245	17	0	0	262	382	262	132	96	27	255	132	96	34	0	0	0	0	0	0	0	0	0	0	132	96	34	262	0	0	0
	CLOVER TWP	0020	11/4/2008 22:03	80	Precinct Tabulator	5	54	6	0	0	60	85	60	41	13	6	60	41	13	6	0	0	0	0	0	0	0	0	0	0	41	13	6	60	0	0	0
	COPLEY TWP	0025	11/4/2008 21:29	520	Precinct Tabulator	85	428	31	0	0	459	605	459	227	176	51	454	227	176	56	0	0	0	0	0	0	0	0	0	0	227	176	56	459	0	0	0
	DUDLEY TWP	0030	11/4/2008 23:28	194	Precinct Tabulator	22	158	7	0	0	165	216	165	84	61	14	159	84	61	20	0	0	0	0	0	0	0	0	0	0	84	61	20	165	0	0	0
	EDDY TWP	0035	11/4/2008 22:36	213	Precinct Tabulator	19	194	21	0	0	215	232	215	84	62	19	165	84	62	21	0	0	0	0	0	0	0	0	0	0	84	62	21	167	0	0	0
	FALK TWP	0040	11/4/2008 21:50	149	Precinct Tabulator	19	114	6	0	0	120	168	120	51	53	13	117	51	53	16	0	0	0	0	0	0	0	0	0	0	51	53	16	120	0	0	0
	GONVICK CITY	0045	11/4/2008 22:36	169	Precinct Tabulator	29	153	7	0	0	160	198	160	69	76	14	159	69	76	15	0	0	0	0	0	0	0	0	0	0	69	76	15	160	0	0	0
	GREENWOOD TWP	0050	11/4/2008 21:50	75	Precinct Tabulator	2	51	5	0	0	56	77	56	34	19	3	56	34	19	3	0	0	0	0	0	0	0	0	0	0	34	19	3	56	0	0	0
	HANGAARD TWP	0055	11/4/2008 22:18	3	Precinct Tabulator	0	2	0	0	0	2	3	2	2	0	0	2	2	0	0	0	0	0	0	0	0	0	0	0	0	2	0	0	2	0	0	0
	RED LAKE RESERVATION	0056	11/4/2008 20:56	13	Precinct Tabulator	1	5	0	0	0	5	14	5	2	3	0	5	2	3	0	0	0	0	0	0	0	0	0	0	0	2	3	0	5	0	0	0
	HOLST TWP	0060	11/4/2008 22:52	215	Precinct Tabulator	20	162	13	0	0	175	235	175	104	55	14	173	104	55	17	0	0	0	0	0	0	0	0	0	0	104	55	17	176	0	1	0
	ITASCA TWP	0065	11/4/2008 21:39	101	Precinct Tabulator	5	78	9	0	0	87	106	87	41	35	11	87	41	35	11	0	0	0	0	0	0	0	0	0	0	41	35	11	87	0	0	0
	LA PRAIRIE TWP	0070	11/4/2008 21:50	186	Precinct Tabulator	36	168	4	0	0	172	222	172	45	114	11	170	45	114	13	0	0	0	0	0	0	0	0	0	0	45	114	13	172	0	0	0
	LEON TWP	0075	11/4/2008 22:18	246	Precinct Tabulator	14	180	13	0	0	193	260	193	123	44	25	192	123	44	26	0	0	0	0	0	0	0	0	0	0	123	44	26	193	0	0	0
	LEONARD CITY	0080	11/4/2008 23:28	14	Precinct Tabulator	0	13	1	0	0	14	14	14	6	7	1	14	6	7	1	0	0	0	0	0	0	0	0	0	0	6	7	1	14	0	0	0
	MINERVA TWP	0085	11/4/2008 22:18	173	Precinct Tabulator	17	142	5	0	0	147	190	147	84	50	11	145	84	50	13	0	0	0	0	0	0	0	0	0	0	84	50	13	147	0	0	0
	MOOSE CREEK TWP	0090	11/4/2008 22:52	161	Precinct Tabulator	15	125	13	0	0	138	176	138	59	50	29	138	59	50	29	0	0	0	0	0	0	0	0	0	0	59	50	29	138	0	0	0
	NORA TWP	0095	11/4/2008 22:03	282	Precinct Tabulator	24	232	12	0	0	244	306	244	137	69	32	238	137	69	38	0	0	0	0	0	0	0	0	0	0	137	69	38	244	0	0	0
	PINE LAKE TWP	0100	11/4/2008 22:18	245	Precinct Tabulator	22	188	17	0	0	205	267	205	106	71	25	202	106	71	28	0	0	0	0	0	0	0	0	0	0	106	71	28	205	0	0	0
	POPPLE TWP	0105	11/4/2008 22:36	321	Precinct Tabulator	36	234	14	1	0	249	357	249	133	77	36	246	133	77	39	0	0	0	0	0	0	0	0	0	0	133	77	39	249	0	0	0
	RICE TWP	0110	11/4/2008 22:36	82	Precinct Tabulator	14	57	13	0	0	70	96	70	47	17	5	69	47	17	6	0	0	0	0	0	0	0	0	0	0	47	17	6	70	0	0	0
	SHEVLIN CITY	0115	11/4/2008 22:36	85	Precinct Tabulator	4	65	3	0	0	68	89	68	27	20	16	63	27	20	21	0	0	0	0	0	0	0	0	0	0	27	20	21	68	0	0	0
	SHEVLIN TWP	0120	11/4/2008 22:52	259	Precinct Tabulator	42	213	13	0	0	226	301	226	124	69	31	224	124	69	32	1	0	0	0	0	1	0	0	0	1	124	70	32	226	0	0	0
	SINCLAIR TWP	0125	11/4/2008 22:18	116	Precinct Tabulator	15	99	11	1	0	111	131	111	54	41	13	108	54	41	16	0	0	0	0	0	0	0	0	0	0	54	41	16	111	0	0	0
	WINSOR TWP	0130	11/4/2008 21:39	77	Precinct Tabulator	8	58	5	0	0	63	85	63	19	34	10	63	19	34	10	0	0	0	0	0	0	0	0	0	0	19	34	10	63	0	0	0
	S. CLEARWATER 143-36	0135	11/4/2008 21:50	4	Precinct Tabulator	1	3	0	0	0	3	5	3	2	1	0	3	2	1	0	0	0	0	0	0	0	0	0	0	0	2	1	0	3	0	0	0
	LONG LOST LAKE TWP	0140	11/4/2008 21:29	31	Precinct Tabulator	7	21	12	0	0	33	38	33	18	14	1	33	18	14	1	0	0	0	0	0	0	0	0	0	0	18	14	1	33	0	0	0
	TOTAL	29		5136		652	3998	333	2	0	4333	5788	4333	2109	1595	504	4208	2109	1595	581	1	0	0	0	0	1	0	0	0	1	2109	1596	581	4286	0	1	0
COOK	COLVILL PREC 3	0005	11/4/2008 23:53	200	Precinct Tabulator	24	159	38	0	1	198	224	198	62	99	34	195	62	99	36	1	0	0	0	0	0	1	0	0	0	62	99	37	198	0	0	0
	GRAND MARAIS EAST PREC 5	0010	11/4/2008 21:29	501	Precinct Tabulator	70	373	75	0	0	448	571	448	158	229	56	443	158	228	61	0	1	0	0	1	0	0	0	0	0	158	229	61	448	0	0	0
	GRAND MARAIS WEST PREC 6	0015	11/5/2008 1:28	431	Precinct Tabulator	54	314	62	2	0	378	485	378	135	185	54	374	134	185	57	2	0	2	0	0	0	0	0	1	0	136	185	57	378	0	0	0
	GRAND PORTAGE PREC 1	0020	11/4/2008 23:38	205	Precinct Tabulator	25	152	36	0	0	188	230	188	30	129	25	184	29	129	29	1	0	0	1	0	0	0	0	0	0	30	129	29	188	0	0	0
	HOVLAND PREC 2	0025	11/4/2008 23:28	244	Precinct Tabulator	18	202	27	0	0	230	262	230	102	98	29	229	102	98	30	0	0	0	0	0	0	0	0	0	0	102	98	30	230	0	0	0
	CASCADE PREC 7	0030	11/5/2008 0:03	345	Precinct Tabulator	29	294	45	1	0	340	374	340	103	172	62	337	103	172	64	1	0	0	0	0	0	0	1	0	0	103	172	65	340	0	0	0
	LUTSEN PREC 10	0035	11/5/2008 0:43	306	Precinct Tabulator	28	255	51	0	0	306	334	306	100	155	47	303	100	155	50	1	0	0	0	0	1	0	0	0	0	100	156	50	306	0	0	0
	MAPLE HILL PREC 8	0040	11/5/2008 2:18	770	Precinct Tabulator	67	604	143	1	0	748	837	748	334	299	104	737	333	298	115	1	1	1	0	0	1	0	0	0	0	334	299	115	748	0	0	0
	SCHROEDER TWP PREC 12	0045	11/4/2008 22:36	129	Precinct Tabulator	5	107	7	0	0	114	134	114	44	46	22	112	44	46	24	0	0	0	0	0	0	0	0	0	0	44	46	24	114	0	0	0
	TOFTE TWP PREC 11	0050	11/4/2008 22:36	156	Precinct Tabulator	12	123	20	0	0	143	168	143	45	78	20	143	45	78	20	0	0	0	0	0	0	0	0	0	0	45	78	20	143	0	0	0
	CROFTVILLE PREC 4	0055	11/4/2008 23:09	147	Precinct Tabulator	14	125	24	0	0	149	161	149	48	71	30	149	48	71	30	0	0	0	0	0	0	0	0	0	0	48	71	30	149	0	0	0
	PIKE LAKE PREC 9	0060	11/4/2008 22:18	127	Precinct Tabulator	10	105	15	0	0	120	137	120	45	58	17	120	44	58	17	1	0	0	1	0	0	0	0	0	0	45	58	17	120	0	0	0
	TOTAL	12		3561		356	2813	543	5	1	3362	3917	3362	1206	1620	500	3326	1202	1617	533	8	2	3	2	1	2	1	1	1	0	1207	1620	535	3362	0	0	0
COTTONWOOD	AMBOY TWP	0005	11/4/2008 23:09	101	Precinct Tabulator	9	86	3	0	0	89	110	89	52	13	18	83	54	14	21	0	0	0	0	0	0	0	0	2	1	54	14	21	89	0	0	0
	AMO TWP	0010	11/4/2008 22:36	80	Precinct Tabulator	12	76	5	0	0	81	92	81	30	31	18	79	30	31	20	0	0	0	0	0	0	0	0	0	0	30	31	20	81	0	0	0
	ANN TWP	0015	11/5/2008 0:43	115	Precinct Tabulator	9	106	5	0	0	111	124	111	43	47	21	111	43	46	21	0	1	0	0	1	0	0	0	0	0	43	47	21	111	0	0	0
	BINGHAM LAKE	0020	11/4/2008 21:39	99	Precinct Tabulator	3	69	3	0	0	72	102	72	21	37	14	72	21	37	14	0	0	0	0	0	0	0	0	0	0	21	37	14	72	0	0	0
	CARSON TWP	0025	11/4/2008 21:39	188	Precinct Tabulator	23	171	9	0	1	181	211	181	95	46	40	181	95	46	40	0	0	0	0	0	0	0	0	0	0	95	46	40	181	0	0	0
	COMFREY	0030	11/5/2008 0:23	9	Precinct Tabulator	0	8	0	0	0	8	9	8	3	3	2	8	3	3	2	0	0	0	0	0	0	0	0	0	0	3	3	2	8	0	0	0
	DALE TWP	0035	11/4/2008 21:50	107	Precinct Tabulator	5	84	4	0	0	88	112	88	41	31	16	88	41	31	16	0	0	0	0	0	0	0	0	0	0	41	31	16	88	0	0	0
	DELTON TWP	0040	11/4/2008 20:26	73	Precinct Tabulator	5	59	1	0	0	60	78	60	28	16	16	60	28	16	16	0	0	0	0	0	0	0	0	0	0	28	16	16	60	0	0	0
	GERMANTOWN TWP	0045	11/4/2008 23:09	124	Precinct Tabulator	15	94	9	0	0	103	139	103	66	11	25	102	66	11	26	0	0	0	0	0	0	0	0	0	0	66	11	26	103	0	0	0
	GREAT BEND TWP	0050	11/4/2008 21:50	222	Precinct Tabulator	10	192	13	0	0	205	232	205	67	84	52	203	67	84	54	0	0	0	0	0	0	0	0	0	0	67	84	54	205	0	0	0
	HIGHWATER TWP	0055	11/4/2008 22:36	98	Precinct Tabulator	5	88	3	0	0	91	103	91	45	26	20	91	45	26	20	0	0	0	0	0	0	0	0	0	0	45	26	20	91	0	0	0
	JEFFERS	0060	11/4/2008 22:52	209	Precinct Tabulator	12	156	14	0	0	170	221	170	61	73	33	167	61	73	34	2	0	0	0	0	0	2	0	0	0	61	73	36	170	0	0	0
	LAKESIDE TWP	0065	11/4/2008 21:39	190	Precinct Tabulator	19	160	24	0	0	184	209	184	88	60	34	182	88	60	36	0	0	0	0	0	0	0	0	0	0	88	60	36	184	0	0	0
	MIDWAY TWP	0070	11/4/2008 22:18	174	Precinct Tabulator	13	141	22	0	0	163	187	163	98	41	22	161	98	41	23	1	0	0	1	0	0	0	0	1	0	99	41	23	163	0	0	0
	MOUNTAIN LAKE P-1	0075	11/4/2008 22:36	1086	Precinct Tabulator	168	882	87	0	0	969	1254	969	531	270	148	949	531	271	167	0	1	0	0	0	0	1	0	0	1	531	271	168	970	0	1	0
	MOUNTAIN LAKE TWP	0085	11/4/2008 22:18	152	Precinct Tabulator	10	114	22	0	0	136	162	136	89	30	17	136	89	28	17	1	0	1	0	0	0	0	0	1	-2	90	28	17	135	0	0	0
	ROSEHILL TWP	0090	11/5/2008 0:43	93	Precinct Tabulator	7	82	4	0	0	86	100	86	37	21	28	86	37	21	28	0	0	0	0	0	0	0	0	0	0	37	21	28	86	0	0	0
	SELMA TWP	0095	11/4/2008 22:03	120	Precinct Tabulator	11	96	2	0	0	98	131	98	52	24	22	98	52	24	22	0	0	0	0	0	0	0	0	0	0	52	24	22	98	0	0	0
	SOUTHBROOK TWP	0100	11/4/2008 21:29	52	Precinct Tabulator	6	41	3	0	0	44	58	44	18	16	9	43	18	16	10	0	0	0	0	0	0	0	0	0	0	18	16	10	44	0	0	0
	SPRINGFIELD TWP	0105	11/4/2008 21:50	81	Precinct Tabulator	8	65	8	0	0	73	89	73	29	34	10	73	29	34	10	0	0	0	0	0	0	0	0	0	0	29	34	10	73	0	0	0
	STORDEN	0110	11/4/2008 22:36	131	Precinct Tabulator	29	124	10	0	0	134	160	134	51	45	35	131	51	45	38	0	0	0	0	0	0	0	0	0	0	51	45	38	134	0	0	0
	STORDEN TWP	0115	11/5/2008 0:53	117	Precinct Tabulator	9	95	4	0	0	99	126	99	47	33	19	99	47	33	19	0	0	0	0	0	0	0	0	0	0	47	33	19	99	0	0	0
	WESTBROOK	0120	11/5/2008 0:43	430	Precinct Tabulator	54	370	41	0	0	411	484	411	171	158	79	408	170	159	82	0	0	0	0	0	0	0	0	-1	1	170	159	82	411	0	0	0
	WESTBROOK TWP	0125	11/5/2008 0:48	146	Precinct Tabulator	10	122	7	0	0	129	156	129	62	50	15	127	62	50	17	0	0	0	0	0	0	0	0	0	0	62	50	17	129	0	0	0
	WINDOM W-1 P-1	0130	11/4/2008 22:52	650	Precinct Tabulator	71	493	87	0	0	580	721	580	260	218	99	577	262	215	101	0	2	0	0	0	1	0	1	2	-2	262	216	102	580	0	0	0
	WINDOM W-1 P-2	0135	11/4/2008 22:36	799	Precinct Tabulator	59	651	62	0	0	713	858	713	320	281	106	707	321	281	86	0	0	0	0	0	0	0	0	0	0	321	281	86	688	0	0	0
	WINDOM W-2 P-1	0140	11/4/2008 22:36	576	Precinct Tabulator	74	444	53	0	0	497	650	497	184	205	100	489	183	205	108	1	0	1	0	0	0	0	0	0	0	184	205	108	497	0	0	0
	WINDOM W-2 P-2	0145	11/4/2008 22:52	616	Precinct Tabulator	64	463	46	0	0	509	680	509	175	228	98	501	175	228	106	0	0	0	0	0	0	0	0	0	0	175	228	106	509	0	0	0
	TOTAL	28		6838		720	5532	551	0	1	6084	7558	6084	2764	2132	1116	6012	2767	2129	1154	5	4	2	1	1	1	3	1	5	-1	2770	2131	1158	6059	0	1	0

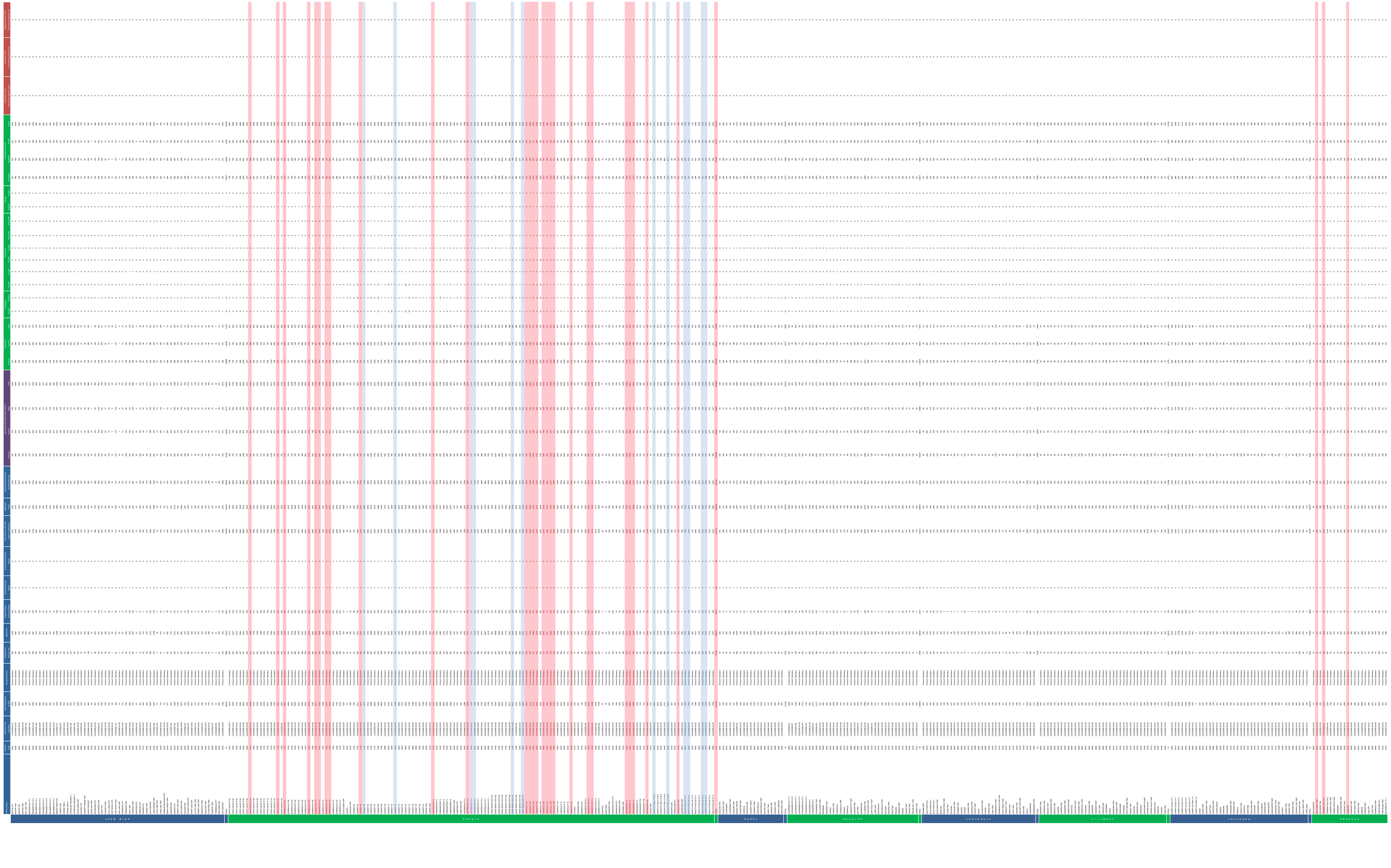

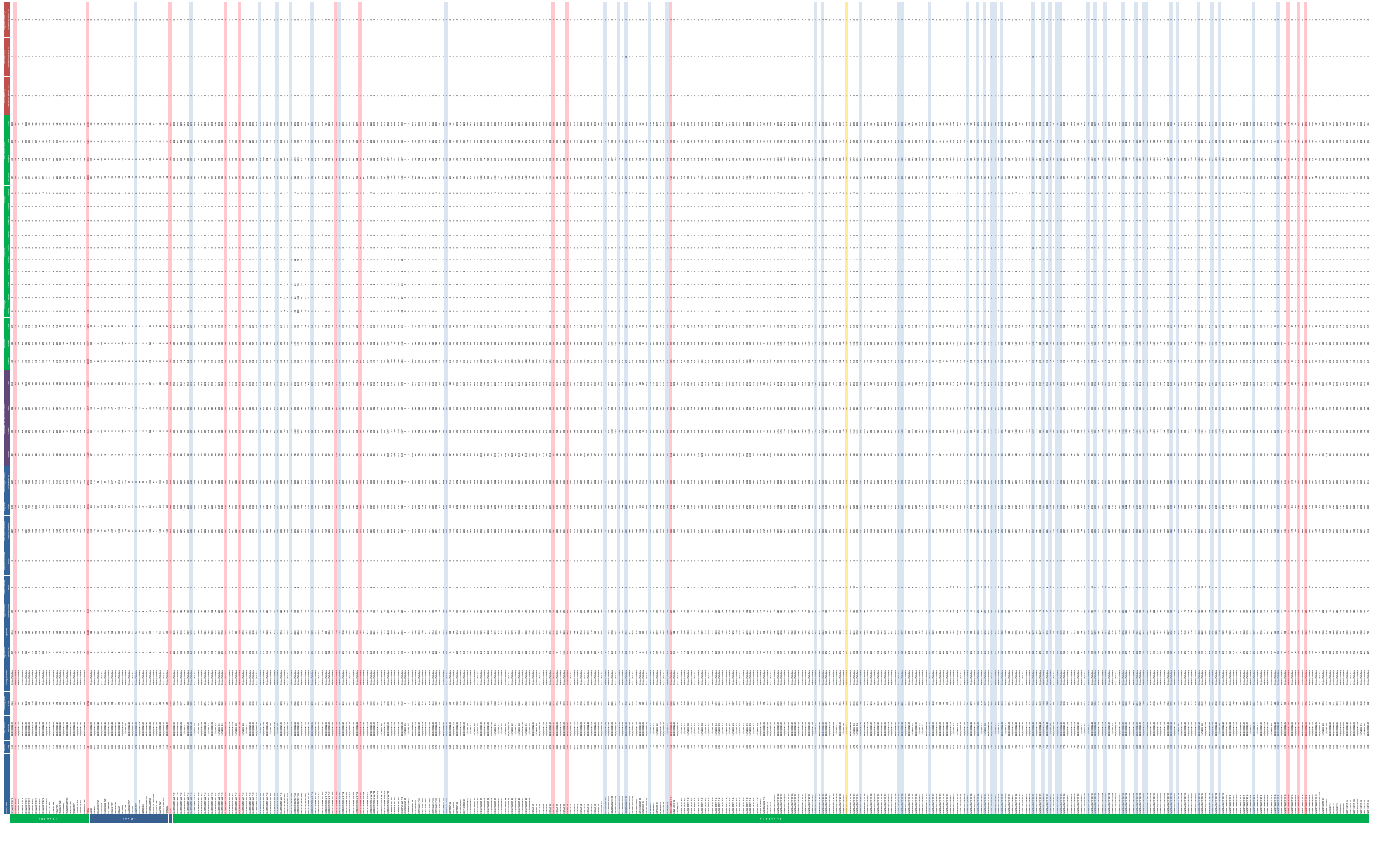

VoteFraudAmerica.net

County	Precinct Name	Precinct Code	Date/Time First Reported	Voters Registered at 7AM	Voting Equipment	Registered on Election Day	Signatures	Regular Military Overseas Ballots	Federal Absentee Ballots	Presidential Absentee Ballots	Total Voters on Nov 4th Lawful or Otherwise	Registered Voters	Acknowledged Attempts On November 4th	November 17th 2008 7:18:47 AM CT				Recounted			Challenges		Disposition						Change		Final Recount Totals				Total Voters 11/4 - Pre-Recount Results 11/17	Total Voters 11/4 - Final Recount Results 1/5	Registered Voters 11/4 - Final Recount Results 1/5
														Coleman	Franken	Other	Total	Coleman	Franken	Other	Franken	Coleman	Col [W]	Col [CB]	Fra [W]	Fra [CB]	Other [W]	Other [CB]	Coleman	Franken	COLEMAN	FRANKEN	OTHER	TOTAL			
HENNEPIN	NEW HOPE P-06E	2325	11/4/2008 21:29	681	Precinct Tabulator	140	417	163	0	0	580	821	580	210	274	75	559	208	273	96	0	1	0	0	1	0	0	0	-2	0	208	274	96	578	0	0	0
	NEW HOPE P-07	2330	11/4/2008 22:03	1058	Precinct Tabulator	142	892	104	0	0	996	1200	996	404	396	193	993	404	396	196	0	0	0	0	0	0	0	0	0	0	404	396	196	996	0	0	0
	NEW HOPE P-08	2335	11/5/2008 0:13	1590	Precinct Tabulator	466	1059	386	0	0	1445	2056	1445	452	743	212	1407	450	741	250	1	2	1	0	1	1	0	0	-1	0	451	743	250	1444	0	0	0
	NEW HOPE P-11	2336	11/4/2008 21:29	2	Precinct Tabulator	0	0	2	0	0	2	2	2	0	2	0	2	0	2	0	0	0	0	0	0	0	0	0	0	0	0	2	0	2	0	0	0
	ORONO P-01	2355	11/5/2008 1:03	1684	Precinct Tabulator	166	1178	331	3	0	1512	1850	1512	890	417	192	1499	884	411	205	6	6	6	0	4	2	0	0	0	0	890	417	205	1512	0	0	0
	ORONO P-02	2360	11/5/2008 1:03	978	Precinct Tabulator	140	797	99	2	1	898	1118	899	492	256	145	893	483	255	142	11	6	11	0	4	2	0	0	2	5	494	261	142	897	0	0	0
	ORONO P-03	2365	11/4/2008 23:09	992	Precinct Tabulator	119	791	136	1	0	928	1111	928	522	288	114	924	507	277	117	15	12	13	3	11	0	0	0	1	0	523	288	117	928	0	0	0
	ORONO P-04	2370	11/5/2008 1:03	1757	Precinct Tabulator	163	1270	331	1	0	1602	1920	1602	1011	420	161	1592	1006	417	170	6	3	5	0	1	2	1	0	0	0	1011	420	171	1602	0	0	0
	OSSEO P-01	2385	11/4/2008 21:29	1501	Precinct Tabulator	322	1246	189	0	0	1436	1823	1435	607	527	279	1413	607	525	301	1	2	0	0	0	2	1	0	0	0	607	527	302	1436	0	0	0
	PLYMOUTH W-1 P-01	2400	11/4/2008 23:09	793	Precinct Tabulator	192	683	96	1	0	780	985	780	374	286	106	766	374	286	120	0	0	0	0	0	0	0	0	0	0	374	286	120	780	0	0	0
	PLYMOUTH W-1 P-02	2405	11/4/2008 23:09	2340	Precinct Tabulator	622	1976	309	1	1	2287	2962	2287	1137	827	300	2264	1137	827	323	0	0	0	0	0	0	0	0	0	0	1137	827	323	2287	0	0	0
	PLYMOUTH W-1 P-03	2410	11/4/2008 23:33	1412	Precinct Tabulator	181	1058	317	3	0	1378	1593	1378	807	391	171	1369	802	391	180	1	0	1	0	0	0	0	0	-4	0	803	391	180	1374	0	0	0
	PLYMOUTH W-1 P-04	2415	11/4/2008 23:33	2672	Precinct Tabulator	328	2022	453	0	0	2475	3000	2475	1276	829	350	2455	1275	829	370	1	0	0	1	0	0	0	0	0	0	1276	829	370	2475	0	0	0
	PLYMOUTH W-1 P-05	2420	11/5/2008 0:13	1234	Precinct Tabulator	121	866	276	0	0	1142	1355	1142	616	388	130	1134	615	388	139	0	0	0	0	0	0	0	0	-1	0	615	388	139	1142	0	0	0
	PLYMOUTH W-1 P-06	2425	11/4/2008 23:48	1454	Precinct Tabulator	407	1104	229	1	0	1334	1861	1334	575	546	198	1319	573	546	212	1	0	0	0	0	1	0	0	-2	1	573	547	212	1332	0	0	0
	PLYMOUTH W-1 P-07	2430	11/5/2008 0:13	1485	Precinct Tabulator	152	1219	187	3	0	1409	1637	1409	769	441	185	1395	769	441	199	0	0	0	0	0	0	0	0	0	0	769	441	199	1409	0	0	0
	PLYMOUTH W-1 P-08	2435	11/4/2008 23:09	1940	Precinct Tabulator	218	1378	411	4	0	1793	2158	1793	900	668	210	1778	900	668	223	1	1	0	0	0	1	0	1	0	1	900	669	224	1793	0	0	0
	PLYMOUTH W-2 P-09	2440	11/4/2008 23:09	1804	Precinct Tabulator	206	1522	282	7	1	1812	2010	1812	911	634	253	1798	912	634	266	0	0	0	0	0	0	0	0	1	0	912	634	266	1812	0	0	0
	PLYMOUTH W-2 P-10	2445	11/4/2008 23:09	2019	Precinct Tabulator	187	1551	318	2	0	1871	2206	1871	1043	583	229	1855	1043	583	245	0	0	0	0	0	0	0	0	0	0	1043	583	245	1871	0	0	0
	PLYMOUTH W-2 P-11	2450	11/4/2008 22:18	2147	Precinct Tabulator	460	1686	315	1	1	2002	2607	2003	840	843	292	1975	839	843	319	0	0	0	0	0	0	0	0	-1	0	839	843	319	2001	0	0	0
	PLYMOUTH W-2 P-12	2455	11/4/2008 22:18	1387	Precinct Tabulator	193	1115	170	1	0	1286	1580	1286	708	407	158	1273	708	406	171	0	1	0	0	0	1	0	0	0	0	708	407	171	1286	0	0	0
	PLYMOUTH W-2 P-13	2460	11/5/2008 0:13	1565	Precinct Tabulator	146	1145	316	3	0	1464	1711	1464	707	520	228	1455	706	518	237	1	2	1	0	1	1	0	0	0	0	707	520	237	1464	0	0	0
	PLYMOUTH W-2 P-14	2465	11/4/2008 23:33	1488	Precinct Tabulator	166	1203	192	2	0	1397	1654	1397	681	480	231	1392	682	480	234	0	0	0	0	0	0	0	0	1	0	682	480	234	1396	0	0	0
	PLYMOUTH W-3 P-15	2470	11/5/2008 1:03	3614	Precinct Tabulator	736	2739	633	3	0	3375	4350	3375	1513	1334	497	3344	1512	1329	526	4	2	0	0	2	3	0	1	-1	0	1512	1334	527	3373	0	0	0
	PLYMOUTH W-3 P-16	2475	11/4/2008 23:09	1789	Precinct Tabulator	333	1387	285	1	0	1673	2122	1673	699	665	292	1656	699	665	309	0	0	0	0	0	0	0	0	0	0	699	665	309	1673	0	0	0
	PLYMOUTH W-3 P-17	2480	11/4/2008 22:18	1555	Precinct Tabulator	304	1230	167	10	0	1407	1859	1407	617	579	195	1391	616	579	211	0	0	0	0	0	0	0	0	-1	0	616	579	211	1406	0	0	0
	PLYMOUTH W-3 P-18	2485	11/4/2008 23:09	2640	Precinct Tabulator	451	2085	336	1	2	2424	3091	2424	1103	962	340	2405	1101	959	358	1	0	0	0	0	0	0	1	-2	-3	1101	959	359	2419	0	0	0
	PLYMOUTH W-3 P-19	2490	11/4/2008 23:09	1269	Precinct Tabulator	399	999	171	2	1	1173	1668	1173	401	550	197	1148	404	549	219	1	2	0	0	0	2	1	0	3	1	404	551	220	1175	0	2	0
	PLYMOUTH W-4 P-20	2495	11/4/2008 22:18	1873	Precinct Tabulator	275	1498	204	5	0	1707	2148	1707	881	557	250	1688	880	559	266	0	2	0	0	0	0	0	2	-1	2	880	559	268	1707	0	0	0
	PLYMOUTH W-4 P-21	2500	11/4/2008 23:33	1861	Precinct Tabulator	345	1451	315	1	1	1768	2206	1768	861	637	248	1746	861	635	270	0	1	0	0	0	1	0	0	0	-1	861	636	270	1767	0	0	0
	PLYMOUTH W-4 P-22	2505	11/4/2008 22:18	1608	Precinct Tabulator	187	1260	272	0	1	1532	1795	1533	835	487	195	1517	836	488	207	0	1	0	0	0	0	0	1	0	1	836	488	208	1532	0	0	0
	PLYMOUTH W-4 P-23	2510	11/5/2008 1:03	1895	Precinct Tabulator	186	1526	237	5	0	1768	2081	1768	855	638	263	1756	856	638	275	0	0	0	0	0	0	0	0	1	0	856	638	275	1769	0	1	0
	PLYMOUTH W-4 P-24	2515	11/4/2008 22:36	2232	Precinct Tabulator	460	1758	331	1	0	2090	2692	2090	876	864	317	2057	876	862	349	1	2	0	0	0	3	0	0	0	1	876	865	349	2090	0	0	0
	PLYMOUTH W-4 P-25	2520	11/4/2008 22:36	2042	Precinct Tabulator	478	1686	184	2	0	1873	2520	1872	785	759	309	1853	783	759	328	1	0	0	0	0	0	1	0	0	0	783	759	329	1871	0	0	0
	RICHFIELD W-1 P-03	2575	11/5/2008 2:58	2704	Precinct Tabulator	454	2084	396	7	0	2487	3158	2487	840	1261	360	2461	840	1260	387	0	1	0	0	1	0	0	0	0	0	840	1261	387	2488	0	1	0
	RICHFIELD W-1 P-04	2580	11/5/2008 1:03	2122	Precinct Tabulator	451	1784	170	1	0	1956	2573	1955	623	986	323	1932	622	983	347	1	0	0	0	0	0	0	1	-1	-3	622	983	348	1953	0	0	0
	RICHFIELD W-1 P-05	2585	11/4/2008 23:09	1698	Precinct Tabulator	298	1388	193	5	0	1586	1996	1586	549	793	220	1562	549	793	242	0	0	0	0	0	0	0	0	0	0	549	793	242	1584	0	0	0
	RICHFIELD W-2 P-02	2590	11/5/2008 1:03	3428	Precinct Tabulator	562	2214	845	8	0	3069	3990	3067	1007	1551	471	3029	1003	1550	510	4	2	4	0	0	2	0	0	0	1	1007	1552	510	3069	0	0	0
	RICHFIELD W-2 P-06	2595	11/5/2008 1:03	3522	Precinct Tabulator	626	2739	525	5	1	3270	4148	3270	1096	1631	501	3228	1096	1629	543	0	2	0	0	1	1	0	0	0	0	1096	1631	543	3270	0	0	0
	RICHFIELD W-2 P-07	2600	11/4/2008 23:33	1272	Precinct Tabulator	158	990	122	3	0	1116	1430	1115	346	559	197	1102	346	558	212	0	0	0	0	0	0	0	0	0	-1	346	558	212	1116	0	0	0
	RICHFIELD W-3 P-01	2605	11/5/2008 8:32	1600	Precinct Tabulator	234	1251	151	4	0	1406	1834	1406	463	719	209	1391	463	720	224	0	0	0	0	0	0	0	0	0	1	463	720	224	1407	0	1	0
	RICHFIELD W-3 P-08	2610	11/5/2008 1:03	2353	Precinct Tabulator	398	1751	270	3	0	2025	2751	2024	607	1071	320	1998	607	1072	345	1	0	0	0	0	0	0	1	0	1	607	1072	346	2025	0	0	0
	RICHFIELD W-3 P-09	2615	11/5/2008 1:03	2012	Precinct Tabulator	413	1665	188	2	0	1856	2425	1855	564	979	293	1836	565	979	311	0	1	0	0	0	0	0	1	1	0	565	979	312	1856	0	0	0
	ROBBINSDALE W-1	2645	11/4/2008 23:09	2109	Precinct Tabulator	507	1853	240	1	1	2095	2616	2095	713	1023	325	2061	713	1024	356	2	2	1	0	0	0	0	3	1	1	714	1024	359	2097	0	2	0
	ROBBINSDALE W-2	2655	11/4/2008 23:09	2497	Precinct Tabulator	345	2205	227	6	0	2438	2842	2438	830	1235	353	2418	830	1233	373	0	2	0	0	0	1	0	1	0	-1	830	1234	374	2438	0	0	0
	ROBBINSDALE W-3	2665	11/4/2008 23:09	1982	Precinct Tabulator	427	1773	179	2	0	1954	2409	1954	568	1054	301	1923	564	1049	329	0	1	0	0	0	1	0	0	-4	-4	564	1050	329	1943	0	0	0
	ROBBINSDALE W-4	2675	11/4/2008 23:48	2046	Precinct Tabulator	384	1734	219	2	0	1955	2430	1955	543	1083	306	1932	543	1083	329	0	1	0	0	0	1	0	0	0	1	543	1084	329	1956	0	1	0
	ROCKFORD P-01	2695	11/4/2008 22:18	219	Precinct Tabulator	65	192	15	0	0	207	284	207	89	62	51	202	89	62	55	0	1	0	0	0	1	0	0	0	1	89	63	55	207	0	0	0
	ROGERS P-01	2710	11/4/2008 22:18	1438	Precinct Tabulator	395	1504	80	0	1	1585	1833	1585	831	455	284	1570	831	458	301	0	0	0	0	0	0	0	0	0	3	831	458	301	1590	0	5	0
	ROGERS P-02	2715	11/5/2008 3:53	2785	Precinct Tabulator	398	2473	185	0	1	2658	3183	2658	1503	682	448	2633	1503	683	472	1	1	1	0	0	1	0	0	1	2	1504	684	472	2660	0	2	0
	SHOREWOOD P-1	2720	11/4/2008 23:09	134	Precinct Tabulator	17	118	19	0	0	137	151	137	79	39	18	136	79	39	19	0	0	0	0	0	0	0	0	0	0	79	39	19	137	0	0	0
	SHOREWOOD P-2	2725	11/5/2008 1:03	1073	Precinct Tabulator	125	909	163	1	0	1073	1198	1073	621	320	125	1066	621	321	131	0	0	0	0	0	0	0	0	0	1	621	321	131	1073	0	0	0
	SHOREWOOD P-3	2730	11/5/2008 1:03	1303	Precinct Tabulator	179	1109	206	1	0	1316	1482	1316	597	499	201	1297	596	499	220	0	0	0	0	0	0	0	0	-1	0	596	499	220	1315	0	0	0
	SHOREWOOD P-4	2735	11/5/2008 1:03	1274	Precinct Tabulator	116	1081	166	1	0	1248	1390	1248	737	356	151	1244	737	357	155	0	0	0	0	0	0	0	0	0	1	737	357	155	1249	0	1	0
	SHOREWOOD P-5	2740	11/4/2008 23:09	1194	Precinct Tabulator	119	961	220	4	0	1185	1313	1185	624	401	150	1175	621	400	160	0	0	0	0	0	0	0	0	-3	-1	621	400	160	1181	0	0	0
	SPRING PARK P-01	2755	11/4/2008 22:36	992	Precinct Tabulator	268	728	209	2	0	939	1260	939	457	328	136	921	458	328	154	0	0	0	0	0	0	0	0	1	0	458	328	154	940	0	1	0
	ST ANTHONY P-01	2765	11/4/2008 22:36	1474	Precinct Tabulator	192	1214	213	4	0	1431	1666	1431	569	656	190	1415	568	656	204	1	1	1	0	0	0	0	1	0	0	569	656	205	1430	0	0	0
	ST ANTHONY P-02	2770	11/4/2008 22:36	2429	Precinct Tabulator	200	1874	384	3	1	2262	2629	2262	934	991	314	2239	931	986	337	3	5	2	0	1	4	0	1	-1	0	933	991	338	2262	0	0	0
	ST BONIFACIUS P-01	2780	11/5/2008 1:03	1424	Precinct Tabulator	249	1257	104	0	0	1361	1673	1361	688	368	293	1349	688	368	305	0	0	0	0	0	0	0	0	0	0	688	368	305	1361	0	0	0
	ST LOUIS PARK W-1 P-01	2790	11/5/2008 1:23	2653	Precinct Tabulator	399	1947	499	27	0	2473	3052	2473	752	1402	286	2440	752	1402	319	0	0	0	0	0	0	0	0	0	0	752	1402	319	2473	0	0	0
	ST LOUIS PARK W-1 P-02	2795	11/4/2008 23:09	1625	Precinct Tabulator	286	1384	128	0	0	1512	1911	1512	515	709	277	1501	515	709	288	0	0	0	0	0	0	0	0	0	0	515	709	288	1512	0	0	0
	ST LOUIS PARK W-1 P-03	2800	11/4/2008 23:33	1359	Precinct Tabulator	310	1205	201	3	0	1409	1669	1409	426	772	204	1402	426	773	210	0	0	0	0	0	0	0	0	0	1	426	773	210	1409	0	0	0
	ST LOUIS PARK W-1 P-04	2805	11/4/2008 23:33	997	Precinct Tabulator	192	893	99	7	0	999	1189	999	320	517	153	990	319	517	162	1	0	1	0	0	0	0	0	0	0	320	517	162	999	0	0	0
	ST LOUIS PARK W-1 P-05	2810	11/4/2008 23:33	1194	Precinct Tabulator	209	870	223	8	1	1102	1403	1102	337	610	137	1084	337	610	155	0	0	0	0	0	0	0	0	0	0	337	610	155	1102	0	0	0
	ST LOUIS PARK W-2 P-06	2815	11/4/2008 23:33	1002	Precinct Tabulator	320	777	129	3	0	909	1322	909	262	512	117	891	262	509	134	1	3	0	1	2	0	0	1	1	-1	263	511	135	909	0	0	0
	ST LOUIS PARK W-2 P-07	2820	11/5/2008 2:08	3083	Precinct Tabulator	811	2198	525	6	0	2729	3894	2729	888	1478	329	2695	888	1476	360	2	2	1	1	0	1	0	0	2	-1	890	1477	360	2727	0	0	0
	ST LOUIS PARK W-2 P-08	2825	11/4/2008 23:33	1634	Precinct Tabulator	219	1336	211	8	1	1556	1853	1556	534	792	217	1543	534	792	230	1	0	1	0	0	0	0	0	1	0	535	792	230	1557	0	1	0
	ST LOUIS PARK W-2 P-09	2830	11/5/2008 1:03	2506	Precinct Tabulator	642	2205	252	2	0	2459	3148	2459	754	1309	377	2440	753	1309	394	1	0	0	1	0	0	0	0	0	0	754	1309	394	2457	0	0	0
	ST LOUIS PARK W-3 P-10	2835	11/5/2008 2:08	2339	Precinct Tabulator	378	1660	512	6	0	2178	2717	2178	621	1197	322	2140	622	1198	357	1	3	0	0	1	2	0	1	1	4	622	1201	358	2181	0	3	0
	ST LOUIS PARK W-3 P-11	2840	11/5/2008 1:03	1449	Precinct Tabulator	266	1222	163	2	0	1387	1715	1387	447	710	219	1376	448	711	229	0	2	0	0	0	2	0	0	1	3	448	713	229	1390	0	3	0
	ST LOUIS PARK W-3 P-12	2845	11/4/2008 23:33	1749	Precinct Tabulator	470	1449	162	1	0	1612	2219	1612	478	895	220	1593	475	894	239	4	8	0	2	0	2	0	1	-1	1	477	896	240	1613	0	1	0
	ST LOUIS PARK W-3 P-13	2850	11/4/2008 23:33	2172	Precinct Tabulator	467	1759	318	4	0	2081	2639	2081	629	1114	305	2048	628	1114	338	1	0	0	1	0	0	0	0	0	0	629	1114	338	2081	0	0	0
	ST LOUIS PARK W-4 P-14	2855	11/5/2008 1:03	1676	Precinct Tabulator	461	1445	184	1	0	1630	2137	1630	536	840	237	1613	537	839	253	1	0	0	1	0	0	0	0	2	-1	538	839	253	1630	0	0	0
	ST LOUIS PARK W-4 P-15	2860	11/5/2008 1:03	1570	Precinct Tabulator	265	1176	228	2	1	1407	1835	1407	430	784	164	1378	428	782	193	1	2	1	0	1	1	0	0	-1	0	429	784	193	1406	0	0	0
	ST LOUIS PARK W-4 P-16	2865	11/5/2008 1:03	2224	Precinct Tabulator	266	1687	334	6	0	2027	2490	2027	594	1145	273	2012	594	1144	286	0	1	0	0	1	0	0	0	0	0	594	1145	286	2025	0	0	0
	ST LOUIS PARK W-4 P-17	2870	11/4/2008 23:33	1628	Precinct Tabulator	444	1427	109	3	0	1539	2072	1539	474	802	239	1515	474	802	263	0	0	0	0	0	0	0	0	0	0	474	802	263	1539	0	0	0
	TONKA BAY P-01	2900	11/4/2008 21:16	1112	Precinct Tabulator	116	884	142	0	0	1026	1228	1026	580	300	143	1023	577	300	147	2	0	2	0	0	0	0	0	-1	0	579	300	147	1026	0	0	0
	WAYZATA P-01	2910	11/4/2008 22:03	2706	Precinct Tabulator	477	1912	590	7	0	2511	3183	2509	1357	841	298	2496	1355	836	313	2	5	2	0	4	0	0	1	0	-1	1357	840	314	2511	0	0	0
	WOODLAND P-01	2925	11/4/2008 23:09	371	Precinct Tabulator	34	255	89	2	0	346	405	346	220	74	47	341	220	73	52	0	1	0	0	0	1	0	0	0	0	220	74	52	346	0	0	0
	TOTAL	426		722777		133219	579610	84041	1591	147	665485	855996	665389	237694	329446	90206	657346	237118	328780	98085	700	874	529	65	477	359	55	82	21	171	237712	329616	98222	665550	0	244	0
HOUSTON	BLACK HAMMER TWP.	0005	11/4/2008 23:38	194	Precinct Tabulator	19	158	18	0	0	176	213	176	93	67	14	174	93	67	16	0	0	0	0	0	0	0	0	0	0	93	67	16	176	0	0	0
	BROWNSVILLE	0010	11/4/2008 23:38	357	Precinct Tabulator	34	277	21	0	0	298	391	298	108	149	35	292	108	149	41	0	0	0	0	0	0	0	0	0	0	108	149	41	298	0	0	0
	BROWNSVILLE TWP.	0015	11/4/2008 23:38	253	Precinct Tabulator	40	226	13	0	0	239	293	239	103	108	19	230	103	108	28	0	0	0	0	0	0	0	0	0	0	103	108	28	239	0	0	0
	CALEDONIA P-1	0020	11/4/2008 23:38	759	Precinct Tabulator	87	565	70	0	0	635	846	635	267	264	74	605	267	264	104	0	0	0	0	0	0	0	0	0	0	267	264	104	635	0	0	0
	CALEDONIA P-2	0025	11/4/2008 23:38	1014	Precinct Tabulator	128	782	79	0	0	861	1142	861	369	369	98	836	369	369	123	0	0	0	0	0	0	0	0	0	0	369	369	123	861	0	0	0
	CALEDONIA TWP.	0030	11/4/2008 23:38	387	Precinct Tabulator	39	321	34	0	0	355	426	355	181	134	35	350	181	134	39	1	0	0	0	0	0	1	0	0	0	181	134	40	355	0	0	0
	CROOKED CREEK TWP.	0035	11/4/2008 23:38	189	Precinct Tabulator	21	160	12	0	0	172	210	172	81	75	13	169	81	75	16	0	0	0	0	0	0	0	0	0	0	81	75	16	172	0	0	0
	EITZEN	0040	11/4/2008 23:38	159	Precinct Tabulator	10	132	4	0	0	136	169	136	71	51	9	131	71	51	14	0	0	0	0	0	0	0	0	0	0	71	51	14	136	0	0	0
	HOKAH	0045	11/4/2008 23:38	346	Precinct Tabulator	68	299	6	1	0	306	414	306	118	152	23	293	118	152	36	0	0	0	0	0	0	0	0	0	0	118	152	36	306	0	0	0
	HOKAH TWP.	0050	11/4/2008 23:38	355	Precinct Tabulator	34	303	12	0	0	315	389	315	134	139	29	302	134	139	42	0	0	0	0	0	0	0	0	0	0	134	139	42	315	0	0	0
	HOUSTON	0055	11/4/2008 23:38	620	Precinct Tabulator	97	493	42	0	0	535	717	535	241	197	79	517	241	197	96	0	1	0	1	0	0	0	0	1	0	242	197	96	535	0	0	0
	HOUSTON TWP.	0060	11/4/2008 23:38	280	Precinct Tabulator	30	234	10	0	0	244	310	244	106	95	40	241	106	95	43	0	0	0	0	0	0	0	0	0	0	106	95	43	244	0	0	0
	JEFFERSON TWP.	0065	11/4/2008 23:38	72	Precinct Tabulator	7	61	2	0	0	63	79	63	35	19	8	62	35	19	9	0	0	0	0	0	0	0	0	0	0	35	19	9	63	0	0	0
	LA CRESCENT P-1	0070	11/4/2008 23:38	1578	Precinct Tabulator	246	1328	119	0	0	1445	1824	1447	754	539	101	1394	752	539	151	0	1	0	0	0	1	0	0	-2	1	752	540	151	1443	0	0	0
	LA CRESCENT P-2	0075	11/4/2008 23:38	1193	Precinct Tabulator	193	951	101	0	0	1052	1386	1052	394	548	82	1024	394	548	110	0	0	0	0	0	0	0	0	0	0	394	548	110	1052	0	0	0
	LA CRESCENT P-3	0076	11/4/2008 23:38	419	Precinct Tabulator	130	388	38	4	0	430	549	430	186	195	41	422	186	195	49	0	0	0	0	0	0	0	0	0	0	186	195	49	430	0	0	0
	LA CRESCENT TWP.	0080	11/4/2008 23:38	985	Precinct Tabulator	95	853	54	0	0	907	1080	907	490	324	76	890	490	324	93	0	0	0	0	0	0	0	0	0	0	490	324	93	907	0	0	0
	MAYVILLE TWP.	0085	11/4/2008 23:38	256	Precinct Tabulator	16	199	14	0	0	213	272	213	103	83	23	209	103	83	27	0	0	0	0	0	0	0	0	0	0	103	83	27	213	0	0	0
	MONEY CREEK TWP.	0090	11/4/2008 23:38	387	Precinct Tabulator	42	292	17	0	0	309	429	309	148	118	32	298	148	118	43	0	0	0	0	0	0	0	0	0	0	148	118	43	309	0	0	0
	MOUND PRAIRIE TWP.	0095	11/4/2008 23:38	409	Precinct Tabulator	45	37	0	0	0	359	454	37	157	157	41	355	157	157	45	0	0	0	0	0	0	0	0	0	0	157	157	45	359	0	0	0
	SHELDON TWP.	0100	11/4/2008 23:38	188	Precinct Tabulator	17	150	4	0	0	154	205	154	75	60	17	152	75	60	19	0	0	0	0	0	0	0	0	0	0	75	60	19	154	0	0	0
	SPRING GROVE	0105	11/4/2008 23:38	781	Precinct Tabulator	94	636	53	0	0	689	875	689	258	346	79	683	258	346	85	0	0	0	0	0	0	0	0	0	0	258	346	85	689	0	0	0
	SPRING GROVE TWP.	0110	11/4/2008 23:38	286	Precinct Tabulator	14	232	13	0	0	245	300	245	128	97	17	242	128	97	20	0	0	0	0	0	0	0	0	0	0	128	97	20	245	0	0	0
	UNION TWP.	0115	11/4/2008 23:38	209	Precinct Tabulator	18	187	17	2	0	206	227	206	123	67	11	201	123	67	16	0	0	0	0	0	0	0	0	0	0	123	67	16	206	0	0	0
	WILMINGTON TWP.	0120	11/4/2008 23:38	275	Precinct Tabulator	23	233	25	0	0	258	298	258	138	102	17	257	138	102	18	0	0	0	0	0	0	0	0	0	0	138	102	18	258	0	0	0
	WINNEBAGO TWP.	0125	11/4/2008 23:38	161	Precinct Tabulator	11	129	14	1	0	144	172	144	71	55	13	139	71	55	18	0	0	0	0	0	0	0	0	0	0	71	55	18	144	0	0	0
	YUCATAN TWP.	0130	11/4/2008 23:38	252	Precinct Tabulator	17	192	15	0	0	207	269	207	96	86	24	206	96	86	25	0	0	0	0	0	0	0	0	0	0	96	86	25	207	0	0	0
	TOTAL	27		12364		1575	9818	807	8	0	10953	13939	10633	5028	4596	1050	10674	5026	4596	1326	1	2	0	1	0	1	1	0	-1	1	5027	4597	1327	10951	0	0	0
HUBBARD	AKELEY	0005	11/4/2008 22:18	258	Precinct Tabulator	32	192	17	0	0	209	290	209	76	89	41	206	76	89	44	0	0	0	0	0	0	0	0	0	0	76	89	44	209	0	0	0
	AKELEY TWP.	0010	11/4/2008 22:18	361	Precinct Tabulator	41	309	16	0	0	325	402	325	149	131	44	324	149	131	45	0	0	0	0	0	0	0	0	0	0	149	131	45	325	0	0	0
	ARAGO TWP.	0015	11/4/2008 23:09	437	Precinct Tabulator	35	330	62	0	0	392	472	392	204	128	57	389	204	128	60	0	0	0	0	0	0	0	0	0	0	204	128	60	392	0	0	0
	BADOURA TWP.	0020	11/4/2008 22:18	87	Precinct Tabulator	4	69	4	0	0	73	91	73	22	34	17	73	22	34	17	0	0	0	0	0	0	0	0	0	0	22	34	17	73	0	0	0
	CLAY TWP.	0022	11/4/2008 23:33	73	Precinct Tabulator	3	41	20	0	0	61	76	61	34	19	8	61	34	19	8	0	0	0	0	0	0	0	0	0	0	34	19	8	61	0	0	0
	CLOVER TWP.	0025	11/4/2008 21:29	117	Precinct Tabulator	12	90	13	0	0	103	129	103	51	38	14	103	51	38	14	0	0	0	0	0	0	0	0	0	0	51	38	14	103	0	0	0
	CROW WING LAKE TWP.	0030	11/4/2008 21:29	262	Precinct Tabulator	21	170	50	0	0	220	283	220	100	77	42	219	100	77	43	0	0	0	0	0	0	0	0	0	0	100	77	43	220	0	0	0
	FARDEN TWP.	0035	11/4/2008 22:52	592	Precinct Tabulator	126	547	25	1	0	573	718	573	266	206	94	566	266	206	101	0	0	0	0	0	0	0	0	0	0	266	206	101	573	0	0	0
	FERN TWP.	0040	11/4/2008 22:36	152	Precinct Tabulator	18	132	6	0	0	138	170	138	68	53	16	137	68	53	16	0	0	0	0	0	0	0	0	0	0	68	53	16	137	0	0	0
	GUTHRIE TWP.	0045	11/4/2008 23:09	314	Precinct Tabulator	69	286	21	0	0	307	383	307	168	95	42	305	168	95	44	0	0	0	0	0	0	0	0	0	0	168	95	44	307	0	0	0
	HART LAKE TWP.	0050	11/4/2008 22:36	307	Precinct Tabulator	33	253	15	0	0	268	340	268	125	104	37	266	125	104	39	0	0	0	0	0	0	0	0	0	0	125	104	39	268	0	0	0
	HELGA TWP.	0055	11/4/2008 23:09	845	Precinct Tabulator	169	798	37	1	0	836	1014	836	417	305	106	828	417	305	114	0	0	0	0	0	0	0	0	0	0	417	305	114	836	0	0	0
	HENDRICKSON TWP.	0060	11/4/2008 22:52	160	Precinct Tabulator	33	143	16	0	0	159	193	159	86	46	25	157	86	46	27	0	0	0	0	0	0	0	0	0	0	86	46	27	159	0	0	0
	HENRIETTA TWP.	0065	11/4/2008 23:33	1093	Precinct Tabulator	127	856	125	0	0	981	1220	981	535	287	149	971	535	287	160	0	0	0	0	0	0	0	0	0	0	535	287	160	982	0	1	0
	HUBBARD TWP.	0070	11/4/2008 21:29	506	Precinct Tabulator	76	400	63	0	0	463	582	463	248	143	67	458	248	143	72	0	0	0	0	0	0	0	0	0	0	248	143	72	463	0	0	0
	LAKE ALICE TWP.	0075	11/5/2008 0:08	51	Precinct Tabulator	11	45	4	0	0	49	62	49	21	24	4	49	21	24	4	0	0	0	0	0	0	0	0	0	0	21	24	4	49	0	0	0
	LAKE EMMA TWP.	0080	11/4/2008 23:33	800	Precinct Tabulator	51	589	137	1	0	727	851	727	370	254	94	718	370	254	103	0	0	0	0	0	0	0	0	0	0	370	254	103	727	0	0	0
	LAKE GEORGE TWP.	0085	11/5/2008 0:08	267	Precinct Tabulator	40	228	16	0	0	244	307	244	118	87	34	239	118	87	39	0	0	0	0	0	0	0	0	0	0	118	87	39	244	0	0	0
	LAKE HATTIE TWP.	0090	11/4/2008 22:18	121	Precinct Tabulator	15	101	8	0	0	109	136	109	63	25	20	108	63	25	21	0	0	0	0	0	0	0	0	0	0	63	25	21	109	0	0	0
	LAKEPORT TWP.	0095	11/4/2008 22:52	555	Precinct Tabulator	76	461	50	1	0	512	631	512	193	237	77	507	193	236	82	0	1	0	0	0	1	0	0	0	0	193	237	82	512	0	0	0
	LA PORTE	0100	11/4/2008 22:52	87	Precinct Tabulator	16	71	3	0	0	74	103	74	40	21	11	72	40	21	13	0	0	0	0	0	0	0	0	0	0	40	21	13	74	0	0	0
	MANTRAP TWP.	0105	11/4/2008 22:18	382	Precinct Tabulator	26	282	46	0	0	328	408	328	142	134	51	327	142	134	52	0	0	0	0	0	0	0	0	0	0	142	134	52	328	0	0	0
	NEVIS	0110	11/4/2008 22:36	256	Precinct Tabulator	35	195	15	0	0	210	291	210	86	82	40	208	86	82	42	0	0	0	0	0	0	0	0	0	0	86	82	42	210	0	0	0
	NEVIS TWP.	0115	11/4/2008 22:36	767	Precinct Tabulator	67	563	100	1	0	664	834	664	325	215	115	655	326	215	123	0	0	0	0	0	0	0	0	1	0	326	215	123	664	0	0	0
	PARK RAPIDS P-1	0120	11/5/2008 0:08	933	Precinct Tabulator	197	657	124	1	0	782	1130	782	381	250	126	757	381	250	151	0	0	0	0	0	0	0	0	0	0	381	250	151	782	0	0	0
	PARK RAPIDS P-2	0122	11/5/2008 0:08	1073	Precinct Tabulator	200	797	147	0	0	944	1273	944	468	301	164	933	467	300	173	0	0	0	0	0	0	0	0	-1	-1	467	300	173	940	0	0	0
	ROCKWOOD TWP.	0125	11/4/2008 22:18	303	Precinct Tabulator	37	270	20	0	0	290	340	290	161	85	42	288	161	85	44	0	0	0	0	0	0	0	0	0	0	161	85	44	290	0	0	0
	SCHOOLCRAFT TWP.	0130	11/4/2008 22:18	76	Precinct Tabulator	5	67	8	0	0	75	81	75	39	27	7	73	39	27	9	0	0	0	0	0	0	0	0	0	0	39	27	9	75	0	0	0
	STEAMBOAT RIVER TWP.	0135	11/4/2008 22:52	100	Precinct Tabulator	8	75	13	0	0	88	108	88	37	37	14	88	37	37	14	0	0	0	0	0	0	0	0	0	0	37	37	14	88	0	0	0
	STRAIGHT RIVER TWP.	0140	11/4/2008 23:09	449	Precinct Tabulator	43	351	37	2	0	390	492	390	194	133	62	389	194	133	63	0	0	0	0	0	0	0	0	0	0	194	133	63	390	0	0	0
	THORPE TWP.	0145	11/4/2008 22:18	40	Precinct Tabulator	3	31	7	0	0	38	43	38	17	17	4	38	17	17	4	0	0	0	0	0	0	0	0	0	0	17	17	4	38	0	0	0
	TODD TWP. P-1	0150	11/5/2008 0:38	846	Precinct Tabulator	93	664	100	0	0	764	939	764	420	215	122	757	420	213	129	0	0	0	0	0	0	0	0	0	-2	420	213	129	762	0	0	0
	TODD TWP. P-2	0152	11/5/2008 0:38	44	Precinct Tabulator	5	38	5	0	0	43	49	43	21	15	6	42	21	15	7	0	0	0	0	0	0	0	0	0	0	21	15	7	43	0	0	0
	WHITE OAK TWP.	0155	11/4/2008 22:18	295	Precinct Tabulator	34	234	33	0	0	267	329	267	106	113	45	264	106	113	48	0	0	0	0	0	0	0	0	0	0	106	113	48	267	0	0	0
	TOTAL	34		13009		1761	10335	1363	8	0	11706	14770	11706	5751	4027	1797	11575	5751	4023	1925	0	1	0	0	0	1	0	0	0	-3	5751	4024	1925	11700	0	1	0
ISANTI	ATHENS TWP	0005	11/4/2008 23:28	1348	Precinct Tabulator	209	1186	61	0	0	1247	1557	1247	579	394	263	1236	579	394	274	0	0	0	0	0	0	0	0	0	0	579	394	274	1247	0	0	0
	BRADFORD TWP	0010	11/4/2008 21:50	2061	Precinct Tabulator	294	1805	103	0	0	1908	2355	1908	860	648	385	1893	859	648	397	1	0	1	0	0	0	0	0	0	0	860	648	397	1905	0	0	0
	BRAHAM CITY	0015	11/4/2008 23:09	852	Precinct Tabulator	268	818	28	0	0	846	1120	846	396	283	158	837	396	281	167	0	2	0	0	0	2	0	0	0	0	396	283	167	846	0	0	0
	CAMBRIDGE WEST - P1	0020	11/4/2008 23:48	2572	Precinct Tabulator	424	1996	321	0	0	2317	2996	2317	1116	827	342	2285	1114	827	367	2	0	2	0	0	0	0	0	0	0	1116	827	367	2310	0	0	0
	CAMBRIDGE EAST - P2	0022	11/5/2008 0:23	1546	Precinct Tabulator	512	1441	102	0	0	1543	2058	1543	648	539	337	1524	648	539	356	0	0	0	0	0	0	0	0	0	0	648	539	356	1543	0	0	0
	CAMBRIDGE TWP	0025	11/4/2008 23:28	1582	Precinct Tabulator	184	1347	94	1	1	1443	1766	1443	667	512	254	1433	667	512	262	1	0	0	1	0	0	0	0	1	0	668	512	262	1442	0	0	0
	DALBO TWP	0030	11/4/2008 22:36	441	Precinct Tabulator	76	395	13	1	0	409	517	409	204	100	101	405	204	100	105	0	0	0	0	0	0	0	0	0	0	204	100	105	409	0	0	0
	ISANTI CITY	0035	11/5/2008 1:08	2107	Precinct Tabulator	765	2082	111	0	0	2193	2872	2193	955	793	422	2170	955	793	445	0	0	0	0	0	0	0	0	0	0	955	793	445	2193	0	0	0
	ISANTI TWP	0040	11/4/2008 22:52	1432	Precinct Tabulator	218	1238	85	1	0	1324	1650	1324	697	386	237	1320	695	386	240	2	1	2	0	0	1	0	0	0	1	697	387	240	1324	0	0	0
	MAPLE RIDGE TWP	0045	11/4/2008 22:18	499	Precinct Tabulator	64	430	19	0	0	449	563	449	203	137	105	445	203	137	109	0	0	0	0	0	0	0	0	0	0	203	137	109	449	0	0	0
	NORTH BRANCH TWP	0050	11/5/2008 0:33	1069	Precinct Tabulator	128	962	51	0	0	1013	1197	1013	486	344	178	1008	485	344	183	1	0	1	0	0	0	0	0	0	0	486	344	183	1013	0	0	0
	OXFORD TWP	0055	11/4/2008 23:09	552	Precinct Tabulator	87	500	29	0	0	529	639	529	267	148	108	523	267	148	114	0	0	0	0	0	0	0	0	0	0	267	148	114	529	0	0	0
	SAINT FRANCIS P-3	0057	11/4/2008 21:50	0	Precinct Tabulator	0	0	0	0	0	0	0	0	0	0	0	0	0	0	0	0	0	0	0	0	0	0	0	0	0	0	0	0	0	0	0	0
	SPENCER BROOK TWP	0060	11/5/2008 0:43	1003	Precinct Tabulator	141	871	45	0	0	916	1144	916	489	241	174	904	490	241	185	1	0	1	0	0	0	0	0	2	0	491	241	185	917	0	1	0
	SPRINGVALE TWP	0065	11/4/2008 22:36	955	Precinct Tabulator	116	827	44	0	0	871	1071	871	434	270	160	864	434	269	167	0	1	0	0	1	0	0	0	0	0	434	270	167	871	0	0	0
	STANCHFIELD TWP	0070	11/4/2008 21:29	729	Precinct Tabulator	120	674	32	1	0	707	849	707	345	222	135	702	345	222	140	0	0	0	0	0	0	0	0	0	0	345	222	140	707	0	0	0
	STANFORD TWP	0075	11/4/2008 22:23	1433	Precinct Tabulator	169	1236	88	0	1	1325	1602	1325	706	343	264	1313	705	343	276	0	0	0	0	0	0	0	0	-1	0	705	343	276	1324	0	0	0
	WYANETT TWP	0080	11/5/2008 0:13	1150	Precinct Tabulator	171	1004	78	0	0	1082	1321	1082	510	368	198	1076	508	368	204	2	1	2	0	1	0	0	0	0	1	510	369	204	1083	0	1	0
	TOTAL	18		21331		3946	18812	1304	4	2	20122	25277	20122	9562	6555	3821	19938	9554	6552	3991	10	5	9	1	2	3	0	0	2	2	9564	6557	3991	20112	0	2	0
ITASCA	ALVWOOD TWP	0005	11/5/2008 0:33	29	Precinct Tabulator	3	22	0	0	0	22	32	22	11	9	2	22	11	9	2	0	0	0	0	0	0	0	0	0	0	11	9	2	22	0	0	0
	ARBO TWP	0010	11/5/2008 1:33	555	Precinct Tabulator	55	436	60	0	0	496	610	496	203	215	75	493	203	215	78	0	0	0	0	0	0	0	0	0	0	203	215	78	496	0	0	0
	ARDENHURST TWP	0015	11/4/2008 22:52	116	Precinct Tabulator	3	101	0	0	0	101	119	101	53	32	16	101	53	32	16	0	0	0	0	0	0	0	0	0	0	53	32	16	101	0	0	0
	BALL CLUB PREC	0020	11/5/2008 1:33	303	Precinct Tabulator	12	190	0	0	0	190	315	190	59	114	15	188	59	114	17	0	0	0	0	0	0	0	0	0	0	59	114	17	190	0	0	0
	BALSAM TWP	0025	11/5/2008 1:18	401	Precinct Tabulator	31	310	45	0	0	355	432	355	148	163	40	351	147	163	44	0	0	0	0	0	0	0	0	-1	0	147	163	44	354	0	0	0
	COHASSET	0030	11/5/2008 3:18	1681	Precinct Tabulator	214	1441	145	0	0	1586	1895	1586	771	566	232	1569	771	566	249	0	0	0	0	0	0	0	0	0	0	771	566	249	1586	0	0	0
	BASS LAKE PREC	0035	11/4/2008 23:28	750	Precinct Tabulator	52	707	4	0	0	711	802	711	306	264	130	700	305	263	141	1	1	1	0	1	0	0	0	0	0	306	264	141	711	0	0	0
	BEARVILLE TWP	0040	11/5/2008 0:33	132	Precinct Tabulator	2	119	0	0	0	119	134	119	28	66	23	117	28	66	25	0	0	0	0	0	0	0	0	0	0	28	66	25	119	0	0	0
	BIGFORK	0045	11/4/2008 22:52	218	Precinct Tabulator	16	194	0	0	0	194	234	194	66	79	45	190	66	78	49	0	1	0	0	0	1	0	0	0	0	66	79	49	194	0	0	0
	BIGFORK TWP	0050	11/4/2008 23:28	170	Precinct Tabulator	8	152	0	0	0	152	178	152	64	56	29	149	64	56	32	0	0	0	0	0	0	0	0	0	0	64	56	32	152	0	0	0
	BLACKBERRY TWP	0055	11/4/2008 22:03	515	Precinct Tabulator	61	462	26	1	0	489	576	489	230	191	66	487	230	191	67	0	0	0	0	0	0	0	0	0	0	230	191	67	488	0	0	0
	BOVEY	0060	11/4/2008 23:28	409	Precinct Tabulator	89	369	22	0	0	391	498	391	72	267	42	381	72	267	52	0	0	0	0	0	0	0	0	0	0	72	267	52	391	0	0	0
	BOWSTRING TWP	0065	11/5/2008 0:33	150	Precinct Tabulator	10	139	0	0	0	139	160	139	48	68	21	137	48	68	23	0	0	0	0	0	0	0	0	0	0	48	68	23	139	0	0	0
	NORTH UNORGANIZED PREC	0070	11/5/2008 0:03	328	Precinct Tabulator	15	308	1	0	0	308	343	309	133	116	50	299	133	116	59	0	0	0	0	0	0	0	0	0	0	133	116	59	308	0	0	0
	CALUMET	0074	11/5/2008 0:33	190	Precinct Tabulator	35	170	10	0	0	180	225	180	38	127	14	179	38	127	15	0	0	0	0	0	0	0	0	0	0	38	127	15	180	0	0	0
	CARPENTER TWP	0076	11/5/2008 0:33	129	Precinct Tabulator	9	118	0	0	0	118	138	118	44	48	23	115	44	48	26	0	0	0	0	0	0	0	0	0	0	44	48	26	118	0	0	0
	COLERAINE	0085	11/5/2008 0:03	760	Precinct Tabulator	95	628	47	0	0	675	855	675	201	394	70	665	202	394	79	0	0	0	0	0	0	0	0	1	0	202	394	79	675	0	0	0
	DEER LAKE PREC	0090	11/5/2008 1:18	436	Precinct Tabulator	29	423	0	0	0	423	465	423	190	154	76	420	190	154	79	0	0	0	0	0	0	0	0	0	0	190	154	79	423	0	0	0
	DEER RIVER	0095	11/5/2008 0:33	486	Precinct Tabulator	80	380	37	0	0	417	566	417	156	200	61	417	156	200	61	0	0	0	0	0	0	0	0	0	0	156	200	61	417	0	0	0
	DEER RIVER TWP	0100	11/5/2008 0:03	420	Precinct Tabulator	38	339	26	0	0	365	458	365	160	141	64	365	160	141	64	0	0	0	0	0	0	0	0	0	0	160	141	64	365	0	0	0
	EFFIE	0110	11/4/2008 22:52	50	Precinct Tabulator	15	52	0	0	0	52	65	52	16	15	20	51	16	15	21	0	0	0	0	0	0	0	0	0	0	16	15	21	52	0	0	0
	FEELEY TWP	0120	11/4/2008 23:28	213	Precinct Tabulator	18	172	24	0	0	197	231	196	68	101	26	195	68	101	28	0	0	0	0	0	0	0	0	0	0	68	101	28	197	0	0	0
	GOOD HOPE TWP	0125	11/5/2008 1:33	60	Precinct Tabulator	5	55	0	0	0	55	65	55	26	18	11	55	26	18	11	0	0	0	0	0	0	0	0	0	0	26	18	11	55	0	0	0
	GOODLAND TWP	0130	11/4/2008 23:28	357	Precinct Tabulator	39	297	31	0	0	328	396	328	124	154	48	326	124	154	49	1	0	0	0	0	0	1	0	0	0	124	154	50	328	0	0	0
	GRAN PREC	0135	11/5/2008 2:03	216	Precinct Tabulator	7	196	1	0	0	197	223	197	49	111	35	195	49	111	37	0	0	0	0	0	0	0	0	0	0	49	111	37	197	0	0	0
	GRAND RAPIDS P-1	0140	11/5/2008 4:03	1052	Precinct Tabulator	186	834	82	0	0	916	1238	916	323	444	142	909	323	444	149	0	0	0	0	0	0	0	0	0	0	323	444	149	916	0	0	0
	GRAND RAPIDS P-2	0145	11/4/2008 23:28	450	Precinct Tabulator	120	377	40	0	0	417	570	417	166	197	50	413	165	197	54	1	0	0	1	0	0	0	0	0	0	166	197	54	417	0	0	0
	GRAND RAPIDS P-3	0151	11/5/2008 4:48	1095	Precinct Tabulator	211	862	127	0	0	989	1306	989	355	502	121	978	355	502	132	0	0	0	0	0	0	0	0	0	0	355	502	132	989	0	0	0
	GRAND RAPIDS TWP - 8	0152	11/5/2008 4:48	372	Precinct Tabulator	98	359	22	0	0	381	470	381	149	186	40	375	149	186	46	0	0	0	0	0	0	0	0	0	0	149	186	46	381	0	0	0
	GRAND RAPIDS P-4	0155	11/5/2008 4:48	1856	Precinct Tabulator	257	1466	264	0	0	1730	2113	1730	727	733	247	1707	726	732	270	1	1	1	0	0	1	0	0	0	0	727	733	270	1730	0	0	0
	GRAND RAPIDS P-5	0161	11/5/2008 4:03	1148	Precinct Tabulator	157	866	138	0	0	1004	1305	1004	365	489	135	989	363	487	150	0	2	0	0	0	1	0	1	-2	-1	363	488	151	1002	0	0	0
	GRAND RAPIDS TWP - 9	0162	11/5/2008 4:03	23	Precinct Tabulator	3	20	1	0	0	21	26	21	10	9	2	21	10	9	2	0	0	0	0	0	0	0	0	0	0	10	9	2	21	0	0	0
	GRAND RAPIDS TWP - 10	0165	11/5/2008 2:48	216	Precinct Tabulator	35	177	22	0	0	199	251	199	80	85	30	195	80	85	34	0	0	0	0	0	0	0	0	0	0	80	85	34	199	0	0	0
	GRAND RAPIDS TWP- 7	0170	11/5/2008 4:48	198	Precinct Tabulator	52	174	12	0	0	186	250	186	56	96	33	185	56	96	34	0	0	0	0	0	0	0	0	0	0	56	96	34	186	0	0	0
	GRATTAN TWP	0175	11/5/2008 1:33	31	Precinct Tabulator	0	25	0	0	0	25	31	25	20	3	2	25	20	3	2	0	0	0	0	0	0	0	0	0	0	20	3	2	25	0	0	0
	GREENWAY TWP P-1	0184	11/5/2008 2:23	166	Precinct Tabulator	6	122	13	0	0	135	172	135	30	92	12	134	30	92	13	0	0	0	0	0	0	0	0	0	0	30	92	13	135	0	0	0
	GREENWAY TWP P-2	0189	11/5/2008 0:33	11	Precinct Tabulator	1	8	0	0	0	8	12	8	5	3	0	8	5	3	0	0	0	0	0	0	0	0	0	0	0	5	3	0	8	0	0	0
	GREENWAY TWP P-3	0195	11/5/2008 0:33	429	Precinct Tabulator	37	356	27	0	0	383	466	383	112	218	52	382	112	216	54	0	0	0	0	0	0	0	0	0	0	112	216	54	382	0	0	0
	HARRIS TWP	0200	11/5/2008 1:18	2115	Precinct Tabulator	238	1745	182	1	0	1928	2353	1928	886	769	253	1908	886	769	274	0	0	0	0	0	0	0	0	0	0	886	769	274	1929	0	1	0
	INGER PREC	0205	11/5/2008 1:18	181	Precinct Tabulator	5	112	0	0	0	112	186	112	32	66	14	112	32	66	14	0	0	0	0	0	0	0	0	0	0	32	66	14	112	0	0	0
	IRON RANGE TWP	0209	11/5/2008 0:03	175	Precinct Tabulator	18	141	18	0	0	159	193	159	54	79	25	158	54	79	26	0	0	0	0	0	0	0	0	0	0	54	79	26	159	0	0	0
	KEEWATIN	0215	11/5/2008 0:03	666	Precinct Tabulator	97	577	30	0	0	607	763	607	105	432	61	598	105	433	69	0	0	0	0	0	0	0	0	0	1	105	433	69	607	0	0	0
	KINGHURST TWP	0220	11/5/2008 1:33	72	Precinct Tabulator	3	65	0	0	0	65	75	65	31	19	15	65	31	19	15	0	0	0	0	0	0	0	0	0	0	31	19	15	65	0	0	0
	LAKE JESSIE TWP	0225	11/5/2008 0:03	187	Precinct Tabulator	18	157	13	0	1	171	205	171	63	77	30	170	63	77	31	0	0	0	0	0	0	0	0	0	0	63	77	31	171	0	0	0
	LAPRAIRIE - 6	0227	11/5/2008 2:48	356	Precinct Tabulator	40	246	18	0	0	304	396	264	118	147	38	303	118	147	39	0	0	0	0	0	0	0	0	0	0	118	147	39	304	0	0	0
	LAWRENCE TWP	0230	11/4/2008 22:52	324	Precinct Tabulator	18	242	30	0	0	272	342	272	67	170	32	269	67	170	35	0	0	0	0	0	0	0	0	0	0	67	170	35	272	0	0	0
	LIBERTY TWP	0235	11/5/2008 2:03	35	Precinct Tabulator	2	29	0	0	0	29	37	29	16	10	3	29	16	10	3	0	0	0	0	0	0	0	0	0	0	16	10	3	29	0	0	0
	LONE PINE TWP	0240	11/5/2008 0:03	312	Precinct Tabulator	34	272	32	0	0	304	346	304	107	163	33	303	107	163	34	0	0	0	0	0	0	0	0	0	0	107	163	34	304	0	0	0
	GRAVE LAKE PREC	0244	11/5/2008 1:33	81	Precinct Tabulator	5	80	0	0	0	80	86	80	32	30	17	79	32	30	18	0	0	0	0	0	0	0	0	0	0	32	30	18	80	0	0	0
	LONG LAKE PREC	0245	11/5/2008 1:18	168	Precinct Tabulator	7	162	0	0	0	162	175	162	56	74	30	160	56	74	32	0	0	0	0	0	0	0	0	0	0	56	74	32	162	0	0	0
	MARBLE	0247	11/5/2008 2:23	372	Precinct Tabulator	54	312	12	0	0	324	426	324	51	241	27	319	51	241	32	0	0	0	0	0	0	0	0	0	0	51	241	32	324	0	0	0
	MARCELL TWP	0249	11/4/2008 22:52	321	Precinct Tabulator	21	233	49	0	0	282	342	282	137	106	35	278	137	106	39	0	0	0	0	0	0	0	0	0	0	137	106	39	282	0	0	0
	MAX TWP	0255	11/5/2008 2:03	69	Precinct Tabulator	2	53	0	0	0	53	71	53	17	17	14	48	17	18	18	0	0	0	0	0	0	0	0	0	1	17	18	18	53	0	0	0
	MCLEOD PREC	0260	11/5/2008 0:03	380	Precinct Tabulator	27	366	3	0	1	370	407	370	107	210	51	368	107	210	52	0	0	0	0	0	0	0	0	0	0	107	210	52	369	0	0	0
	MOOSE PARK TWP	0265	11/5/2008 1:18	37	Precinct Tabulator	2	33	0	0	0	33	39	33	23	6	2	31	23	6	4	0	0	0	0	0	0	0	0	0	0	23	6	4	33	0	0	0
	MORSE TWP	0270	11/4/2008 22:52	320	Precinct Tabulator	62	300	14	0	0	314	382	314	148	117	46	311	148	117	49	0	0	0	0	0	0	0	0	0	0	148	117	49	314	0	0	0
	NASHWAUK P-2	0280	11/4/2008 22:52	623	Precinct Tabulator	92	520	51	0	0	571	715	571	108	406	52	566	108	406	57	0	0	0	0	0	0	0	0	0	0	108	406	57	571	0	0	0
	NASHWAUK TWP	0285	11/5/2008 1:18	476	Precinct Tabulator	55	403	37	0	0	440	531	440	115	268	49	432	115	268	57	0	0	0	0	0	0	0	0	0	0	115	268	57	440	0	0	0
	NORE TWP	0290	11/5/2008 0:03	24	Precinct Tabulator	1	22	0	0	0	22	25	22	8	10	4	22	8	10	4	0	0	0	0	0	0	0	0	0	0	8	10	4	22	0	0	0
	OTENEAGEN TWP	0295	11/4/2008 23:28	168	Precinct Tabulator	19	145	3	0	0	148	187	148	70	53	24	147	70	53	25	0	0	0	0	0	0	0	0	0	0	70	53	25	148	0	0	0
	POMROY TWP	0300	11/4/2008 23:28	13	Precinct Tabulator	0	13	0	0	0	13	13	13	7	1	5	13	7	1	5	0	0	0	0	0	0	0	0	0	0	7	1	5	13	0	0	0
	SAGO TWP	0305	11/4/2008 22:52	112	Precinct Tabulator	11	104	0	0	0	104	123	104	31	45	27	103	31	45	28	0	0	0	0	0	0	0	0	0	0	31	45	28	104	0	0	0
	SAND LAKE TWP	0310	11/5/2008 2:23	117	Precinct Tabulator	2	106	0	0	0	106	119	106	53	36	17	106	53	36	17	0	0	0	0	0	0	0	0	0	0	53	36	17	106	0	0	0
	SPANG TWP	0320	11/4/2008 23:28	162	Precinct Tabulator	10	147	1	0	0	148	172	148	66	50	30	146	66	50	32	0	0	0	0	0	0	0	0	0	0	66	50	32	148	0	0	0
	SPLITHAND TWP	0327	11/5/2008 1:18	149	Precinct Tabulator	11	133	0	0	0	133	160	133	53	57	23	133	53	57	23	0	0	0	0	0	0	0	0	0	0	53	57	23	133	0	0	0
	SQUAW LAKE	0330	11/5/2008 0:33	40	Precinct Tabulator	5	32	0	0	0	32	45	32	9	19	4	32	9	19	4	0	0	0	0	0	0	0	0	0	0	9	19	4	32	0	0	0
	STOKES TWP	0335	11/5/2008 1:18	157	Precinct Tabulator	3	140	0	0	0	140	160	140	58	52	26	136	58	52	30	0	0	0	0	0	0	0	0	0	0	58	52	30	140	0	0	0
	TACONITE	0339	11/5/2008 0:03	237	Precinct Tabulator	26	199	2	0	0	201	263	201	38	135	24	197	38	135	28	0	0	0	0	0	0	0	0	0	0	38	135	28	201	0	0	0
	SUGAR LAKE PREC	0340	11/5/2008 0:03	642	Precinct Tabulator	68	626	0	1	0	628	710	628	296	231	96	623	296	231	101	0	0	0	0	0	0	0	0	0	0	296	231	101	628	0	0	0
	THIRD RIVER TWP	0345	11/4/2008 21:50	43	Precinct Tabulator	1	39	0	0	0	39	44	39	16	16	6	38	16	16	7	0	0	0	0	0	0	0	0	0	0	16	16	7	39	0	0	0
	TROUT LAKE TWP	0350	11/5/2008 1:18	695	Precinct Tabulator	67	580	55	0	0	635	762	635	234	321	77	632	235	322	80	0	0	0	0	0	0	0	0	1	1	235	322	80	637	0	2	0
	WABANA TWP	0355	11/4/2008 22:36	359	Precinct Tabulator	34	301	36	2	0	339	393	339	153	140	43	336	153	140	46	0	0	0	0	0	0	0	0	0	0	153	140	46	339	0	0	0
	WARBA	0360	11/5/2008 2:03	84	Precinct Tabulator	8	80	0	0	0	80	92	80	15	41	24	80	15	41	24	0	0	0	0	0	0	0	0	0	0	15	41	24	80	0	0	0
	WAWINA TWP	0365	11/5/2008 0:03	43	Precinct Tabulator	4	34	0	0	0	34	47	34	10	18	5	33	10	18	6	0	0	0	0	0	0	0	0	0	0	10	18	6	34	0	0	0
	WELLERS-MCCORMICK PREC	0370	11/5/2008 1:18	206	Precinct Tabulator	24	204	0	0	0	204	230	204	100	74	29	203	100	74	30	0	0	0	0	0	0	0	0	0	0	100	74	30	204	0	0	0
	WILDWOOD TWP	0372	11/5/2008 2:23	94	Precinct Tabulator	13	91	0	0	0	91	107	91	31	43	15	89	31	43	17	0	0	0	0	0	0	0	0	0	0	31	43	17	91	0	0	0
	WINNIBIGOSHISH PREC	0375	11/5/2008 1:18	119	Precinct Tabulator	10	82	0	0	0	82	129	82	35	33	14	82	35	33	14	0	0	0	0	0	0	0	0	0	0	35	33	14	82	0	0	0
	WIRT TWP	0380	11/5/2008 0:33	69	Precinct Tabulator	1	60	0	0	0	60	70	60	30	23	7	60	30	23	6	0	0	0	0	0	0	0	0	0	0	30	23	6	59	0	0	0
	ZEMPLE	0385	11/5/2008 2:03	43	Precinct Tabulator	0	37	0	0	0	37	43	37	16	13	7	36	16	13	8	0	0	0	0	0	0	0	0	0	0	16	13	8	37	0	0	0
	TOTAL	79		26967		3222	22649	1813	5	3	24510	30189	24470	9264	11544	3434	24242	9260	11540	3697	4	5	2	1	1	3	1	1	-1	2	9263	11544	3699	24506	0	3	0
JACKSON	ALBA TWP.	0005	11/4/2008 23:28	117	Central Count	11	98	4	0	0	102	128	102	52	37	11	100	49	37	13	3	0	3	0	0	0	0	0	0	0	52	37	13	102	0	0	0
	ALPHA	0010	11/4/2008 23:28	78	Central Count	2	56	6	0	0	62	80	62	33	23	6	62	33	23	6	0	0	0	0	0	0	0	0	0	0	33	23	6	62	0	0	0
	BELMONT TWP.	0015	11/4/2008 20:33	147	Central Count	13	117	5	0	0	122	160	122	55	40	25	120	51	39	27	4	1	4	0	1	0	0	0	0	0	55	40	27	122	0	0	0
	CHRISTIANIA TWP.	0020	11/4/2008 21:03	196	Central Count	10	161	11	0	0	172	206	172	69	70	33	172	69	68	33	0	2	0	0	2	0	0	0	0	0	69	70	33	172	0	0	0
	DELAFIELD TWP.	0025	11/4/2008 20:41	160	Central Count	8	128	13	0	0	141	168	141	44	58	38	140	44	58	39	0	0	0	0	0	0	0	0	0	0	44	58	39	141	0	0	0
	DES MOINES TWP.	0030	11/4/2008 20:49	170	Central Count	16	137	13	0	0	150	186	150	69	57	24	150	68	55	24	1	2	1	0	2	0	0	0	0	0	69	57	24	150	0	0	0
	ENTERPRISE TWP.	0035	11/4/2008 21:16	121	Central Count	4	91	6	0	0	97	125	97	50	28	18	96	49	28	19	1	0	1	0	0	0	0	0	0	0	50	28	19	97	0	0	0
	EWINGTON TWP.	0040	11/4/2008 22:18	133	Central Count	11	127	8	0	0	135	144	135	69	41	22	132	68	38	25	1	3	1	0	3	0	0	0	0	0	69	41	25	135	0	0	0
	HERON LAKE	0045	11/5/2008 8:32	363	Central Count	77	312	25	0	0	337	440	337	117	155	59	331	117	155	64	1	0	0	0	0	0	1	0	0	0	117	155	65	337	0	0	0
	HERON LAKE TWP.	0050	11/4/2008 21:29	213	Central Count	10	177	3	0	0	180	223	180	82	61	34	177	80	58	37	2	2	2	0	1	1	0	0	0	-1	82	60	37	179	0	0	0
	HUNTER TWP.	0055	11/4/2008 21:39	157	Central Count	13	134	9	0	0	143	170	143	77	40	23	140	76	40	26	1	0	1	0	0	0	0	0	0	0	77	40	26	143	0	0	0
	JACKSON W-1 P-1	0060	11/4/2008 23:09	328	Central Count	40	257	17	0	0	275	368	274	106	114	52	272	103	114	54	3	0	3	0	0	0	0	0	0	0	106	114	54	274	0	0	0
	JACKSON W-1 P-2	0065	11/4/2008 23:09	639	Central Count	88	392	109	0	0	589	727	501	259	220	105	584	252	217	108	7	3	7	0	2	1	0	0	0	0	259	220	108	587	0	0	0
	JACKSON W-2 P-1	0070	11/4/2008 23:48	549	Central Count	73	424	44	0	0	468	622	468	204	184	77	465	199	176	78	8	7	5	0	8	0	2	0	0	0	204	184	80	468	0	0	0
	JACKSON W-2 P-2	0075	11/4/2008 23:38	451	Central Count	67	359	38	0	0	397	518	397	178	146	70	394	174	141	73	5	4	4	0	3	2	0	0	0	0	178	146	73	397	0	0	0
	KIMBALL TWP.	0080	11/4/2008 22:52	86	Central Count	5	59	11	0	0	70	91	70	26	31	12	69	25	30	13	1	1	1	0	1	0	0	0	0	0	26	31	13	70	0	0	0
	LA CROSSE TWP.	0085	11/4/2008 22:03	105	Central Count	11	92	6	0	0	98	116	98	32	43	23	98	32	43	23	0	0	0	0	0	0	0	0	0	0	32	43	23	98	0	0	0
	LAKEFIELD P-1	0090	11/5/2008 0:23	508	Central Count	53	387	67	0	0	456	561	454	186	181	75	442	180	178	88	6	2	5	1	1	1	0	0	0	-1	186	180	88	454	0	0	0
	LAKEFIELD P-2	0095	11/5/2008 0:08	530	Central Count	56	437	38	0	0	472	586	475	183	192	90	465	181	191	98	2	1	2	0	1	0	0	0	0	0	183	192	98	473	0	1	0
	MIDDLETOWN TWP.	0100	11/4/2008 21:39	143	Central Count	11	132	10	0	0	142	154	142	49	72	21	142	49	72	21	0	0	0	0	0	0	0	0	0	0	49	72	21	142	0	0	0
	MINNEOTA TWP.	0105	11/4/2008 21:29	177	Central Count	8	146	18	0	0	164	185	164	92	51	19	162	83	43	21	10	7	10	0	7	0	0	0	1	-1	93	50	21	164	0	0	0
	OKABENA	0110	11/4/2008 22:03	119	Central Count	7	99	6	0	0	105	126	105	34	44	25	103	34	44	27	0	0	0	0	0	0	0	0	0	0	34	44	27	105	0	0	0
	PETERSBURG TWP.	0115	11/4/2008 22:36	176	Central Count	4	134	10	0	0	144	180	144	87	30	25	142	86	30	27	1	0	0	1	0	0	0	0	0	0	87	30	27	144	0	0	0
	ROST TWP.	0120	11/4/2008 22:03	131	Central Count	8	119	6	0	0	125	139	125	65	40	20	125	65	40	20	0	0	0	0	0	0	0	0	0	0	65	40	20	125	0	0	0
	ROUND LAKE TWP.	0125	11/4/2008 22:52	98	Central Count	5	80	3	0	0	83	103	83	43	27	12	82	42	27	13	1	0	1	0	0	0	0	0	0	0	43	27	13	83	0	0	0
	SIOUX VALLEY TWP.	0130	11/4/2008 21:50	150	Central Count	8	117	10	0	0	127	158	127	62	47	16	125	62	47	18	0	0	0	0	0	0	0	0	0	0	62	47	18	127	0	0	0
	WEIMER TWP.	0135	11/4/2008 22:36	96	Central Count	4	77	2	0	0	79	100	79	35	20	24	79	33	20	24	2	0	2	0	0	0	0	0	0	0	35	20	24	79	0	0	0
	WEST HERON LAKE TWP.	0140	11/4/2008 21:29	107	Central Count	1	83	8	0	0	91	108	91	40	36	14	90	40	36	15	0	0	0	0	0	0	0	0	0	0	40	36	15	91	0	0	0
	WILDER	0145	11/5/2008 8:37	35	Central Count	8	35	3	0	0	38	43	38	10	18	6	34	10	17	9	1	1	0	0	1	0	0	1	0	0	10	18	10	38	0	0	0
	WISCONSIN TWP.	0150	11/4/2008 22:36	159	Central Count	9	120	10	0	0	130	168	130	69	42	19	130	68	41	19	1	1	1	0	1	0	0	0	0	0	69	42	19	130	0	0	0
	TOTAL	30		6442		641	5087	519	0	0	5694	7083	5606	2477	2148	998	5623	2422	2106	1062	62	37	54	2	34	5	3	1	1	-3	2478	2145	1066	5689	0	1	0
KANABEC	ANN LAKE TWP.	0005	11/4/2008 23:28	239	Precinct Tabulator	40	222	13	0	0	235	279	235	87	98	47	232	87	98	50	0	0	0	0	0	0	0	0	0	0	87	98	50	235	0	0	0
	ARTHUR TWP.	0010	11/4/2008 23:28	1041	Precinct Tabulator	159	907	76	0	0	983	1200	983	441	341	194	976	441	341	201	0	0	0	0	0	0	0	0	0	0	441	341	201	983	0	0	0
	BRAHAM	0015	11/4/2008 23:58	0		0	0	0	0	0	0	0	0	0	0	0	0	0	0	0	0	0	0	0	0	0	0	0	0	0	0	0	0	0	0	0	0
	BRUNSWICK TWP.	0020	11/4/2008 23:09	823	Precinct Tabulator	110	726	29	0	0	755	933	755	342	255	155	752	342	255	158	1	1	0	0	0	1	0	0	0	1	342	256	158	756	0	1	0
	COMFORT TWP.	0025	11/4/2008 23:33	665	Precinct Tabulator	76	546	54	1	0	601	741	601	290	179	129	598	289	179	132	0	0	0	0	0	0	0	0	-1	0	289	179	132	600	0	0	0
	FORD TWP.	0030	11/4/2008 23:09	112	Precinct Tabulator	10	93	5	0	0	98	122	98	47	27	24	98	47	27	24	0	0	0	0	0	0	0	0	0	0	47	27	24	98	0	0	0
	GRASS LAKE TWP.	0035	11/4/2008 23:48	573	Precinct Tabulator	98	527	23	0	0	550	671	550	236	191	122	549	236	191	123	0	0	0	0	0	0	0	0	0	0	236	191	123	550	0	0	0
	GRASSTON	0040	11/4/2008 23:28	98	Precinct Tabulator	20	85	4	1	0	90	118	90	42	33	15	90	42	33	15	0	0	0	0	0	0	0	0	0	0	42	33	15	90	0	0	0
	HAY BROOK TWP.	0045	11/4/2008 22:52	141	Precinct Tabulator	28	129	11	0	0	140	169	140	76	42	20	138	76	42	22	0	0	0	0	0	0	0	0	0	0	76	42	22	140	0	0	0
	HILLMAN TWP.	0050	11/4/2008 23:28	238	Precinct Tabulator	39	212	14	0	0	226	283	226	109	72	44	225	109	72	45	0	0	0	0	0	0	0	0	0	0	109	72	45	226	0	0	0
	KANABEC TWP.	0055	11/4/2008 22:36	463	Precinct Tabulator	115	446	27	0	0	473	578	473	203	156	100	459	203	156	114	0	0	0	0	0	0	0	0	0	0	203	156	114	473	0	0	0
	KNIFE LAKE TWP.	0060	11/4/2008 23:09	711	Precinct Tabulator	95	599	52	0	0	651	806	651	296	233	119	648	296	232	122	0	1	0	0	0	1	0	0	0	0	296	233	122	651	0	0	0
	KROSCHEL TWP.	0065	11/4/2008 23:43	136	Precinct Tabulator	14	111	9	0	0	120	150	120	53	42	24	119	53	42	25	0	0	0	0	0	0	0	0	0	0	53	42	25	120	0	0	0
	MORA	0070	11/4/2008 23:09	1875	Precinct Tabulator	413	1510	195	2	0	1707	2288	1707	705	666	317	1688	701	667	334	4	1	0	3	0	0	1	1	-1	1	704	667	336	1707	0	0	0
	OGILVIE	0080	11/4/2008 23:28	207	Precinct Tabulator	44	176	9	0	0	185	251	185	58	84	37	179	58	84	43	0	0	0	0	0	0	0	0	0	0	58	84	43	185	0	0	0
	PEACE TWP.	0085	11/4/2008 22:18	540	Precinct Tabulator	95	462	44	0	0	506	635	506	219	181	98	498	218	181	106	1	0	0	1	0	0	0	0	0	0	219	181	106	506	0	0	0
	POMROY TWP.	0090	11/4/2008 22:18	232	Precinct Tabulator	36	219	5	0	0	224	268	224	118	57	48	223	118	57	49	0	0	0	0	0	0	0	0	0	0	118	57	49	224	0	0	0
	QUAMBA	0095	11/4/2008 22:52	54	Precinct Tabulator	10	49	5	0	0	54	64	54	34	15	5	54	34	15	5	0	0	0	0	0	0	0	0	0	0	34	15	5	54	0	0	0
	SOUTH FORK TWP.	0100	11/4/2008 22:36	442	Precinct Tabulator	76	408	16	0	0	424	518	424	163	140	114	417	162	140	121	1	0	1	0	0	0	0	0	0	0	163	140	121	424	0	0	0
	WHITED TWP.	0105	11/4/2008 22:36	526	Precinct Tabulator	96	514	0	0	0	514	622	514	228	166	116	510	227	166	120	1	0	1	0	0	0	0	0	0	0	228	166	120	514	0	0	0
	TOTAL	20		9122		1574	7941	591	4	0	8536	10696	8536	3747	2978	1728	8453	3739	2978	1809	8	3	2	4	0	2	1	1	-2	2	3745	2980	1811	8536	0	1	0
KANDIYOHI	ARCTANDER TWP.	0005	11/4/2008 23:28	274	Precinct Tabulator	17	217	13	0	0	230	291	230	99	96	34	229	99	96	35	0	0	0	0	0	0	0	0	0	0	99	96	35	230	0	0	0
	ATWATER	0010	11/4/2008 23:28	728	Precinct Tabulator	88	575	38	0	0	613	816	613	225	247	133	605	225	248	140	0	0	0	0	0	0	0	0	0	1	225	248	140	613	0	0	0
	BLOMKEST	0015	11/4/2008 21:39	114	Precinct Tabulator	11	98	6	0	0	104	125	104	45	38	21	104	45	38	21	0	0	0	0	0	0	0	0	0	0	45	38	21	104	0	0	0
	BURBANK TWP.	0020	11/4/2008 23:28	285	Precinct Tabulator	30	237	8	0	0	245	315	245	89	105	50	244	89	105	51	0	0	0	0	0	0	0	0	0	0	89	105	51	245	0	0	0
	COLFAX TWP.	0025	11/4/2008 22:03	350	Precinct Tabulator	51	309	30	0	0	339	401	339	107	157	72	336	107	157	75	0	0	0	0	0	0	0	0	0	0	107	157	75	339	0	0	0
	DOVRE TWP.	0030	11/4/2008 23:28	1453	Precinct Tabulator	178	1208	132	0	0	1340	1631	1340	716	427	192	1335	714	427	197	1	0	1	0	0	0	0	0	-1	0	715	427	197	1339	0	0	0
	EAST LAKE LILLIAN TWP	0035	11/4/2008 23:28	147	Precinct Tabulator	6	95	8	0	0	103	153	103	40	46	17	103	40	46	17	0	0	0	0	0	0	0	0	0	0	40	46	17	103	0	0	0
	EDWARDS TWP.	0040	11/4/2008 22:03	167	Precinct Tabulator	16	147	12	0	0	159	183	159	107	24	26	157	107	24	28	0	0	0	0	0	0	0	0	0	0	107	24	28	159	0	0	0
	FAHLUN TWP.	0045	11/4/2008 21:16	241	Precinct Tabulator	21	187	25	0	0	212	262	212	92	73	46	211	92	73	47	0	0	0	0	0	0	0	0	0	0	92	73	47	212	0	0	0
	GENNESSEE TWP.	0050	11/4/2008 23:28	287	Precinct Tabulator	17	204	14	0	0	218	304	218	83	79	54	216	83	79	56	0	0	0	0	0	0	0	0	0	0	83	79	56	218	0	0	0
	GREEN LAKE TWP.	0055	11/4/2008 23:28	1120	Precinct Tabulator	111	939	111	0	0	1050	1231	1050	529	320	193	1042	529	320	201	0	0	0	0	0	0	0	0	0	0	529	320	201	1050	0	0	0
	HARRISON TWP.	0060	11/4/2008 23:28	445	Precinct Tabulator	16	322	41	0	0	363	461	363	158	132	70	360	158	132	71	0	1	0	0	0	1	0	0	0	1	158	133	71	362	0	0	0
	HOLLAND TWP.	0065	11/4/2008 23:28	231	Precinct Tabulator	33	213	10	0	0	223	264	223	164	37	22	223	165	37	22	0	0	0	0	0	0	0	0	1	0	165	37	22	224	0	1	0
	IRVING TWP.	0070	11/4/2008 23:28	659	Precinct Tabulator	72	553	59	0	0	612	731	612	288	209	105	602	288	209	115	0	0	0	0	0	0	0	0	0	0	288	209	115	612	0	0	0
	KANDIYOHI	0075	11/4/2008 22:03	309	Precinct Tabulator	52	264	15	0	0	279	361	279	124	96	56	276	124	96	59	0	0	0	0	0	0	0	0	0	0	124	96	59	279	0	0	0
	KANDIYOHI TWP.	0080	11/4/2008 22:03	415	Precinct Tabulator	48	366	21	1	0	388	463	388	172	139	71	382	172	139	77	0	0	0	0	0	0	0	0	0	0	172	139	77	388	0	0	0
	LAKE ANDREW TWP.	0085	11/4/2008 21:39	737	Precinct Tabulator	68	626	72	0	0	698	805	698	342	251	99	692	342	250	105	0	1	0	0	0	1	0	0	0	0	342	251	105	698	0	0	0
	LAKE ELIZABETH TWP.	0090	11/4/2008 23:28	162	Precinct Tabulator	5	105	8	0	0	113	167	113	29	55	28	112	29	55	29	0	0	0	0	0	0	0	0	0	0	29	55	29	113	0	0	0
	LAKE LILLIAN	0095	11/4/2008 23:28	134	Precinct Tabulator	19	122	2	0	0	124	153	124	37	67	20	124	37	67	20	0	0	0	0	0	0	0	0	0	0	37	67	20	124	0	0	0
	LAKE LILLIAN TWP.	0100	11/4/2008 23:28	133	Precinct Tabulator	17	113	4	1	0	118	150	118	56	46	15	117	56	46	16	0	0	0	0	0	0	0	0	0	0	56	46	16	118	0	0	0
	MAMRE TWP.	0105	11/4/2008 23:28	237	Precinct Tabulator	26	207	12	0	0	219	263	219	126	40	49	215	126	40	53	0	0	0	0	0	0	0	0	0	0	126	40	53	219	0	0	0
	NEW LONDON	0110	11/4/2008 21:39	752	Precinct Tabulator	127	596	76	1	0	673	879	673	244	306	114	664	244	306	122	0	0	0	1	0	0	0	0	1	0	245	306	122	673	0	0	0
	NEW LONDON TWP.	0115	11/5/2008 0:03	1957	Precinct Tabulator	259	1600	176	4	1	1781	2216	1781	810	647	314	1771	809	647	324	1	0	0	0	0	0	0	0	-1	0	809	647	324	1780	0	0	0
	NORWAY LAKE TWP.	0120	11/4/2008 23:28	187	Precinct Tabulator	16	166	10	0	0	176	203	176	73	66	37	176	73	66	37	0	0	0	0	0	0	0	0	0	0	73	66	37	176	0	0	0
	PENNOCK	0125	11/4/2008 23:28	237	Precinct Tabulator	53	205	10	0	0	215	290	215	91	82	39	212	91	82	42	0	0	0	0	0	0	0	0	0	0	91	82	42	215	0	0	0
	PRINSBURG	0130	11/4/2008 23:28	358	Precinct Tabulator	33	310	23	4	0	337	391	337	307	14	15	336	306	14	16	0	0	0	0	0	0	0	0	-1	0	306	14	16	336	0	0	0
	RAYMOND	0135	11/4/2008 22:03	447	Precinct Tabulator	59	371	15	0	0	386	506	386	180	134	67	381	181	134	72	0	0	0	0	0	0	0	0	1	0	181	134	72	387	0	1	0
	REGAL	0140	11/4/2008 23:28	25	Precinct Tabulator	4	24	1	0	0	25	29	25	12	6	7	25	12	6	7	0	0	0	0	0	0	0	0	0	0	12	6	7	25	0	0	0
	ROSELAND TWP.	0145	11/4/2008 21:39	271	Precinct Tabulator	16	219	12	0	0	231	287	231	136	67	27	230	136	67	28	0	0	0	0	0	0	0	0	0	0	136	67	28	231	0	0	0
	ROSEVILLE TWP.	0150	11/4/2008 23:28	348	Precinct Tabulator	35	278	23	0	0	301	383	301	142	76	79	297	142	77	81	1	0	0	1	0	0	0	0	1	1	143	77	81	301	0	0	0
	ST. JOHNS TWP.	0155	11/4/2008 23:28	244	Precinct Tabulator	27	206	13	1	0	220	271	220	119	55	45	219	119	55	46	0	0	0	0	0	0	0	0	0	0	119	55	46	220	0	0	0
	SPICER	0160	11/4/2008 23:28	759	Precinct Tabulator	102	618	47	0	0	665	861	665	283	269	109	661	283	269	113	0	0	0	0	0	0	0	0	0	0	283	269	113	665	0	0	0
	SUNBURG	0165	11/4/2008 23:28	69	Precinct Tabulator	4	53	4	0	0	57	73	57	23	22	10	55	23	22	12	0	0	0	0	0	0	0	0	0	0	23	22	12	57	0	0	0
	WHITEFIELD TWP.	0170	11/4/2008 21:39	325	Precinct Tabulator	26	259	12	0	0	271	351	271	145	77	49	271	145	77	49	0	0	0	0	0	0	0	0	0	0	145	77	49	271	0	0	0
	WILLMAR W-1 P-1	0175	11/4/2008 23:28	781	Precinct Tabulator	142	645	75	0	0	720	923	720	402	215	93	710	402	215	103	0	0	0	0	0	0	0	0	0	0	402	215	103	720	0	0	0
	WILLMAR W-1 P-2	0180	11/4/2008 22:03	687	Precinct Tabulator	136	550	35	0	0	585	823	585	235	255	88	578	234	255	95	0	1	0	0	0	0	0	1	-1	0	234	255	96	585	0	0	0
	WILLMAR W-1 P-3	0185	11/4/2008 23:28	709	Precinct Tabulator	184	569	51	0	0	620	893	620	273	251	88	612	273	251	96	0	0	0	0	0	0	0	0	0	0	273	251	96	620	0	0	0
	WILLMAR W-2 P-1	0190	11/4/2008 23:28	860	Precinct Tabulator	141	699	49	0	0	748	1001	748	302	323	115	740	302	323	123	0	0	0	0	0	0	0	0	0	0	302	323	123	748	0	0	0
	WILLMAR W-2 P-2	0195	11/4/2008 23:28	955	Precinct Tabulator	147	813	119	0	0	932	1102	932	469	324	130	923	468	324	139	1	0	1	0	0	0	0	0	0	0	469	324	139	932	0	0	0
	WILLMAR W-2 P-3	0200	11/4/2008 23:28	1134	Precinct Tabulator	175	955	114	1	0	1070	1309	1070	550	374	132	1056	550	374	145	1	0	0	0	0	1	0	0	0	1	550	375	145	1070	0	0	0
	WILLMAR W-3 P-1	0205	11/4/2008 23:28	958	Precinct Tabulator	173	745	88	0	0	833	1131	833	376	344	107	827	376	344	113	0	0	0	0	0	0	0	0	0	0	376	344	113	833	0	0	0
	WILLMAR W-3 P-2	0210	11/4/2008 23:28	571	Precinct Tabulator	113	430	38	0	1	469	684	469	207	192	62	461	207	192	70	0	0	0	0	0	0	0	0	0	0	207	192	70	469	0	0	0
	WILLMAR W-3 P-3	0215	11/4/2008 21:39	679	Precinct Tabulator	141	516	34	1	0	551	820	551	228	233	87	548	228	232	90	1	0	0	0	0	1	0	0	0	0	228	233	90	551	0	0	0
	WILLMAR W-4 P-1	0220	11/5/2008 0:03	905	Precinct Tabulator	158	626	155	0	0	781	1063	781	324	336	109	769	324	336	120	0	0	0	0	0	0	0	0	0	0	324	336	120	780	0	0	0
	WILLMAR W-4 P-2	0225	11/4/2008 22:03	751	Precinct Tabulator	129	556	81	0	0	637	880	637	248	292	91	631	248	292	97	0	0	0	0	0	0	0	0	0	0	248	292	97	637	0	0	0
	WILLMAR W-4 P-3	0230	11/4/2008 23:28	836	Precinct Tabulator	132	620	64	0	0	684	968	684	303	275	98	676	303	275	106	0	0	0	0	0	0	0	0	0	0	303	275	106	684	0	0	0
	WILLMAR TWP.	0235	11/4/2008 23:28	303	Precinct Tabulator	31	234	33	0	0	267	334	267	136	84	46	266	136	84	47	0	0	0	0	0	0	0	0	0	0	136	84	47	267	0	0	0
	TOTAL	47		24736		3465	19970	1999	14	2	21985	28201	21985	10246	8003	3531	21780	10242	8003	3728	6	3	2	2	0	4	0	1	0	4	10246	8007	3729	21982	0	2	0
KITTSON	ARVESON TWP	0005	11/4/2008 23:09	60	Precinct Tabulator	0	50	0	0	0	50	60	50	33	13	4	50	33	13	4	0	0	0	0	0	0	0	0	0	0	33	13	4	50	0	0	0
	CANNON TWP	0010	11/5/2008 0:18	11	Precinct Tabulator	1	11	0	0	0	11	12	11	2	8	1	11	2	8	1	0	0	0	0	0	0	0	0	0	0	2	8	1	11	0	0	0
	CARIBOU TWP	0015	11/5/2008 0:18	28	Precinct Tabulator	2	23	0	0	0	23	30	23	9	6	4	19	11	6	6	0	0	0	0	0	0	0	0	2	0	11	6	6	23	0	0	0
	CLOW TWP	0020	11/4/2008 23:28	23	Precinct Tabulator	0	20	0	0	0	20	23	20	7	8	4	19	7	8	5	0	0	0	0	0	0	0	0	0	0	7	8	5	20	0	0	0
	DAVIS TWP	0025	11/4/2008 23:28	32	Precinct Tabulator	2	25	2	0	0	27	34	27	8	17	2	27	8	17	2	0	0	0	0	0	0	0	0	0	0	8	17	2	27	0	0	0
	DEERWOOD TWP	0030	11/4/2008 22:03	94	Precinct Tabulator	5	78	5	0	0	83	99	83	37	34	10	81	37	34	12	0	0	0	0	0	0	0	0	0	0	37	34	12	83	0	0	0
	DONALDSON	0035	11/4/2008 23:28	17	Precinct Tabulator	2	17	0	0	0	17	19	17	7	9	0	16	7	9	1	0	0	0	0	0	0	0	0	0	0	7	9	1	17	0	0	0
	GRANVILLE TWP	0040	11/4/2008 23:43	66	Precinct Tabulator	6	63	2	0	0	65	72	65	20	39	6	65	20	39	6	0	0	0	0	0	0	0	0	0	0	20	39	6	65	0	0	0
	HALLOCK	0045	11/4/2008 21:29	720	Precinct Tabulator	44	499	103	2	0	604	764	604	250	287	60	597	250	286	67	0	1	0	0	1	0	0	0	0	0	250	287	67	604	0	0	0
	HALLOCK TWP	0050	11/5/2008 0:28	79	Precinct Tabulator	0	63	1	0	0	64	79	64	31	28	4	63	31	28	5	0	0	0	0	0	0	0	0	0	0	31	28	5	64	0	0	0
	HALMA	0055	11/5/2008 0:13	28	Precinct Tabulator	1	22	1	0	0	23	29	23	13	8	2	23	13	8	2	0	0	0	0	0	0	0	0	0	0	13	8	2	23	0	0	0
	HAMPDEN TWP	0060	11/4/2008 23:09	29	Precinct Tabulator	2	30	0	0	0	30	31	30	13	13	4	30	13	13	4	0	0	0	0	0	0	0	0	0	0	13	13	4	30	0	0	0
	HAZELTON TWP	0065	11/4/2008 22:52	47	Precinct Tabulator	0	45	2	0	0	47	47	47	22	19	5	46	22	19	6	0	0	0	0	0	0	0	0	0	0	22	19	6	47	0	0	0
	HILL TWP	0070	11/4/2008 20:56	13	Precinct Tabulator	0	11	0	0	0	11	13	11	2	8	1	11	2	8	1	0	0	0	0	0	0	0	0	0	0	2	8	1	11	0	0	0
	HUMBOLDT	0075	11/5/2008 0:08	28	Precinct Tabulator	0	24	0	0	0	24	28	24	6	13	5	24	6	13	5	0	0	0	0	0	0	0	0	0	0	6	13	5	24	0	0	0
	JUPITER TWP	0080	11/4/2008 21:39	75	Precinct Tabulator	2	67	3	0	0	70	77	70	32	27	10	69	32	27	11	0	0	0	0	0	0	0	0	0	0	32	27	11	70	0	0	0
	KARLSTAD	0085	11/5/2008 0:08	427	Precinct Tabulator	38	330	58	0	0	388	465	388	184	139	58	381	184	139	65	0	0	0	0	0	0	0	0	0	0	184	139	65	388	0	0	0
	KENNEDY	0090	11/4/2008 22:36	146	Precinct Tabulator	3	123	0	0	0	123	149	123	39	53	30	122	39	52	31	0	1	0	0	0	1	0	0	0	0	39	53	31	123	0	0	0
	LAKE BRONSON	0095	11/4/2008 22:03	107	Precinct Tabulator	8	85	8	1	0	94	115	94	31	47	16	94	31	47	16	0	0	0	0	0	0	0	0	0	0	31	47	16	94	0	0	0
	LANCASTER	0100	11/4/2008 23:28	196	Precinct Tabulator	13	180	1	0	0	181	209	181	58	101	14	173	58	101	22	0	0	0	0	0	0	0	0	0	0	58	101	22	181	0	0	0
	MCKINLEY UNORG	0105	11/5/2008 0:23	24	Precinct Tabulator	2	25	1	0	0	26	26	26	16	5	3	24	16	5	5	0	0	0	0	0	0	0	0	0	0	16	5	5	26	0	0	0
	NORTH RED RIVER	0110	11/4/2008 20:07	0	Precinct Tabulator	0	0	0	0	0	0	0	0	0	0	0	0	0	0	0	0	0	0	0	0	0	0	0	0	0	0	0	0	0	0	0	0
	NORWAY TWP	0115	11/4/2008 22:52	62	Precinct Tabulator	0	49	0	0	0	49	62	49	22	23	3	48	22	23	4	0	0	0	0	0	0	0	0	0	0	22	23	4	49	0	0	0
	PEATLAND	0118	11/5/2008 0:28	4	Precinct Tabulator	2	5	0	0	0	5	6	5	3	1	1	5	3	1	1	0	0	0	0	0	0	0	0	0	0	3	1	1	5	0	0	0
	PELAN TWP	0120	11/4/2008 21:50	32	Precinct Tabulator	2	29	0	0	0	29	34	29	12	14	2	28	12	14	3	0	0	0	0	0	0	0	0	0	0	12	14	3	29	0	0	0
	PERCY TWP	0125	11/4/2008 23:28	32	Precinct Tabulator	5	29	5	0	0	34	37	34	9	16	9	34	9	16	9	0	0	0	0	0	0	0	0	0	0	9	16	9	34	0	0	0
	POPPLETON TWP	0130	11/4/2008 21:50	74	Precinct Tabulator	5	66	0	0	0	66	79	66	24	38	4	66	24	38	4	0	0	0	0	0	0	0	0	0	0	24	38	4	66	0	0	0
	RICHARDVILLE TWP	0135	11/4/2008 22:52	69	Precinct Tabulator	4	60	0	0	0	60	73	60	27	22	9	58	27	22	11	0	0	0	0	0	0	0	0	0	0	27	22	11	60	0	0	0
	ST. JOSEPH TWP	0140	11/4/2008 22:18	24	Precinct Tabulator	4	26	0	0	0	26	28	26	6	18	2	26	6	18	1	1	0	0	0	0	0	1	0	0	0	6	18	2	26	0	0	0
	ST VINCENT	0145	11/4/2008 22:18	25	Precinct Tabulator	0	20	0	1	0	21	25	21	8	7	5	20	8	6	6	0	1	0	0	0	1	0	0	0	0	8	7	6	21	0	0	0
	ST VINCENT TWP	0150	11/4/2008 21:16	50	Precinct Tabulator	0	40	0	0	0	40	50	40	17	14	9	40	17	14	9	0	0	0	0	0	0	0	0	0	0	17	14	9	40	0	0	0
	SKANE TWP	0155	11/4/2008 23:09	36	Precinct Tabulator	1	35	1	1	0	37	37	37	11	24	0	35	11	24	0	0	0	0	0	0	0	0	0	0	0	11	24	0	35	0	0	0
	SOUTH RED RIVER	0160	11/5/2008 0:38	13	Precinct Tabulator	0	12	0	0	0	12	13	12	6	3	3	12	6	3	3	0	0	0	0	0	0	0	0	0	0	6	3	3	12	0	0	0
	SPRING BROOK TWP	0165	11/4/2008 23:09	45	Precinct Tabulator	7	35	7	0	0	42	52	42	29	6	4	39	29	6	7	0	0	0	0	0	0	0	0	0	0	29	6	7	42	0	0	0
	SVEA TWP	0170	11/4/2008 23:43	31	Precinct Tabulator	0	29	0	0	0	29	31	29	9	19	1	29	9	19	1	0	0	0	0	0	0	0	0	0	0	9	19	1	29	0	0	0
	TEGNER TWP	0175	11/4/2008 23:38	30	Precinct Tabulator	0	26	0	0	0	26	30	26	9	14	3	26	9	14	3	0	0	0	0	0	0	0	0	0	0	9	14	3	26	0	0	0
	TEIEN TWP	0180	11/4/2008 22:36	54	Precinct Tabulator	3	46	3	0	0	49	57	49	23	23	1	47	23	23	3	0	0	0	0	0	0	0	0	0	0	23	23	3	49	0	0	0
	THOMPSON TWP	0185	11/4/2008 22:52	118	Precinct Tabulator	2	96	0	0	0	96	120	96	40	44	9	93	40	44	12	0	0	0	0	0	0	0	0	0	0	40	44	12	96	0	0	0
	TOTAL	38		2949		166	2394	203	5	0	2602	3115	2602	1075	1168	308	2551	1077	1165	354	1	3	0	0	1	2	1	0	2	0	1077	1168	355	2600	0	0	0

County	Precinct Name	Precinct Code	Date/Time First Reported	Voters Registered at 7AM	Voting Equipment	Registered on Election Day	Signatures	Regular Military Overseas Ballots	Federal Absentee Ballots	Presidential Absentee Ballots	Total Voters on Nov 4th Lawful or Otherwise	Registered Voters	Acknowledged Attempts On November 4th	November 17th 2008 7:18:47 AM CT				Recounted			Challenges		Disposition						Change		Final Recount Totals				Total Voters 11/4 - Pre-Recount Results 11/17	Total Voters 11/4 - Final Recount Results 1/5	Registered Voters 11/4 - Final Recount Results 1/5
														Coleman	Franken	Other	Total	Coleman	Franken	Other	Franken	Coleman	Col [W]	Col [CB]	Fra [W]	Fra [CB]	Other [W]	Other [CB]	Coleman	Franken	COLEMAN	FRANKEN	OTHER	TOTAL			
KOOCHICHING	BIG FALLS CITY	0005	11/4/2008 23:38	172	Precinct Tabulator	27	136	6	0	0	142	199	142	69	51	17	137	67	51	21	2	1	2	0	0	1	0	0	0	1	69	52	21	142	0	0	0
	BRIDGIE PRECINCT	0010	11/4/2008 23:38	51	Precinct Tabulator	7	50	2	0	0	52	58	52	31	14	7	52	31	14	7	0	0	0	0	0	0	0	0	0	0	31	14	7	52	0	0	0
	BEAVER-MEDING-RAY PRECINCT	0015	11/4/2008 20:13	124	Precinct Tabulator	2	109	0	0	0	109	126	109	71	27	10	108	70	27	11	1	0	1	0	0	0	0	0	0	0	71	27	11	109	0	0	0
	CINGMARS PRECINCT	0020	11/4/2008 21:50	24	Precinct Tabulator	1	22	0	0	0	22	25	22	7	10	4	21	7	10	5	0	0	0	0	0	0	0	0	0	0	7	10	5	22	0	0	0
	DINNER CREEK UNORGANIZED	0023	11/4/2008 23:38	54	Precinct Tabulator	4	37	6	0	0	42	58	43	19	12	10	41	19	12	11	0	0	0	0	0	0	0	0	0	0	19	12	11	42	0	0	0
	CROSS RIVER-DENTAYBOW	0025	11/4/2008 21:50	54	Precinct Tabulator	4	52	0	0	0	52	58	52	25	20	6	51	25	20	7	0	0	0	0	0	0	0	0	0	0	25	20	7	52	0	0	0
	ENGLEWOOD-PINETOP	0030	11/4/2008 23:38	93	Precinct Tabulator	7	73	7	0	0	80	100	80	57	9	14	80	57	9	14	0	0	0	0	0	0	0	0	0	0	57	9	14	80	0	0	0
	EVERGREEN UNORGANIZED	0034	11/4/2008 23:38	67	Precinct Tabulator	4	50	1	0	0	51	71	51	20	19	9	48	21	19	10	0	0	0	0	0	0	0	0	1	0	21	19	10	50	0	0	0
	FOREST GROVE	0040	11/4/2008 23:38	38	Precinct Tabulator	4	30	4	0	0	34	42	34	20	12	1	33	20	12	2	0	0	0	0	0	0	0	0	0	0	20	12	2	34	0	0	0
	INDUS	0045	11/4/2008 22:52	63	Precinct Tabulator	0	52	0	0	0	52	63	52	20	28	2	50	21	28	3	0	0	0	0	0	0	0	0	1	0	21	28	3	52	0	0	0
	INTL FALLS -EAST WARD	0050	11/4/2008 22:18	1066	Precinct Tabulator	107	871	85	5	0	961	1173	961	369	483	95	947	365	482	109	3	0	3	0	0	0	0	0	-1	-1	368	482	109	959	0	0	0
	INTL. FALLS-CENTER WARD	0055	11/4/2008 22:18	1035	Precinct Tabulator	191	840	63	1	0	904	1226	904	304	474	116	894	303	473	124	1	3	1	0	0	2	0	1	0	1	304	475	125	904	0	0	0
	INTL FALLS -WEST WARD	0060	11/4/2008 22:18	1352	Precinct Tabulator	196	988	189	4	0	1181	1548	1181	507	542	109	1158	505	540	131	2	1	1	0	1	0	0	1	-1	-1	506	541	132	1179	0	0	0
	JAMESON PRECINCT	0070	11/4/2008 23:38	100	Precinct Tabulator	18	90	3	0	0	93	118	93	37	38	11	86	39	38	16	0	0	0	0	0	0	0	0	2	0	39	38	16	93	0	0	0
	KOOCHICHING POLL 1	0075	11/4/2008 21:50	769	Precinct Tabulator	64	603	106	1	0	710	833	710	321	309	75	705	316	306	79	4	3	3	1	3	0	0	0	-1	0	320	309	79	708	0	0	0
	KOOCHICHING POLL 2	0080	11/4/2008 22:18	328	Precinct Tabulator	27	243	48	0	0	291	355	291	122	131	36	289	120	130	38	2	1	2	0	1	0	0	0	0	0	122	131	38	291	0	0	0
	KOOCHICHING POLL 3	0081	11/4/2008 22:18	283	Precinct Tabulator	30	207	35	0	0	242	313	242	86	129	23	238	86	129	27	0	0	0	0	0	0	0	0	0	0	86	129	27	242	0	0	0
	KOOCHICHING POLL 4	0082	11/4/2008 22:18	301	Precinct Tabulator	45	251	19	0	0	270	346	270	120	118	31	269	120	117	32	0	0	0	0	0	0	0	0	0	-1	120	117	32	269	0	0	0
	KOOCHICHING POLL 5	0083	11/4/2008 21:39	324	Precinct Tabulator	46	270	39	2	0	311	370	311	124	144	42	310	124	144	43	0	0	0	0	0	0	0	0	0	0	124	144	43	311	0	0	0
	LINDFORD PRECINCT	0085	11/4/2008 23:28	23	Precinct Tabulator	0	15	0	0	0	15	23	15	10	3	2	15	10	3	2	0	0	0	0	0	0	0	0	0	0	10	3	2	15	0	0	0
	LITTLEFORK	0090	11/4/2008 23:38	381	Precinct Tabulator	71	296	49	0	0	345	452	345	123	161	44	328	122	160	60	1	2	1	0	0	1	0	1	0	0	123	161	61	345	0	0	0
	MANITOU SAULT PRECINCT	0095	11/4/2008 22:52	68	Precinct Tabulator	6	60	0	0	0	60	74	60	17	33	6	56	17	33	10	0	0	0	0	0	0	0	0	0	0	17	33	10	60	0	0	0
	MIZPAH CITY	0100	11/4/2008 23:38	35	Precinct Tabulator	2	15	8	0	0	23	37	23	11	6	6	23	11	6	6	0	0	0	0	0	0	0	0	0	0	11	6	6	23	0	0	0
	MURPHY PRECINCT	0105	11/4/2008 21:16	53	Precinct Tabulator	0	40	0	0	0	40	53	40	31	5	4	40	32	5	4	0	0	0	0	0	0	0	0	1	0	32	5	4	41	0	1	0
	NETT LAKE PRECINCT	0110	11/4/2008 21:29	9	Precinct Tabulator	0	3	0	0	0	3	9	3	1	1	1	3	0	1	1	1	0	1	0	0	0	0	0	0	0	1	1	1	3	0	0	0
	NORTHOME	0115	11/4/2008 23:38	122	Precinct Tabulator	22	104	15	0	0	119	144	119	39	46	31	116	38	45	33	1	2	1	0	1	0	1	0	0	0	39	46	34	119	0	0	0
	RANIER	0120	11/4/2008 21:50	107	Precinct Tabulator	10	84	20	0	0	104	117	104	50	42	11	103	50	41	12	0	1	0	0	1	0	0	0	0	0	50	42	12	104	0	0	0
	RAT ROOT PRECINCT	0125	11/4/2008 21:16	173	Precinct Tabulator	14	166	0	0	0	166	187	166	56	88	21	165	55	88	22	1	0	1	0	0	0	0	0	0	0	56	88	22	166	0	0	0
	REEDY PRECINCT	0130	11/4/2008 23:09	61	Precinct Tabulator	2	47	0	0	0	47	63	47	17	23	7	47	16	23	7	0	1	0	0	1	0	0	0	-1	1	16	24	7	47	0	0	0
	SCARLETT PRECINCT	0140	11/4/2008 23:38	78	Precinct Tabulator	4	51	15	0	0	66	82	66	31	28	6	65	32	27	6	0	1	0	0	1	0	0	0	0	0	32	28	6	66	0	0	0
	SILVERDALE-SUMMERVILLE PRECINCT	0145	11/4/2008 21:29	24	Precinct Tabulator	1	25	19	0	0	19	25	44	3	10	5	18	2	10	6	1	0	1	0	0	0	0	0	0	0	3	10	6	19	0	0	0
	WATROUS PRECINCT	0155	11/4/2008 23:09	65	Hand Count	5	64	1	0	0	65	70	65	27	32	6	65	27	32	6	0	0	0	0	0	0	0	0	0	0	27	32	6	65	0	0	0
	WILDWOOD-PLUMCREEK-STEFFE PRECINCT	0160	11/4/2008 23:28	41	Precinct Tabulator	0	37	0	0	0	37	41	37	21	11	5	37	21	11	5	0	0	0	0	0	0	0	0	0	0	21	11	5	37	0	0	0
	WILLIAMS PRECINCT	0165	11/4/2008 21:16	57	Precinct Tabulator	5	54	0	0	0	54	62	54	33	15	6	54	33	14	6	0	0	0	0	0	0	0	0	0	-1	33	14	6	53	0	0	0
	MEADOWBROOK PRECINCT	0170	11/4/2008 23:38	76	Precinct Tabulator	5	62	10	0	0	72	81	72	46	17	9	72	45	17	9	1	0	0	1	0	0	0	0	0	0	46	17	9	72	0	0	0
	TOTAL	35		7671		931	6097	750	13	0	6834	8602	6860	2845	3091	788	6724	2827	3077	885	21	16	18	2	9	4	1	3	1	-1	2847	3090	889	6826	0	1	0
LAC QUI PARLE	AGASSIZ TWP.	0005	11/4/2008 21:16	66	Precinct Tabulator	2	44	0	0	0	44	68	44	17	16	11	44	17	16	11	0	0	0	0	0	0	0	0	0	0	17	16	11	44	0	0	0
	ARENA TWP.	0010	11/4/2008 21:39	78	Precinct Tabulator	10	71	2	0	0	73	88	73	31	22	19	72	30	21	20	1	1	1	0	1	0	0	0	0	0	31	22	20	73	0	0	0
	AUGUSTA TWP.	0015	11/4/2008 22:18	77	Precinct Tabulator	8	67	6	0	0	73	85	73	28	29	14	71	27	29	16	1	0	1	0	0	0	0	0	0	0	28	29	16	73	0	0	0
	BAXTER TWP.	0020	11/4/2008 22:03	129	Precinct Tabulator	12	118	6	0	0	124	141	124	37	60	27	124	37	58	27	0	2	0	0	1	1	0	0	0	0	37	60	27	124	0	0	0
	BELLINGHAM	0025	11/4/2008 21:39	132	Precinct Tabulator	5	90	12	0	0	102	137	102	45	36	19	100	45	33	21	0	3	0	0	3	0	0	0	0	0	45	36	21	102	0	0	0
	BOYD	0030	11/4/2008 22:18	133	Precinct Tabulator	7	98	5	0	0	103	140	103	29	45	23	97	29	45	29	0	0	0	0	0	0	0	0	0	0	29	45	29	103	0	0	0
	CAMP RELEASE TWP.	0035	11/4/2008 22:36	213	Precinct Tabulator	19	179	7	0	0	186	232	186	86	62	38	186	85	62	38	1	0	1	0	0	0	0	0	0	0	86	62	38	186	0	0	0
	CERRO GORDO TWP.	0040	11/4/2008 22:18	160	Precinct Tabulator	7	115	10	0	0	125	167	125	34	63	24	123	33	63	25	1	3	1	0	1	2	0	0	0	1	34	66	25	125	0	0	0
	DAWSON W-1	0045	11/5/2008 1:08	282	Precinct Tabulator	43	245	19	0	0	264	325	264	89	117	54	260	88	116	56	3	1	2	1	1	0	0	0	2	0	91	117	56	264	0	0	0
	DAWSON W-2	0050	11/5/2008 1:13	261	Precinct Tabulator	28	200	7	0	0	207	289	207	60	95	51	206	59	94	51	2	1	1	0	1	0	1	0	0	0	60	95	52	207	0	0	0
	DAWSON W-3	0055	11/5/2008 1:03	371	Precinct Tabulator	56	269	66	0	0	335	427	335	107	153	70	330	106	152	76	1	0	1	0	0	0	0	0	0	-1	107	152	76	335	0	0	0
	FREELAND TWP.	0060	11/4/2008 21:29	76	Precinct Tabulator	5	59	3	0	0	62	81	62	25	26	10	61	25	25	10	1	1	0	0	1	0	0	1	0	0	25	26	11	62	0	0	0
	GARFIELD TWP.	0065	11/4/2008 21:50	113	Precinct Tabulator	4	74	11	0	0	85	117	85	30	36	16	82	30	35	19	0	1	0	0	1	0	0	0	0	0	30	36	19	85	0	0	0
	HAMLIN TWP.	0070	11/4/2008 21:39	134	Precinct Tabulator	4	94	14	0	0	108	138	108	35	54	18	107	35	54	19	0	0	0	0	0	0	0	0	0	0	35	54	19	108	0	0	0
	HANTHO TWP.	0075	11/4/2008 21:29	84	Precinct Tabulator	3	75	6	0	0	81	87	81	31	31	19	81	31	30	19	0	1	0	0	1	0	0	0	0	0	31	31	19	81	0	0	0
	LAC QUI PARLE TWP.	0080	11/4/2008 22:18	123	Precinct Tabulator	8	102	7	0	0	109	131	109	38	49	20	107	38	49	22	0	0	0	0	0	0	0	0	0	0	38	49	22	109	0	0	0
	LAKE SHORE TWP.	0085	11/4/2008 22:03	137	Precinct Tabulator	13	109	13	0	0	122	150	122	31	67	23	121	30	65	24	1	2	1	0	2	0	0	0	0	0	31	67	24	122	0	0	0
	LOUISBURG	0090	11/4/2008 22:03	28	Precinct Tabulator	8	28	2	0	0	30	36	30	16	11	3	30	16	11	3	0	0	0	0	0	0	0	0	0	0	16	11	3	30	0	0	0
	MADISON	0095	11/4/2008 23:28	992	Precinct Tabulator	146	794	107	0	0	901	1138	901	363	369	156	888	361	363	168	4	5	2	1	5	0	1	0	1	-1	364	368	169	901	0	0	0
	MADISON TWP.	0110	11/4/2008 22:36	150	Precinct Tabulator	15	124	15	0	0	139	165	139	54	61	23	138	54	61	24	0	0	0	0	0	0	0	0	0	0	54	61	24	139	0	0	0
	MANFRED TWP.	0115	11/4/2008 22:36	62	Hand Count	0	54	1	0	0	55	62	55	19	26	9	54	19	24	9	0	2	0	0	2	0	0	0	0	0	19	26	9	54	0	0	0
	MARIETTA	0120	11/4/2008 22:36	98	Precinct Tabulator	12	72	5	0	0	77	110	77	27	27	18	72	27	27	22	0	1	0	0	0	0	1	0	0	0	27	27	23	77	0	0	0
	MAXWELL TWP.	0125	11/4/2008 22:18	115	Precinct Tabulator	5	91	2	0	0	93	120	93	39	36	18	93	39	35	18	0	0	0	0	0	0	0	0	0	0	39	35	18	92	0	0	0
	MEHURIN TWP.	0130	11/4/2008 22:36	55	Precinct Tabulator	5	37	8	0	0	45	60	45	20	18	6	44	20	18	7	0	0	0	0	0	0	0	0	0	0	20	18	7	45	0	0	0
	NASSAU	0135	11/4/2008 21:50	51	Precinct Tabulator	1	37	0	0	0	37	52	37	19	12	5	36	18	12	6	1	0	0	1	0	0	0	0	0	0	19	12	6	37	0	0	0
	PERRY TWP.	0140	11/4/2008 21:29	81	Precinct Tabulator	2	64	8	0	0	72	83	72	32	25	15	72	32	25	15	0	0	0	0	0	0	0	0	0	0	32	25	15	72	0	0	0
	PROVIDENCE TWP.	0145	11/4/2008 22:36	112	Hand Count	7	98	16	0	0	114	119	114	65	39	9	113	64	40	10	0	0	0	0	0	0	0	0	-1	1	64	40	10	114	0	0	0
	RIVERSIDE TWP.	0150	11/4/2008 22:03	184	Precinct Tabulator	18	172	9	0	0	181	202	181	65	77	38	180	65	78	38	0	0	0	0	0	0	0	0	0	1	65	78	38	181	0	0	0
	TEN MILE LAKE TWP.	0155	11/4/2008 22:18	103	Precinct Tabulator	12	91	5	0	0	96	115	96	34	38	24	96	34	37	24	0	1	0	0	1	0	0	0	0	0	34	38	24	96	0	0	0
	WALTER TWP.	0160	11/4/2008 21:16	107	Precinct Tabulator	6	88	9	0	0	97	113	97	53	20	23	96	54	19	24	0	0	0	0	0	0	0	0	1	-1	54	19	24	97	0	0	0
	YELLOW BANK TWP.	0165	11/4/2008 22:03	95	Precinct Tabulator	5	82	2	0	0	84	100	84	49	25	10	84	49	25	10	0	0	0	0	0	0	0	0	0	0	49	25	10	84	0	0	0
	TOTAL	31		4802		476	3841	383	0	0	4224	5278	4224	1608	1747	813	4168	1597	1722	861	17	25	11	3	21	3	2	2	3	0	1611	1746	865	4222	0	0	0
LAKE	BEAVER BAY	0005	11/4/2008 21:29	118	Precinct Tabulator	18	93	6	0	0	99	136	99	37	44	16	97	35	43	17	0	0	0	0	0	0	0	0	-2	-1	35	43	17	95	0	0	0
	BEAVER BAY TWP. P-1	0010	11/4/2008 22:36	187	Precinct Tabulator	16	148	22	0	0	170	203	170	75	65	30	170	75	65	30	0	0	0	0	0	0	0	0	0	0	75	65	30	170	0	0	0
	BEAVER BAY TWP. P-4	0020	11/4/2008 22:36	185	Precinct Tabulator	10	145	19	0	0	164	195	164	69	78	16	163	69	78	17	0	0	0	0	0	0	0	0	0	0	69	78	17	164	0	0	0
	CRYSTAL BAY P-1	0025	11/4/2008 21:03	350	Precinct Tabulator	45	281	15	0	0	296	395	296	74	172	44	290	73	172	50	1	0	0	1	0	0	0	0	0	0	74	172	50	296	0	0	0
	FALL LAKE TWP.	0035	11/4/2008 22:18	496	Precinct Tabulator	72	410	62	0	0	472	568	472	224	194	52	470	223	193	54	1	1	0	1	1	0	0	0	0	0	224	194	54	472	0	0	0
	SILVER BAY P-1	0040	11/5/2008 0:13	422	Precinct Tabulator	66	319	50	0	0	369	488	369	115	188	54	357	115	188	56	0	0	0	0	0	0	0	0	0	0	115	188	56	359	0	0	0
	SILVER BAY P-2	0050	11/5/2008 0:18	889	Precinct Tabulator	126	764	53	0	0	817	1015	817	339	369	92	800	339	369	109	0	0	0	0	0	0	0	0	0	0	339	369	109	817	0	0	0
	SILVER CREEK	0060	11/4/2008 22:52	873	Precinct Tabulator	77	738	66	0	0	804	950	804	252	429	119	800	252	429	123	0	0	0	0	0	0	0	0	0	0	252	429	123	804	0	0	0
	STONY RIVER TWP.	0065	11/4/2008 23:38	132	Precinct Tabulator	14	109	14	0	0	123	146	123	50	48	17	115	49	48	25	1	0	1	0	0	0	0	0	0	0	50	48	25	123	0	0	0
	TWO HARBORS W-1	0070	11/4/2008 23:33	613	Precinct Tabulator	86	487	41	0	0	528	699	528	175	273	75	523	175	273	80	0	0	0	0	0	0	0	0	0	0	175	273	80	528	0	0	0
	TWO HARBORS W-2	0080	11/4/2008 23:09	512	Precinct Tabulator	112	423	15	0	0	438	624	438	140	243	49	432	140	243	55	0	0	0	0	0	0	0	0	0	0	140	243	55	438	0	0	0
	TWO HARBORS W-3	0090	11/4/2008 22:36	649	Precinct Tabulator	83	547	71	0	0	618	732	618	190	346	71	607	190	346	81	1	0	1	0	0	0	0	0	1	0	191	346	81	618	0	0	0
	TWO HARBORS W-4	0105	11/4/2008 23:43	664	Precinct Tabulator	83	560	50	0	0	610	747	610	168	348	89	605	168	348	95	0	0	0	0	0	0	0	0	0	0	168	348	95	611	0	1	0
	UNORG TERR NO1	0110	11/4/2008 21:16	97	Precinct Tabulator	8	83	8	0	0	91	105	91	35	44	12	91	35	44	12	0	0	0	0	0	0	0	0	0	0	35	44	12	91	0	0	0
	UNORG TERR NO2 PREC 1	0115	11/4/2008 21:50	244	Precinct Tabulator	22	201	24	0	0	225	266	225	74	121	30	225	74	121	30	0	0	0	0	0	0	0	0	0	0	74	121	30	225	0	0	0
	UNORG TERR NO2 PREC 2	0120	11/4/2008 23:09	414	Precinct Tabulator	48	348	32	0	0	380	462	380	145	184	47	376	144	184	51	1	0	0	0	0	0	0	1	-1	0	144	184	52	380	0	0	0
	UNORG TERR NO2 PREC 3	0125	11/4/2008 22:03	759	Precinct Tabulator	63	672	28	0	0	700	822	700	225	374	98	697	225	374	101	0	0	0	0	0	0	0	0	0	0	225	374	101	700	0	0	0
	UNORG TERR NO2 PREC 4	0130	11/4/2008 21:03	97	Precinct Tabulator	5	86	1	0	0	87	102	87	47	30	7	84	47	30	10	0	0	0	0	0	0	0	0	0	0	47	30	10	87	0	0	0
	TOTAL	18		7701		954	6414	577	0	0	6991	8655	6991	2434	3550	918	6902	2428	3548	996	5	1	2	2	1	0	0	1	-2	-1	2432	3549	997	6978	0	1	0
LAKE OF THE WOODS	0005 - 1-A BAUDETTE UNORG	0005	11/4/2008 21:50	215	Central Count	14	175	14	0	0	189	229	189	108	62	14	184	107	61	19	1	1	1	0	0	1	0	0	0	0	108	62	19	189	0	0	0
	0010 - 1-B BAUDETTE CITY	0010	11/4/2008 22:03	415	Precinct Tabulator	31	260	31	0	0	291	446	291	137	112	34	283	135	111	42	2	1	2	0	0	1	0	0	0	0	137	112	42	291	0	0	0
	0015 - 2-A GUDRID UNORG	0015	11/4/2008 22:52	142	Central Count	5	122	5	0	0	127	147	127	68	33	19	120	67	33	26	1	0	0	0	0	0	0	1	-1	0	67	33	27	127	0	0	0
	0020 - 2-B BAUDETTE CITY	0020	11/4/2008 22:18	275	Precinct Tabulator	53	190	53	0	0	243	328	243	136	81	23	240	136	81	26	0	0	0	0	0	0	0	0	0	0	136	81	26	243	0	0	0
	0030 - 3-A UNORG	0030	11/4/2008 21:29	288	Central Count	18	211	17	1	0	229	306	229	112	70	37	219	113	70	46	0	0	0	0	0	0	0	0	1	0	113	70	46	229	0	0	0
	0031 - 3-C S MCDOUGALD UNORG	0031	11/4/2008 22:36	67	Central Count	2	57	2	0	0	59	69	59	23	23	12	58	23	23	13	0	0	0	0	0	0	0	0	0	0	23	23	13	59	0	0	0
	0035 - 3-D FOREST UNORG	0035	11/4/2008 22:36	72	Central Count	0	56	0	0	0	56	72	56	31	16	6	53	32	16	8	0	0	0	0	0	0	0	0	1	0	32	16	8	56	0	0	0
	0040 - 4-A WHEELER UNORG	0040	11/4/2008 22:36	253	Central Count	15	214	13	2	0	229	268	229	118	84	20	222	117	82	27	1	2	1	0	1	1	0	0	0	0	118	84	27	229	0	0	0
	0044 - 4-B WABANICA UNORG	0044	11/4/2008 23:28	223	Central Count	5	175	5	0	0	180	228	180	88	48	37	173	88	48	44	0	0	0	0	0	0	0	0	0	0	88	48	44	180	0	0	0
	0045 - 5-B ZIPPLE UNORG	0045	11/5/2008 0:08	74	Central Count	4	63	4	0	0	67	78	67	37	21	9	67	36	21	9	1	0	1	0	0	0	0	0	0	0	37	21	9	67	0	0	0
	0046 - 4-C N MCDOUGALD UNORG	0046	11/4/2008 23:38	82	Central Count	8	59	8	0	0	67	90	67	38	20	9	67	38	20	9	0	0	0	0	0	0	0	0	0	0	38	20	9	67	0	0	0
	0050 - 5-A UNORG	0050	11/4/2008 23:28	383	Central Count	23	308	23	0	0	331	406	331	157	114	53	324	156	115	59	1	0	0	1	0	0	0	0	0	0	157	115	59	331	0	0	0
	0055 - 3-B WILLIAMS CITY	0055	11/4/2008 21:16	101	Central Count	3	71	3	0	0	74	104	74	33	32	7	72	33	32	9	0	1	0	0	0	1	0	0	0	1	33	33	9	75	0	1	0
	0065 - 2-C UNORG	0065	11/5/2008 0:03	103	Central Count	5	88	5	0	0	93	108	93	48	34	8	90	48	34	11	0	0	0	0	0	0	0	0	0	0	48	34	11	93	0	0	0
	0070 - 5-C NW ANGLE	0070	11/5/2008 0:23	113	Central Count	2	91	2	0	0	93	115	93	69	18	4	91	69	16	6	0	2	0	0	2	0	0	0	0	0	69	18	6	93	0	0	0
	TOTAL	15		2806		188	2140	185	3	0	2328	2994	2328	1203	768	292	2263	1198	763	354	7	7	5	1	4	3	0	1	1	1	1204	770	355	2329	0	1	0
LE SUEUR	CLEVELAND	0005	11/4/2008 22:52	413	Precinct Tabulator	87	391	21	0	0	412	500	412	144	148	116	408	144	147	120	0	1	0	0	1	0	0	0	0	0	144	148	120	412	0	0	0
	CLEVELAND TWP.	0010	11/4/2008 22:52	473	Precinct Tabulator	38	373	35	0	0	408	511	408	180	134	91	405	179	134	94	1	0	1	0	0	0	0	0	0	0	180	134	94	408	0	0	0
	CORDOVA TWP.	0015	11/4/2008 22:18	311	Precinct Tabulator	32	267	13	0	0	280	343	280	105	96	76	277	105	95	79	0	1	0	0	1	0	0	0	0	0	105	96	79	280	0	0	0
	DERRYNANE TWP.	0020	11/4/2008 20:56	334	Precinct Tabulator	26	291	12	2	0	305	360	305	136	83	83	302	136	83	86	0	0	0	0	0	0	0	0	0	0	136	83	86	305	0	0	0
	ELYSIAN	0025	11/4/2008 22:36	422	Precinct Tabulator	55	372	24	0	0	396	477	396	157	135	98	390	156	135	104	1	0	0	1	0	0	0	0	0	0	157	135	104	396	0	0	0
	ELYSIAN TWP. - P1	0030	11/4/2008 23:28	48	Precinct Tabulator	3	39	5	0	0	44	51	44	17	14	13	44	16	14	13	1	0	1	0	0	0	0	0	0	0	17	14	13	44	0	0	0
	ELYSIAN TWP. - P2	0032	11/4/2008 23:28	682	Precinct Tabulator	53	538	63	0	0	601	735	601	274	193	134	601	274	193	134	0	0	0	0	0	0	0	0	0	0	274	193	134	601	0	0	0
	HEIDELBERG	0035	11/4/2008 23:09	87	Precinct Tabulator	1	75	0	0	0	75	88	75	29	28	18	75	29	28	18	0	0	0	0	0	0	0	0	0	0	29	28	18	75	0	0	0
	KASOTA	0040	11/4/2008 22:52	412	Precinct Tabulator	59	323	19	0	0	342	471	342	85	170	87	342	84	170	87	1	0	1	0	0	0	0	0	0	0	85	170	87	342	0	0	0
	KASOTA TWP.	0045	11/5/2008 0:28	1039	Precinct Tabulator	113	914	56	5	0	975	1152	975	380	371	217	968	380	371	224	0	0	0	0	0	0	0	0	0	0	380	371	224	975	0	0	0
	KILKENNY	0050	11/4/2008 22:18	108	Precinct Tabulator	14	84	2	0	0	86	122	86	30	39	17	86	29	38	17	1	1	1	0	1	0	0	0	0	0	30	39	17	86	0	0	0
	KILKENNY TWP.	0055	11/4/2008 21:16	258	Precinct Tabulator	28	217	14	0	0	231	286	231	96	81	51	228	96	81	54	0	0	0	0	0	0	0	0	0	0	96	81	54	231	0	0	0
	LANESBURGH TWP.	0062	11/4/2008 21:50	1285	Precinct Tabulator	160	1152	63	0	0	1215	1445	1215	585	353	272	1210	584	353	277	1	0	1	0	0	0	0	0	0	0	585	353	277	1215	0	0	0
	LE CENTER	0065	11/5/2008 0:33	1200	Precinct Tabulator	204	1004	96	0	0	1100	1404	1100	479	379	228	1086	476	377	241	4	2	3	0	0	3	0	0	0	1	479	380	241	1100	0	0	0
	LE SUEUR W-1	0075	11/4/2008 22:18	1276	Precinct Tabulator	190	1042	89	2	0	1133	1466	1133	521	369	234	1124	521	369	242	1	0	0	0	0	0	1	0	0	0	521	369	243	1133	0	0	0
	LE SUEUR W-2	0080	11/4/2008 22:18	939	Precinct Tabulator	200	810	35	0	0	845	1139	845	352	310	176	838	352	309	183	0	1	0	0	0	1	0	0	0	0	352	310	183	845	0	0	0
	LEXINGTON TWP.	0085	11/4/2008 21:50	470	Precinct Tabulator	57	405	24	0	0	429	527	429	182	131	111	424	182	130	116	0	1	0	0	1	0	0	0	0	0	182	131	116	429	0	0	0
	MONTGOMERY	0090	11/4/2008 22:52	1629	Precinct Tabulator	345	1496	74	0	0	1570	1974	1570	566	640	349	1555	563	638	364	4	2	3	0	2	1	0	0	0	1	566	641	364	1571	0	1	0
	MONTGOMERY TWP.	0100	11/4/2008 22:52	416	Precinct Tabulator	59	361	32	0	0	393	475	393	165	123	102	390	165	123	102	2	0	1	1	0	0	0	0	2	0	167	123	102	392	0	0	0
	NEW PRAGUE	0105	11/4/2008 22:03	1441	Precinct Tabulator	360	1391	78	0	0	1469	1801	1469	698	469	296	1463	696	468	302	2	1	2	0	0	1	0	0	0	0	698	469	302	1469	0	0	0
	OTTAWA TWP.	0110	11/4/2008 23:09	182	Precinct Tabulator	22	161	0	0	0	161	204	161	59	57	44	160	59	57	45	0	0	0	0	0	0	0	0	0	0	59	57	45	161	0	0	0
	SHARON TWP.	0115	11/4/2008 22:03	416	Precinct Tabulator	58	387	13	1	0	401	474	401	170	132	98	400	170	132	99	0	0	0	0	0	0	0	0	0	0	170	132	99	401	0	0	0
	TYRONE TWP.	0120	11/4/2008 21:16	369	Precinct Tabulator	30	318	13	0	0	331	399	331	131	106	94	331	131	104	94	0	2	0	0	2	0	0	0	0	0	131	106	94	331	0	0	0
	WASHINGTON TWP.	0125	11/4/2008 23:28	551	Precinct Tabulator	55	467	48	3	0	518	606	518	251	168	95	514	251	168	99	0	0	0	0	0	0	0	0	0	0	251	168	99	518	0	0	0
	WATERVILLE	0130	11/4/2008 23:38	1128	Precinct Tabulator	146	854	78	3	0	935	1274	935	341	383	202	926	340	383	210	2	0	0	0	1	0	0	1	-1	1	340	384	211	935	0	0	0
	WATERVILLE TWP.	0140	11/4/2008 21:16	499	Precinct Tabulator	36	416	17	0	0	433	535	433	187	155	91	433	186	155	91	1	0	1	0	0	0	0	0	0	0	187	155	91	433	0	0	0
	TOTAL	26		16388		2431	14148	924	16	0	15088	18819	15088	6320	5267	3393	14980	6304	5255	3495	22	12	15	2	9	6	1	1	1	3	6321	5270	3497	15088	0	1	0
LINCOLN	ALTA VISTA TWP	0005	11/4/2008 22:18	137	Precinct Tabulator	9	101	10	0	0	111	146	111	48	46	17	111	48	45	17	0	0	0	0	0	0	0	0	0	-1	48	45	17	110	0	0	0
	ARCO	0010	11/4/2008 22:18	57	Precinct Tabulator	4	33	6	0	0	39	61	39	13	20	6	39	13	20	6	0	0	0	0	0	0	0	0	0	0	13	20	6	39	0	0	0
	ASH LAKE TWP	0015	11/4/2008 22:18	116	Precinct Tabulator	7	87	4	0	0	91	123	91	34	46	8	88	34	46	10	0	0	0	0	0	0	0	0	0	0	34	46	10	90	0	0	0
	DIAMOND LAKE TWP	0020	11/4/2008 22:18	119	Precinct Tabulator	10	86	11	0	0	97	129	97	54	32	9	95	54	32	11	0	0	0	0	0	0	0	0	0	0	54	32	11	97	0	0	0
	DRAMMEN TWP	0025	11/4/2008 22:18	77	Precinct Tabulator	3	57	4	0	0	61	80	61	34	23	4	61	34	23	4	0	0	0	0	0	0	0	0	0	0	34	23	4	61	0	0	0
	HANSONVILLE TWP	0030	11/4/2008 22:18	63	Precinct Tabulator	5	57	5	0	0	62	68	62	29	27	5	61	29	27	6	0	0	0	0	0	0	0	0	0	0	29	27	6	62	0	0	0
	HENDRICKS	0035	11/4/2008 22:18	425	Precinct Tabulator	25	301	50	0	0	351	450	351	155	142	45	342	155	142	54	0	0	0	0	0	0	0	0	0	0	155	142	54	351	0	0	0
	HENDRICKS TWP	0040	11/4/2008 22:18	140	Precinct Tabulator	7	104	16	0	0	120	147	120	64	41	15	120	64	41	15	0	0	0	0	0	0	0	0	0	0	64	41	15	120	0	0	0
	HOPE TWP	0045	11/4/2008 22:18	172	Precinct Tabulator	7	134	13	0	0	147	179	147	82	52	12	146	82	52	13	0	0	0	0	0	0	0	0	0	0	82	52	13	147	0	0	0
	IVANHOE	0050	11/4/2008 22:18	420	Precinct Tabulator	36	319	38	0	0	357	456	357	118	190	42	350	118	190	50	0	0	0	0	0	0	0	0	0	0	118	190	50	358	0	1	0
	LAKE BENTON	0055	11/4/2008 22:18	435	Precinct Tabulator	32	336	18	0	1	355	467	355	187	118	44	349	187	118	50	0	0	0	0	0	0	0	0	0	0	187	118	50	355	0	0	0
	LAKE BENTON TWP	0060	11/4/2008 22:18	137	Precinct Tabulator	12	102	12	0	0	114	149	114	68	28	14	110	69	28	17	0	0	0	0	0	0	0	0	1	0	69	28	17	114	0	0	0
	LAKE STAY TWP	0065	11/4/2008 22:18	94	Precinct Tabulator	5	73	2	0	0	75	99	75	36	26	10	72	36	26	13	0	0	0	0	0	0	0	0	0	0	36	26	13	75	0	0	0
	LIMESTONE	0070	11/4/2008 22:18	94	Precinct Tabulator	2	71	1	0	0	72	96	72	47	19	6	72	47	19	6	0	0	0	0	0	0	0	0	0	0	47	19	6	72	0	0	0
	MARBLE TWP	0075	11/4/2008 22:18	105	Precinct Tabulator	9	85	2	0	0	87	114	87	26	47	13	86	26	47	14	0	0	0	0	0	0	0	0	0	0	26	47	14	87	0	0	0
	MARSHFIELD TWP	0080	11/4/2008 22:18	140	Precinct Tabulator	9	115	10	0	0	125	149	125	59	47	18	124	59	47	19	0	0	0	0	0	0	0	0	0	0	59	47	19	125	0	0	0
	ROYAL TWP	0085	11/4/2008 22:18	122	Precinct Tabulator	4	84	2	0	0	86	126	86	30	38	15	83	30	38	18	0	0	0	0	0	0	0	0	0	0	30	38	18	86	0	0	0
	SHAOKATAN TWP	0090	11/4/2008 22:18	137	Precinct Tabulator	8	104	11	0	0	115	145	115	61	35	17	113	61	35	19	0	0	0	0	0	0	0	0	0	0	61	35	19	115	0	0	0
	TYLER	0095	11/4/2008 22:18	707	Precinct Tabulator	88	559	41	1	0	601	795	601	257	267	71	595	257	267	77	0	0	0	0	0	0	0	0	0	0	257	267	77	601	0	0	0
	VERDI TWP	0100	11/4/2008 22:18	121	Precinct Tabulator	6	80	13	0	0	93	127	93	61	29	2	92	61	29	3	0	0	0	0	0	0	0	0	0	0	61	29	3	93	0	0	0
	TOTAL	20		3818		288	2888	269	1	1	3159	4106	3159	1463	1273	373	3109	1464	1272	422	0	0	0	0	0	0	0	0	1	-1	1464	1272	422	3158	0	1	0
LYON	AMIRET TWP	0005	11/4/2008 23:09	149	Precinct Tabulator	8	125	6	0	0	131	157	131	79	31	18	128	79	31	21	0	0	0	0	0	0	0	0	0	0	79	31	21	131	0	0	0
	BALATON	0010	11/4/2008 23:09	409	Precinct Tabulator	42	283	31	0	0	314	451	314	147	102	58	307	147	102	65	0	0	0	0	0	0	0	0	0	0	147	102	65	314	0	0	0
	CLIFTON TWP	0015	11/4/2008 21:29	161	Precinct Tabulator	15	114	10	0	0	124	176	124	66	40	15	121	66	40	18	0	0	0	0	0	0	0	0	0	0	66	40	18	124	0	0	0
	COON CREEK TWP	0020	11/4/2008 22:36	152	Precinct Tabulator	16	132	6	0	0	138	168	138	63	43	30	136	63	43	32	0	0	0	0	0	0	0	0	0	0	63	43	32	138	0	0	0
	COTTONWOOD	0025	11/4/2008 23:09	736	Precinct Tabulator	93	578	39	0	0	617	829	617	277	213	122	612	277	213	127	0	0	0	0	0	0	0	0	0	0	277	213	127	617	0	0	0
	CUSTER TWP	0030	11/4/2008 21:39	135	Precinct Tabulator	7	95	4	0	0	99	142	99	37	24	38	99	37	24	38	0	0	0	0	0	0	0	0	0	0	37	24	38	99	0	0	0
	EIDSVOLD TWP	0035	11/4/2008 21:50	134	Precinct Tabulator	11	111	6	0	0	117	145	117	54	41	20	115	54	41	22	0	0	0	0	0	0	0	0	0	0	54	41	22	117	0	0	0
	FAIRVIEW TWP	0040	11/4/2008 22:52	252	Precinct Tabulator	35	215	15	0	0	230	287	230	112	74	41	227	111	75	44	0	0	0	0	0	0	0	0	-1	1	111	75	44	230	0	0	0
	FLORENCE	0045	11/4/2008 20:26	22	Precinct Tabulator	0	0	20	0	0	20	22	20	8	6	6	20	8	6	6	0	0	0	0	0	0	0	0	0	0	8	6	6	20	0	0	0
	GARVIN	0050	11/4/2008 21:39	76	Precinct Tabulator	7	58	1	0	0	59	83	59	16	30	12	58	16	30	13	0	0	0	0	0	0	0	0	0	0	16	30	13	59	0	0	0
	GHENT	0055	11/4/2008 22:03	200	Precinct Tabulator	50	201	8	0	0	209	250	209	68	101	37	206	68	101	40	0	0	0	0	0	0	0	0	0	0	68	101	40	209	0	0	0
	GRANDVIEW TWP	0060	11/4/2008 21:03	178	Precinct Tabulator	6	0	150	0	0	150	184	150	90	39	20	149	90	39	21	0	0	0	0	0	0	0	0	0	0	90	39	21	150	0	0	0
	ISLAND LAKE TWP	0065	11/4/2008 22:36	132	Precinct Tabulator	11	103	4	0	0	107	143	107	59	31	17	107	59	31	17	0	0	0	0	0	0	0	0	0	0	59	31	17	107	0	0	0
	LAKE MARSHALL TWP	0070	11/4/2008 21:16	377	Precinct Tabulator	41	310	30	0	0	340	418	340	190	95	53	338	189	94	55	1	1	1	0	0	0	0	1	0	-1	190	94	56	340	0	0	0
	LUCAS TWP	0075	11/4/2008 23:09	139	Precinct Tabulator	11	111	4	0	0	115	150	115	77	19	19	115	77	19	19	0	0	0	0	0	0	0	0	0	0	77	19	19	115	0	0	0
	LYND	0080	11/4/2008 22:36	204	Precinct Tabulator	28	169	7	0	0	176	232	176	83	67	24	174	83	67	26	0	0	0	0	0	0	0	0	0	0	83	67	26	176	0	0	0
	LYND TWP	0085	11/4/2008 22:36	300	Precinct Tabulator	32	247	24	1	0	272	332	272	144	80	46	270	144	80	48	0	0	0	0	0	0	0	0	0	0	144	80	48	272	0	0	0
	LYONS TWP	0090	11/4/2008 22:36	132	Precinct Tabulator	10	107	3	0	0	110	142	110	63	27	20	110	63	27	20	0	0	0	0	0	0	0	0	0	0	63	27	20	110	0	0	0
	MARSHALL W-1	0095	11/4/2008 23:09	2309	Precinct Tabulator	580	1841	184	1	0	2026	2889	2026	953	751	282	1986	953	751	322	0	0	0	0	0	0	0	0	0	0	953	751	322	2026	0	0	0
	MARSHALL W-2	0105	11/4/2008 23:28	2719	Precinct Tabulator	435	2212	198	4	0	2414	3154	2414	1192	812	392	2396	1192	812	408	2	0	1	0	0	0	1	0	1	0	1193	812	409	2414	0	0	0
	MARSHALL W-3	0115	11/4/2008 23:09	2449	Precinct Tabulator	464	1932	139	2	0	2073	2913	2073	984	750	313	2047	983	748	338	2	2	1	1	1	1	0	0	1	0	985	750	338	2073	0	0	0
	MINNEOTA	0125	11/4/2008 22:18	812	Precinct Tabulator	139	659	45	0	0	704	951	704	310	270	114	694	310	270	124	0	0	0	0	0	0	0	0	0	0	310	270	124	704	0	0	0
	MONROE TWP	0130	11/4/2008 21:16	151	Precinct Tabulator	10	108	9	0	0	117	161	117	60	37	19	116	60	37	20	0	0	0	0	0	0	0	0	0	0	60	37	20	117	0	0	0
	NORDLAND TWP	0135	11/4/2008 21:50	132	Precinct Tabulator	13	116	4	0	0	120	145	120	69	31	19	119	69	31	20	0	0	0	0	0	0	0	0	0	0	69	31	20	120	0	0	0
	ROCK LAKE TWP	0140	11/4/2008 23:09	192	Precinct Tabulator	17	150	7	0	0	157	209	157	81	48	26	155	81	48	28	0	0	0	0	0	0	0	0	0	0	81	48	28	157	0	0	0
	RUSSELL	0145	11/4/2008 22:36	224	Precinct Tabulator	21	165	9	0	0	174	245	174	53	70	48	171	53	70	51	0	0	0	0	0	0	0	0	0	0	53	70	51	174	0	0	0
	SHELBURNE TWP	0150	11/4/2008 23:09	112	Precinct Tabulator	12	81	4	0	0	85	124	85	42	26	16	84	42	26	17	0	0	0	0	0	0	0	0	0	0	42	26	17	85	0	0	0
	SODUS TWP	0155	11/4/2008 23:09	173	Precinct Tabulator	8	147	8	0	0	155	181	155	85	36	32	153	85	36	34	0	0	0	0	0	0	0	0	0	0	85	36	34	155	0	0	0
	STANLEY TWP	0160	11/4/2008 23:09	147	Precinct Tabulator	7	112	7	0	0	119	154	119	75	25	19	119	75	25	19	0	0	0	0	0	0	0	0	0	0	75	25	19	119	0	0	0
	TAUNTON	0165	11/4/2008 21:16	97	Precinct Tabulator	5	78	4	0	0	82	102	82	23	45	13	81	23	45	14	0	0	0	0	0	0	0	0	0	0	23	45	14	82	0	0	0
	TRACY W-1	0170	11/4/2008 23:09	1150	Precinct Tabulator	173	887	91	0	0	978	1323	978	409	374	181	964	410	374	194	0	0	0	0	0	0	0	0	1	0	410	374	194	978	0	0	0
	VALLERS TWP	0180	11/4/2008 23:09	134	Precinct Tabulator	8	100	5	0	0	105	142	105	52	33	20	105	52	33	20	0	0	0	0	0	0	0	0	0	0	52	33	20	105	0	0	0
	WESTERHEIM TWP	0185	11/4/2008 21:50	161	Precinct Tabulator	12	126	10	0	0	136	173	136	66	39	29	134	66	39	31	0	0	0	0	0	0	0	0	0	0	66	39	31	136	0	0	0
	TOTAL	33		14850		2327	11673	1092	8	0	12773	17177	12773	6087	4410	2119	12616	6085	4408	2272	5	3	3	1	1	1	1	1	2	0	6089	4410	2274	12773	0	0	0
MCLEOD	ACOMA TOWNSHIP	0005	11/4/2008 23:28	756	Precinct Tabulator	97	565	55	0	0	717	853	620	344	184	186	714	344	184	188	1	0	0	0	0	0	1	0	0	0	344	184	189	717	0	0	0
	BERGEN TOWNSHIP	0010	11/4/2008 21:50	555	Precinct Tabulator	61	412	37	0	0	510	616	449	294	106	108	508	294	106	110	0	0	0	0	0	0	0	0	0	0	294	106	110	510	0	0	0
	BISCAY CITY	0015	11/4/2008 22:18	78	Precinct Tabulator	12	54	5	0	0	65	84	59	21	23	20	64	21	23	21	0	0	0	0	0	0	0	0	0	0	21	23	21	65	0	0	0
	BROWNTON CITY	0020	11/4/2008 22:18	516	Precinct Tabulator	50	358	32	1	0	441	566	391	187	140	101	428	187	140	116	1	0	0	0	0	0	1	0	0	0	187	140	117	444	0	3	0
	COLLINS TOWNSHIP	0025	11/4/2008 23:28	345	Precinct Tabulator	25	237	24	0	0	286	370	261	133	86	66	285	133	86	67	0	0	0	0	0	0	0	0	0	0	133	86	67	286	0	0	0
	GLENCOE CITY P-1	0030	11/4/2008 22:03	451	Precinct Tabulator	84	451	48	0	0	583	769	499	288	163	128	579	288	163	132	0	0	0	0	0	0	0	0	0	0	288	163	132	583	0	0	0
	GLENCOE CITY P-2	0035	11/4/2008 22:03	818	Precinct Tabulator	137	543	55	0	0	735	955	598	331	235	162	728	331	235	169	0	0	0	0	0	0	0	0	0	0	331	235	169	735	0	0	0
	GLENCOE CITY P-3	0040	11/4/2008 22:03	841	Precinct Tabulator	145	605	28	0	0	778	986	633	339	241	193	773	339	241	197	0	1	0	0	0	1	0	0	0	1	339	242	197	778	0	0	0
	GLENCOE CITY P-4	0045	11/4/2008 22:03	575	Precinct Tabulator	95	358	23	1	0	477	670	382	241	131	103	475	241	131	104	1	0	1	0	0	0	0	0	1	0	242	131	104	477	0	0	0
	GLENCOE TOWNSHIP	0050	11/4/2008 23:09	350	Precinct Tabulator	28	258	17	0	0	303	378	275	155	67	80	302	155	67	81	0	0	0	0	0	0	0	0	0	0	155	67	81	303	0	0	0
	HALE TOWNSHIP	0055	11/4/2008 22:52	541	Precinct Tabulator	64	413	20	0	0	497	605	433	230	134	128	492	229	134	133	1	0	1	0	0	0	0	0	0	0	230	134	133	497	0	0	0
	HASSAN VALLEY TOWNSHIP	0060	11/4/2008 22:52	440	Precinct Tabulator	44	335	28	0	0	407	484	363	209	116	78	403	206	116	82	2	0	0	2	0	0	0	0	-1	0	208	116	82	406	0	0	0
	HELEN TOWNSHIP	0065	11/4/2008 21:50	553	Precinct Tabulator	68	414	40	0	0	522	621	454	280	108	132	520	280	108	134	0	0	0	0	0	0	0	0	0	0	280	108	134	522	0	0	0
	HUTCHINSON CITY P-1	0070	11/5/2008 1:08	2257	Precinct Tabulator	524	1315	186	0	0	2025	2781	1501	885	676	450	2011	885	676	463	1	0	0	0	0	0	1	0	0	0	885	676	464	2025	0	0	0
	HUTCHINSON CITY P-2	0075	11/5/2008 1:08	2499	Precinct Tabulator	633	1452	180	0	0	2265	3132	1632	1102	687	454	2243	1101	687	476	0	0	0	0	0	0	0	0	-1	0	1101	687	476	2264	0	0	0
	HUTCHINSON CITY P-3	0080	11/5/2008 1:08	3045	Precinct Tabulator	586	1973	269	0	0	2828	3631	2242	1358	885	557	2800	1358	884	581	2	3	0	2	2	0	0	1	2	1	1360	886	582	2828	0	0	0
	HUTCHINSON TOWNSHIP	0095	11/4/2008 22:52	778	Precinct Tabulator	88	602	44	0	0	734	866	646	376	198	159	733	376	198	160	0	0	0	0	0	0	0	0	0	0	376	198	160	734	0	0	0
	LESTER PRAIRIE CITY	0100	11/4/2008 23:53	850	Precinct Tabulator	235	610	23	0	0	868	1085	633	413	207	238	858	412	206	247	1	1	0	0	1	0	0	1	-1	0	412	207	248	867	0	0	0
	LYNN TOWNSHIP	0105	11/4/2008 21:39	348	Precinct Tabulator	40	285	14	0	0	339	388	299	175	83	78	336	175	83	81	0	0	0	0	0	0	0	0	0	0	175	83	81	339	0	0	0
	PENN TOWNSHIP	0110	11/4/2008 22:52	211	Precinct Tabulator	22	157	7	0	0	186	233	164	88	54	44	186	88	54	44	0	0	0	0	0	0	0	0	0	0	88	54	44	186	0	0	0
	PLATO CITY	0115	11/4/2008 21:50	209	Precinct Tabulator	35	151	8	0	0	194	244	159	101	46	43	190	101	46	47	0	0	0	0	0	0	0	0	0	0	101	46	47	194	0	0	0
	RICH VALLEY TOWNSHIP	0120	11/4/2008 22:18	462	Precinct Tabulator	62	299	28	0	0	389	524	327	191	103	94	388	191	103	95	0	0	0	0	0	0	0	0	0	0	191	103	95	389	0	0	0
	ROUND GROVE TOWNSHIP	0125	11/4/2008 21:39	190	Precinct Tabulator	18	141	7	0	0	166	208	148	74	40	51	165	74	40	52	0	0	0	0	0	0	0	0	0	0	74	40	52	166	0	0	0
	SILVER LAKE CITY	0130	11/4/2008 22:36	435	Precinct Tabulator	90	299	7	0	0	396	525	306	146	129	118	393	145	129	121	1	0	0	1	0	0	0	0	0	0	146	129	121	396	0	0	0
	STEWART CITY	0135	11/4/2008 23:28	362	Precinct Tabulator	49	238	19	0	0	306	411	257	115	109	79	303	115	109	81	1	0	0	0	0	0	1	0	0	0	115	109	82	306	0	0	0
	SUMTER TOWNSHIP	0140	11/4/2008 22:18	339	Precinct Tabulator	35	265	14	0	0	314	374	279	139	82	90	311	139	82	93	0	0	0	0	0	0	0	0	0	0	139	82	93	314	0	0	0
	WINSTED CITY	0145	11/4/2008 23:33	1329	Precinct Tabulator	264	866	82	0	0	1213	1593	948	607	301	296	1204	607	299	304	1	2	1	0	2	0	0	0	1	0	608	301	304	1213	0	0	0
	WINSTED TOWNSHIP	0150	11/4/2008 22:18	640	Precinct Tabulator	61	491	28	0	0	580	701	519	270	160	143	573	268	160	150	2	0	2	0	0	0	0	0	0	0	270	160	150	580	0	0	0
	TOTAL	28		21007		3646	14147	1328	2	0	19124	24653	15477	9092	5494	4379	18965	9083	5490	4529	15	7	5	5	5	1	4	2	1	2	9093	5496	4535	19124	0	3	0
MAHNOMEN	BEAULIEU TWP	0005	11/4/2008 21:16	78	Precinct Tabulator	5	56	3	0	0	59	83	59	30	20	9	59	30	20	9	0	0	0	0	0	0	0	0	0	0	30	20	9	59	0	0	0
	BEJOU	0010	11/4/2008 21:29	62	Precinct Tabulator	5	48	0	0	0	48	67	48	14	27	7	48	14	27	7	0	0	0	0	0	0	0	0	0	0	14	27	7	48	0	0	0
	BEJOU TWP	0015	11/4/2008 21:29	56	Precinct Tabulator	3	46	3	0	0	49	59	49	19	20	9	48	19	20	10	0	0	0	0	0	0	0	0	0	0	19	20	10	49	0	0	0
	CHIEF TWP	0020	11/4/2008 21:39	86	Precinct Tabulator	2	69	2	0	0	71	88	71	30	31	8	69	30	31	10	0	0	0	0	0	0	0	0	0	0	30	31	10	71	0	0	0
	CLOVER TWP	0025	11/4/2008 22:18	54	Precinct Tabulator	8	31	1	0	0	32	62	32	9	21	2	32	9	21	2	0	0	0	0	0	0	0	0	0	0	9	21	2	32	0	0	0
	GREGORY TWP	0030	11/4/2008 20:56	58	Precinct Tabulator	2	45	2	0	0	47	60	47	18	24	3	45	18	24	5	0	0	0	0	0	0	0	0	0	0	18	24	5	47	0	0	0
	HEIER TWP	0035	11/4/2008 22:18	91	Precinct Tabulator	16	87	3	0	0	90	107	90	41	33	16	90	41	33	16	0	0	0	0	0	0	0	0	0	0	41	33	16	90	0	0	0
	ISLAND LAKE TWP	0040	11/4/2008 22:03	118	Precinct Tabulator	28	111	5	0	0	116	146	116	56	42	16	114	56	42	18	0	0	0	0	0	0	0	0	0	0	56	42	18	116	0	0	0
	LA GARDE TWP	0045	11/4/2008 21:50	94	Precinct Tabulator	13	64	9	1	0	74	107	74	33	32	6	71	33	32	9	0	0	0	0	0	0	0	0	0	0	33	32	9	74	0	0	0
	LAKE GROVE TWP	0050	11/4/2008 22:03	109	Precinct Tabulator	6	82	6	0	0	88	115	88	37	45	5	87	37	45	5	0	1	0	0	1	0	0	0	0	1	37	46	5	88	0	0	0
	MAHNOMEN	0055	11/4/2008 21:50	714	Precinct Tabulator	56	476	54	0	0	530	770	530	185	246	91	522	185	246	98	1	0	0	0	0	1	0	0	0	1	185	247	98	530	0	0	0
	MARSH CREEK TWP	0060	11/4/2008 21:16	76	Precinct Tabulator	4	48	7	0	0	55	80	55	23	18	13	54	23	18	14	0	0	0	0	0	0	0	0	0	0	23	18	14	55	0	0	0
	OAKLAND TWP	0065	11/4/2008 21:39	154	Precinct Tabulator	10	125	10	0	0	135	164	135	46	52	34	132	46	52	37	0	0	0	0	0	0	0	0	0	0	46	52	37	135	0	0	0
	PEMBINA TWP	0070	11/4/2008 21:50	307	Precinct Tabulator	46	253	17	0	0	270	353	270	110	117	38	265	110	117	42	1	1	0	0	0	1	0	0	0	1	110	118	42	270	0	0	0
	POPPLE GROVE TWP	0075	11/4/2008 22:03	83	Precinct Tabulator	8	63	8	0	0	71	91	71	24	39	8	71	24	39	8	0	0	0	0	0	0	0	0	0	0	24	39	8	71	0	0	0
	ROSEDALE TWP	0080	11/4/2008 20:56	107	Precinct Tabulator	4	85	4	0	0	89	111	89	48	32	8	88	48	32	9	0	0	0	0	0	0	0	0	0	0	48	32	9	89	0	0	0
	TWIN LAKES TWP	0085	11/4/2008 22:36	385	Precinct Tabulator	44	222	8	0	0	230	429	230	43	167	16	226	43	167	20	0	0	0	0	0	0	0	0	0	0	43	167	20	230	0	0	0
	LITTLE ELBOW TWP	0090	11/4/2008 22:36	152	Precinct Tabulator	24	104	19	0	0	123	176	123	31	76	15	122	31	76	16	0	0	0	0	0	0	0	0	0	0	31	76	16	123	0	0	0
	WAUBUN	0095	11/4/2008 22:18	262	Precinct Tabulator	14	173	9	0	1	183	276	183	61	96	21	178	61	96	25	1	0	0	0	0	1	0	0	0	1	61	97	25	183	0	0	0
	TOTAL	19		3046		298	2188	170	1	1	2360	3344	2360	858	1138	325	2321	858	1138	360	3	2	0	0	1	3	0	0	0	4	858	1142	360	2360	0	0	0
MARSHALL	AGDER TWP.	0005	11/4/2008 22:52	67	Precinct Tabulator	7	57	7	0	0	64	74	64	40	16	5	61	40	16	8	0	0	0	0	0	0	0	0	0	0	40	16	8	64	0	0	0
	ALMA TWP.	0010	11/4/2008 21:50	55	Precinct Tabulator	2	47	2	0	0	49	57	49	19	17	11	47	19	17	11	0	0	0	0	0	0	0	0	0	0	19	17	11	47	0	0	0
	ALVARADO	0015	11/4/2008 23:28	181	Precinct Tabulator	12	144	12	0	0	156	193	156	77	55	20	152	77	55	24	0	0	0	0	0	0	0	0	0	0	77	55	24	156	0	0	0
	ARGYLE	0020	11/4/2008 23:28	364	Precinct Tabulator	35	309	22	0	0	331	399	331	152	143	29	324	152	143	36	0	0	0	0	0	0	0	0	0	0	152	143	36	331	0	0	0
	AUGSBURG TWP.	0025	11/4/2008 22:52	45	Precinct Tabulator	1	37	1	0	0	38	46	38	23	8	6	37	23	8	6	1	0	0	0	0	0	1	0	0	0	23	8	7	38	0	0	0
	BIG WOODS TWP.	0030	11/4/2008 21:29	30	Precinct Tabulator	3	25	3	0	0	28	33	28	11	11	4	26	12	11	5	0	0	0	0	0	0	0	0	1	0	12	11	5	28	0	0	0
	BLOOMER TWP.	0035	11/4/2008 22:36	54	Precinct Tabulator	9	54	0	0	0	54	63	54	27	20	6	53	27	20	7	0	0	0	0	0	0	0	0	0	0	27	20	7	54	0	0	0
	BOXVILLE TWP.	0040	11/4/2008 22:03	24	Precinct Tabulator	3	19	3	0	0	22	27	22	16	2	4	22	16	2	4	0	0	0	0	0	0	0	0	0	0	16	2	4	22	0	0	0
	CEDAR TWP.	0045	11/4/2008 21:29	56	Precinct Tabulator	0	40	0	1	0	41	56	40	19	13	9	41	19	13	9	0	0	0	0	0	0	0	0	0	0	19	13	9	41	0	0	0
	COMO TWP.	0050	11/4/2008 23:28	30	Precinct Tabulator	1	26	1	0	0	27	31	27	5	18	4	27	5	18	4	0	0	0	0	0	0	0	0	0	0	5	18	4	27	0	0	0
	COMSTOCK TWP.	0055	11/4/2008 22:52	79	Precinct Tabulator	9	61	9	0	0	70	88	70	42	25	3	70	42	25	3	0	0	0	0	0	0	0	0	0	0	42	25	3	70	0	0	0
	DONNELLY TWP.	0060	11/4/2008 22:36	16	Precinct Tabulator	1	15	1	0	0	16	17	16	10	6	0	16	10	6	0	0	0	0	0	0	0	0	0	0	0	10	6	0	16	0	0	0
	EAGLE POINT TWP.	0065	11/4/2008 21:50	20	Precinct Tabulator	0	17	0	0	0	17	20	17	7	10	0	17	7	10	0	0	0	0	0	0	0	0	0	0	0	7	10	0	17	0	0	0
	EAST PARK TWP.	0070	11/4/2008 21:16	10	Precinct Tabulator	0	7	0	0	0	7	10	7	0	5	2	7	0	5	2	0	0	0	0	0	0	0	0	0	0	0	5	2	7	0	0	0
	EAST VALLEY TWP.	0075	11/4/2008 21:29	26	Precinct Tabulator	3	26	0	0	0	26	29	26	15	10	1	26	15	10	1	0	0	0	0	0	0	0	0	0	0	15	10	1	26	0	0	0
	ECKVOLL TWP.	0080	11/4/2008 22:18	48	Precinct Tabulator	3	40	2	0	0	42	51	42	12	22	8	42	12	22	8	0	0	0	0	0	0	0	0	0	0	12	22	8	42	0	0	0
	ESPELIE TWP.	0085	11/4/2008 22:52	26	Precinct Tabulator	2	20	2	0	0	22	28	22	4	11	6	21	4	11	7	0	0	0	0	0	0	0	0	0	0	4	11	7	22	0	0	0
	EXCEL TWP.	0090	11/5/2008 0:18	168	Precinct Tabulator	19	139	14	0	0	153	187	153	75	49	19	143	75	49	19	0	0	0	0	0	0	0	0	0	0	75	49	19	143	0	0	0
	FOLDAHL TWP.	0095	11/4/2008 21:50	50	Precinct Tabulator	6	47	6	0	0	53	56	53	19	25	4	48	19	25	8	0	0	0	0	0	0	0	0	0	0	19	25	8	52	0	0	0
	FORK TWP.	0100	11/4/2008 22:03	8	Precinct Tabulator	0	8	0	0	0	8	8	8	4	2	2	8	4	2	2	0	0	0	0	0	0	0	0	0	0	4	2	2	8	0	0	0
	GRAND PLAIN TWP.	0105	11/4/2008 21:29	34	Precinct Tabulator	0	30	0	0	0	30	34	30	10	13	7	30	10	13	7	0	0	0	0	0	0	0	0	0	0	10	13	7	30	0	0	0
	GRYGLA	0110	11/4/2008 21:29	128	Precinct Tabulator	3	98	3	0	0	101	131	101	29	50	18	97	29	50	21	1	0	0	0	0	1	0	0	0	1	29	51	21	101	0	0	0
	HOLT	0115	11/4/2008 22:03	45	Precinct Tabulator	0	34	0	1	0	35	45	35	20	11	3	34	20	11	4	0	0	0	0	0	0	0	0	0	0	20	11	4	35	0	0	0
	HOLT TWP.	0120	11/4/2008 23:28	76	Precinct Tabulator	6	60	8	0	0	68	82	68	40	14	11	65	40	14	11	0	0	0	0	0	0	0	0	0	0	40	14	11	65	0	0	0
	HUNTLY TWP.	0125	11/4/2008 22:03	49	Precinct Tabulator	1	38	1	0	0	39	50	39	18	12	6	36	18	12	6	0	0	0	0	0	0	0	0	0	0	18	12	6	36	0	0	0
	LINCOLN TWP.	0130	11/4/2008 22:18	69	Precinct Tabulator	0	60	0	0	0	60	69	60	30	23	5	58	30	23	7	0	0	0	0	0	0	0	0	0	0	30	23	7	60	0	0	0
	LINSELL TWP.	0135	11/4/2008 23:33	20	Precinct Tabulator	1	18	1	0	0	19	21	19	8	7	4	19	8	7	4	0	0	0	0	0	0	0	0	0	0	8	7	4	19	0	0	0
	MCCREA TWP.	0140	11/5/2008 0:18	161	Precinct Tabulator	10	139	12	0	0	151	171	151	87	37	22	146	88	37	26	0	0	0	0	0	0	0	0	0	0	88	37	26	151	0	0	0
	MARSH GROVE TWP.	0145	11/4/2008 23:33	84	Precinct Tabulator	1	72	1	0	0	73	85	73	36	19	18	73	36	19	18	0	0	0	0	0	0	0	0	0	0	36	19	18	73	0	0	0
	MIDDLE RIVER	0150	11/4/2008 23:48	151	Precinct Tabulator	7	137	7	0	0	144	158	144	56	58	23	137	56	58	26	0	1	0	0	0	1	0	0	0	1	56	59	26	141	0	0	0
	MIDDLE RIVER TWP.	0155	11/4/2008 23:28	54	Precinct Tabulator	2	46	1	0	0	47	56	47	24	16	6	46	24	16	7	0	0	0	0	0	0	0	0	0	0	24	16	7	47	0	0	0
	MOOSE RIVER TWP.	0160	11/4/2008 23:33	20	Precinct Tabulator	1	19	1	0	0	20	21	20	12	7	0	19	12	7	1	0	0	0	0	0	0	0	0	0	0	12	7	1	20	0	0	0
	MOYLAN TWP.	0165	11/4/2008 22:03	74	Precinct Tabulator	1	63	0	0	0	63	75	63	23	32	7	62	23	32	9	0	0	0	0	0	0	0	0	0	0	23	32	9	64	0	1	0
	NELSON PARK TWP.	0170	11/4/2008 22:03	94	Precinct Tabulator	2	77	2	0	0	79	96	79	36	31	10	77	36	31	12	0	0	0	0	0	0	0	0	0	0	36	31	12	79	0	0	0
	NEWFOLDEN	0175	11/4/2008 23:28	166	Precinct Tabulator	23	127	24	0	0	151	189	151	76	50	19	145	76	50	25	0	0	0	0	0	0	0	0	0	0	76	50	25	151	0	0	0
	NEW FOLDEN TWP.	0180	11/4/2008 23:33	131	Precinct Tabulator	8	98	10	0	0	108	139	108	58	28	20	106	58	28	22	0	0	0	0	0	0	0	0	0	0	58	28	22	108	0	0	0
	NEW MAINE TWP.	0185	11/4/2008 23:28	110	Precinct Tabulator	1	96	1	0	0	97	111	97	48	34	13	95	48	34	15	0	0	0	0	0	0	0	0	0	0	48	34	15	97	0	0	0
	NEW SOLUM TWP.	0190	11/4/2008 22:36	162	Precinct Tabulator	13	131	0	8	0	139	175	139	60	54	23	137	60	54	25	0	0	0	0	0	0	0	0	0	0	60	54	25	139	0	0	0
	OAK PARK TWP.	0195	11/4/2008 22:18	87	Precinct Tabulator	3	67	3	0	0	70	90	70	27	33	7	67	27	33	10	0	0	0	0	0	0	0	0	0	0	27	33	10	70	0	0	0
	OSLO	0200	11/4/2008 23:28	131	Precinct Tabulator	11	111	11	0	0	122	142	122	45	63	13	121	45	63	14	0	0	0	0	0	0	0	0	0	0	45	63	14	122	0	0	0
	PARKER TWP.	0205	11/4/2008 21:16	24	Precinct Tabulator	2	21	3	0	0	24	26	24	8	13	1	22	8	13	1	0	0	0	0	0	0	0	0	0	0	8	13	1	22	0	0	0
	ROLLIS TWP.	0210	11/4/2008 22:52	83	Precinct Tabulator	6	64	2	6	0	72	89	72	26	36	10	72	26	36	10	0	0	0	0	0	0	0	0	0	0	26	36	10	72	0	0	0
	SINNOTT TWP.	0215	11/4/2008 21:50	22	Precinct Tabulator	0	17	0	0	0	17	22	17	10	6	1	17	10	6	1	0	0	0	0	0	0	0	0	0	0	10	6	1	17	0	0	0
	SPRUCE VALLEY TWP.	0220	11/4/2008 22:52	106	Precinct Tabulator	12	72	12	0	0	84	118	84	37	32	14	83	37	32	15	0	0	0	0	0	0	0	0	0	0	37	32	15	84	0	0	0
	STEPHEN	0225	11/4/2008 21:50	358	Precinct Tabulator	45	277	0	18	0	295	403	295	161	120	53	334	161	120	59	0	0	0	0	0	0	0	0	0	0	161	120	59	340	39	45	0
	STRANDQUIST	0230	11/4/2008 21:50	49	Precinct Tabulator	0	25	0	0	0	25	49	25	3	20	1	24	3	20	2	0	0	0	0	0	0	0	0	0	0	3	20	2	25	0	0	0
	TAMARAC TWP.	0235	11/4/2008 23:28	49	Precinct Tabulator	2	39	2	0	0	41	51	41	25	10	5	40	25	10	6	0	0	0	0	0	0	0	0	0	0	25	10	6	41	0	0	0
	THIEF LAKE TWP.	0240	11/4/2008 22:18	41	Precinct Tabulator	0	37	0	0	0	37	41	37	18	14	5	37	18	14	5	0	0	0	0	0	0	0	0	0	0	18	14	5	37	0	0	0
	VALLEY TWP.	0245	11/4/2008 22:52	99	Precinct Tabulator	5	80	7	0	0	87	104	87	47	30	10	87	47	30	10	0	0	0	0	0	0	0	0	0	0	47	30	10	87	0	0	0
	VEGA TWP.	0250	11/4/2008 22:03	74	Precinct Tabulator	9	69	1	7	0	77	83	77	44	26	7	77	44	26	7	0	0	0	0	0	0	0	0	0	0	44	26	7	77	0	0	0
	VELDT TWP.	0255	11/4/2008 23:48	31	Precinct Tabulator	1	23	2	0	0	25	32	25	10	9	6	25	10	9	6	0	0	0	0	0	0	0	0	0	0	10	9	6	25	0	0	0
	VIKING	0260	11/4/2008 23:28	46	Precinct Tabulator	4	41	4	0	0	45	50	45	21	16	5	42	21	16	8	0	0	0	0	0	0	0	0	0	0	21	16	8	45	0	0	0
	VIKING TWP.	0265	11/4/2008 22:03	90	Precinct Tabulator	6	62	6	0	0	68	96	68	30	21	17	68	30	21	17	0	0	0	0	0	0	0	0	0	0	30	21	17	68	0	0	0
	WANGER TWP.	0270	11/4/2008 23:48	46	Precinct Tabulator	2	32	2	0	0	34	48	34	11	15	5	31	11	15	8	0	0	0	0	0	0	0	0	0	0	11	15	8	34	0	0	0
	WARREN W-1	0275	11/4/2008 23:33	480	Precinct Tabulator	84	396	35	0	0	431	564	431	243	132	50	425	243	132	56	0	0	0	0	0	0	0	0	0	0	243	132	56	431	0	0	0
	WARREN W-2	0280	11/4/2008 23:33	428	Precinct Tabulator	63	335	41	0	0	376	491	376	201	118	46	365	201	118	56	1	0	0	0	0	1	0	0	0	1	201	119	56	376	0	0	0
	WARRENTON TWP.	0285	11/4/2008 23:33	49	Precinct Tabulator	10	44	3	0	0	47	59	47	27	11	8	46	27	11	9	0	0	0	0	0	0	0	0	0	0	27	11	9	47	0	0	0
	WEST VALLEY TWP.	0290	11/4/2008 23:28	67	Precinct Tabulator	0	56	5	4	0	65	67	65	41	18	5	64	41	18	7	0	0	0	0	0	0	0	0	0	0	41	18	7	66	0	1	0
	WHITEFORD TWP.	0295	11/4/2008 22:52	26	Precinct Tabulator	0	22	2	0	0	24	26	24	5	14	5	24	5	14	5	0	0	0	0	0	0	0	0	0	0	5	14	5	24	0	0	0
	WRIGHT TWP.	0300	11/4/2008 23:28	74	Precinct Tabulator	4	63	4	0	0	67	78	67	32	28	7	67	32	28	7	0	0	0	0	0	0	0	0	0	0	32	28	7	67	0	0	0
	TOTAL	60		5445		465	4434	302	44	0	4781	5910	4780	2320	1749	639	4708	2322	1749	729	3	1	0	0	0	3	1	0	1	3	2322	1752	730	4804	39	47	0
MARTIN	CEDAR TWP.	0005	11/4/2008 22:18	151	Precinct Tabulator	12	126	12	0	0	138	163	138	80	31	26	137	80	31	27	0	0	0	0	0	0	0	0	0	0	80	31	27	138	0	0	0
	CENTER CREEK TWP.	0010	11/4/2008 21:50	160	Precinct Tabulator	13	119	8	0	0	127	173	127	59	39	28	126	59	39	29	0	0	0	0	0	0	0	0	0	0	59	39	29	127	0	0	0
	CEYLON	0015	11/4/2008 21:39	213	Precinct Tabulator	20	159	6	0	0	165	233	165	51	67	45	163	51	67	47	0	0	0	0	0	0	0	0	0	0	51	67	47	165	0	0	0
	DUNNELL	0020	11/4/2008 22:03	109	Precinct Tabulator	17	89	6	0	0	95	126	95	43	29	21	93	43	29	22	1	0	0	0	0	1	0	0	0	1	43	30	22	95	0	0	0
	EAST CHAIN TWP.	0025	11/4/2008 21:03	212	Precinct Tabulator	5	162	13	0	0	175	217	175	119	32	23	174	119	32	24	0	0	0	0	0	0	0	0	0	0	119	32	24	175	0	0	0
	ELM CREEK TWP.	0030	11/4/2008 23:28	114	Precinct Tabulator	14	107	2	0	1	110	128	110	51	36	20	107	51	36	23	0	0	0	0	0	0	0	0	0	0	51	36	23	110	0	0	0
	FAIRMONT W-1 P-1	0035	11/4/2008 22:52	794	Precinct Tabulator	58	533	114	0	1	648	852	648	332	191	115	638	332	191	125	0	0	0	0	0	0	0	0	0	0	332	191	125	648	0	0	0
	FAIRMONT W-1 P-2	0040	11/4/2008 22:52	1018	Precinct Tabulator	62	758	84	2	0	844	1080	844	445	256	136	837	446	256	142	0	0	0	0	0	0	0	0	1	0	446	256	142	844	0	0	0
	FAIRMONT W-2 P-1	0050	11/4/2008 23:09	838	Precinct Tabulator	86	631	68	0	0	696	924	699	339	252	98	689	338	252	105	0	0	0	0	0	0	0	0	-1	0	338	252	105	695	0	0	0
	FAIRMONT W-2 P-2	0055	11/4/2008 23:09	1124	Precinct Tabulator	80	776	144	1	0	921	1204	921	484	268	155	907	482	268	168	2	0	0	1	0	0	0	1	-1	0	483	268	169	920	0	0	0
	FAIRMONT W-3 P-1	0065	11/4/2008 23:28	637	Precinct Tabulator	107	461	34	0	0	495	744	495	190	203	96	489	190	203	102	0	0	0	0	0	0	0	0	0	0	190	203	102	495	0	0	0
	FAIRMONT W-3 P-2	0070	11/4/2008 23:28	733	Precinct Tabulator	95	515	50	0	0	565	828	565	244	214	91	549	243	214	107	1	0	1	0	0	0	0	0	0	0	244	214	107	565	0	0	0
	FAIRMONT W-4 P-1	0080	11/4/2008 22:52	733	Precinct Tabulator	83	534	29	0	0	563	816	563	258	203	97	558	256	203	102	0	0	0	0	0	0	0	0	-2	0	256	203	102	561	0	0	0
	FAIRMONT W-4 P-2	0085	11/4/2008 22:52	658	Precinct Tabulator	106	450	39	0	0	489	764	489	166	223	94	483	166	223	100	0	0	0	0	0	0	0	0	0	0	166	223	100	489	0	0	0
	FAIRMONT TWP.	0095	11/4/2008 22:52	197	Precinct Tabulator	9	159	13	0	0	172	206	172	87	49	35	171	87	49	36	0	0	0	0	0	0	0	0	0	0	87	49	36	172	0	0	0
	FOX LAKE TWP.	0100	11/4/2008 21:50	203	Precinct Tabulator	14	159	12	0	0	171	217	171	71	62	36	169	71	62	38	0	0	0	0	0	0	0	0	0	0	71	62	38	171	0	0	0
	FRASER TWP.	0105	11/4/2008 23:28	180	Precinct Tabulator	12	115	11	0	0	126	192	126	75	29	22	126	75	29	22	0	0	0	0	0	0	0	0	0	0	75	29	22	126	0	0	0
	GALENA TWP.	0110	11/4/2008 21:39	155	Precinct Tabulator	17	131	15	0	0	146	172	146	67	53	25	145	67	53	26	0	0	0	0	0	0	0	0	0	0	67	53	26	146	0	0	0
	GRANADA	0115	11/4/2008 21:50	200	Precinct Tabulator	26	154	8	0	0	162	226	162	56	62	43	161	56	62	44	0	0	0	0	0	0	0	0	0	0	56	62	44	162	0	0	0
	JAY TWP.	0120	11/5/2008 0:43	176	Precinct Tabulator	16	137	11	0	0	148	192	148	76	45	27	148	76	45	27	0	0	0	0	0	0	0	0	0	0	76	45	27	148	0	0	0
	LAKE BELT TWP.	0125	11/4/2008 21:29	131	Precinct Tabulator	6	104	5	0	0	109	137	109	45	28	36	109	45	28	36	0	0	0	0	0	0	0	0	0	0	45	28	36	109	0	0	0
	LAKE FREMONT TWP.	0130	11/4/2008 22:03	124	Precinct Tabulator	10	99	6	0	0	105	134	105	61	30	14	105	61	30	14	0	0	0	0	0	0	0	0	0	0	61	30	14	105	0	0	0
	MANYASKA TWP.	0135	11/5/2008 0:43	211	Precinct Tabulator	16	167	10	0	0	177	227	177	83	59	33	175	83	59	35	0	0	0	0	0	0	0	0	0	0	83	59	35	177	0	0	0
	NASHVILLE TWP.	0140	11/4/2008 22:18	140	Precinct Tabulator	19	98	12	0	0	110	159	110	51	35	22	108	51	35	24	0	0	0	0	0	0	0	0	0	0	51	35	24	110	0	0	0
	NORTHROP	0145	11/4/2008 21:16	155	Precinct Tabulator	17	136	2	0	0	138	172	138	64	41	30	135	64	41	33	0	0	0	0	0	0	0	0	0	0	64	41	33	138	0	0	0
	ORMSBY	0150	11/4/2008 22:36	37	Central Count	2	33	0	0	0	33	39	33	12	10	11	33	12	10	11	0	0	0	0	0	0	0	0	0	0	12	10	11	33	0	0	0
	PLEASANT PRAIRIE	0155	11/4/2008 21:29	161	Precinct Tabulator	14	115	10	0	0	125	175	125	59	39	27	125	59	39	27	0	0	0	0	0	0	0	0	0	0	59	39	27	125	0	0	0
	ROLLING GREEN TWP.	0160	11/4/2008 20:56	186	Precinct Tabulator	16	139	7	0	0	146	202	146	69	40	32	141	69	40	37	0	0	0	0	0	0	0	0	0	0	69	40	37	146	0	0	0
	RUTLAND TWP.	0165	11/4/2008 21:16	271	Precinct Tabulator	18	214	14	0	0	228	289	228	106	79	42	227	106	79	43	0	0	0	0	0	0	0	0	0	0	106	79	43	228	0	0	0
	SHERBURN	0170	11/5/2008 0:43	654	Precinct Tabulator	104	531	42	0	0	573	758	573	256	211	101	568	256	211	106	0	0	0	0	0	0	0	0	0	0	256	211	106	573	0	0	0
	SILVER LAKE TWP.	0175	11/4/2008 22:36	377	Precinct Tabulator	24	278	41	0	0	319	401	319	180	81	55	316	180	81	58	0	0	0	0	0	0	0	0	0	0	180	81	58	319	0	0	0
	TENHASSEN TWP.	0180	11/4/2008 20:49	169	Precinct Tabulator	10	136	8	0	0	144	179	144	84	35	25	144	84	35	25	0	0	0	0	0	0	0	0	0	0	84	35	25	144	0	0	0
	TRIMONT	0185	11/5/2008 0:43	423	Precinct Tabulator	87	360	41	0	0	401	510	401	182	142	69	393	182	142	77	0	0	0	0	0	0	0	0	0	0	182	142	77	401	0	0	0
	TRUMAN	0195	11/4/2008 22:36	709	Precinct Tabulator	79	507	59	0	0	566	788	566	275	174	111	560	275	174	117	0	0	0	0	0	0	0	0	0	0	275	174	117	566	0	0	0
	WAVERLY TWP.	0200	11/4/2008 21:29	145	Precinct Tabulator	10	124	4	0	0	128	155	128	65	46	16	127	65	46	17	0	0	0	0	0	0	0	0	0	0	65	46	17	128	0	0	0
	WELCOME	0205	11/4/2008 23:28	441	Precinct Tabulator	46	357	13	0	0	370	487	370	133	152	81	366	133	152	85	0	0	0	0	0	0	0	0	0	0	133	152	85	370	0	0	0
	WESTFORD TWP.	0210	11/4/2008 21:29	197	Precinct Tabulator	15	158	12	0	0	170	212	170	93	42	35	170	93	42	35	0	0	0	0	0	0	0	0	0	0	93	42	35	170	0	0	0
	TOTAL	37		13136		1345	9831	965	3	2	10798	14481	10801	5111	3588	1973	10672	5106	3588	2096	4	0	1	1	0	1	0	1	-3	1	5108	3589	2097	10794	0	0	0
MEEKER	ACTON TOWNSHIP	0005	11/4/2008 22:18	247	Precinct Tabulator	13	189	14	0	0	203	260	203	77	80	46	203	76	79	46	1	1	1	0	1	0	0	0	0	0	77	80	46	203	0	0	0
	CEDAR MILLS	0010	11/4/2008 22:52	34	Precinct Tabulator	0	25	0	0	0	25	34	25	15	4	6	25	15	4	6	0	0	0	0	0	0	0	0	0	0	15	4	6	25	0	0	0
	CEDAR MILLS TWP.	0015	11/4/2008 22:52	285	Precinct Tabulator	45	261	7	0	0	268	330	268	114	74	79	267	113	74	80	1	0	1	0	0	0	0	0	0	0	114	74	80	268	0	0	0
	COLLINWOOD TWP.	0020	11/4/2008 23:28	707	Precinct Tabulator	80	615	43	1	0	659	787	659	374	137	143	654	371	137	147	4	0	3	0	0	0	1	0	0	0	374	137	148	659	0	0	0
	COSMOS	0025	11/4/2008 21:29	341	Precinct Tabulator	37	256	18	0	0	274	378	274	88	104	78	270	88	104	82	0	0	0	0	0	0	0	0	0	0	88	104	82	274	0	0	0
	COSMOS TWP.	0030	11/4/2008 21:50	136	Precinct Tabulator	13	107	9	0	0	116	149	116	56	37	23	116	56	37	23	0	0	0	0	0	0	0	0	0	0	56	37	23	116	0	0	0
	DANIELSON TWP.	0035	11/4/2008 23:28	227	Central Count	14	163	16	0	0	179	241	179	66	58	54	178	66	58	55	0	0	0	0	0	0	0	0	0	0	66	58	55	179	0	0	0
	DARWIN	0040	11/4/2008 22:52	199	Precinct Tabulator	29	187	7	0	0	194	228	194	74	49	69	192	74	49	71	0	0	0	0	0	0	0	0	0	0	74	49	71	194	0	0	0
	DARWIN TWP.	0045	11/4/2008 23:33	494	Precinct Tabulator	53	411	36	0	0	447	547	447	200	133	110	443	199	133	114	1	0	1	0	0	0	0	0	0	0	200	133	114	447	0	0	0
	DASSEL	0050	11/4/2008 22:36	843	Precinct Tabulator	149	713	38	0	0	751	992	751	402	185	154	741	400	185	164	2	0	2	0	0	0	0	0	0	0	402	185	164	751	0	0	0
	DASSEL TWP.	0055	11/4/2008 22:18	971	Precinct Tabulator	91	841	59	0	0	900	1062	900	526	201	170	897	522	201	173	4	0	4	0	0	0	0	0	0	0	526	201	173	900	0	0	0
	EDEN VALLEY	0060	11/4/2008 23:09	281	Precinct Tabulator	36	221	9	0	0	230	317	230	86	84	57	227	85	84	59	2	0	1	0	0	0	1	0	0	0	86	84	60	230	0	0	0
	ELLSWORTH TWP.	0065	11/4/2008 23:43	609	Precinct Tabulator	61	536	45	0	0	581	670	581	293	149	137	579	286	147	139	7	2	7	0	2	0	0	0	0	0	293	149	139	581	0	0	0
	FOREST CITY TWP.	0070	11/4/2008 21:29	413	Precinct Tabulator	51	367	20	1	0	388	464	388	161	117	106	384	161	117	110	0	0	0	0	0	0	0	0	0	0	161	117	110	388	0	0	0
	FOREST PRAIRIE TWP.	0075	11/4/2008 22:52	542	Precinct Tabulator	71	460	24	0	0	484	613	484	202	124	151	477	201	124	158	1	0	1	0	0	0	0	0	0	0	202	124	158	484	0	0	0
	GREENLEAF TWP.	0080	11/4/2008 22:36	501	Precinct Tabulator	21	410	46	1	0	457	522	457	208	152	93	453	207	152	97	1	0	1	0	0	0	0	0	0	0	208	152	97	457	0	0	0
	GROVE CITY	0085	11/4/2008 23:28	401	Precinct Tabulator	53	305	21	0	0	326	454	326	119	134	70	323	118	134	73	1	0	1	0	0	0	0	0	0	0	119	134	73	326	0	0	0
	HARVEY TWP.	0090	11/4/2008 21:39	240	Precinct Tabulator	30	217	10	0	0	227	270	227	109	62	52	223	107	62	55	3	0	2	0	0	0	1	0	0	0	109	62	56	227	0	0	0
	KINGSTON	0095	11/4/2008 23:09	103	Precinct Tabulator	17	87	9	0	0	96	120	96	44	31	20	95	44	31	21	0	0	0	0	0	0	0	0	0	0	44	31	21	96	0	0	0
	KINGSTON TWP.	0100	11/5/2008 0:48	759	Precinct Tabulator	105	663	52	0	0	715	864	715	341	169	202	712	340	169	205	1	0	1	0	0	0	0	0	0	0	341	169	205	715	0	0	0
	LITCHFIELD W-1	0105	11/4/2008 23:09	905	Precinct Tabulator	133	747	69	0	0	816	1038	816	357	291	158	806	350	291	168	7	0	7	0	0	0	0	0	0	0	357	291	168	816	0	0	0
	LITCHFIELD W-2	0110	11/4/2008 22:18	727	Precinct Tabulator	80	521	79	0	0	600	807	600	246	211	137	594	242	211	143	4	0	3	1	0	0	0	0	0	0	246	211	143	600	0	0	0
	LITCHFIELD W-3	0115	11/4/2008 23:09	730	Precinct Tabulator	78	527	92	0	0	619	808	619	266	220	128	614	265	218	132	1	3	0	1	2	0	0	1	0	0	266	220	133	619	0	0	0
	LITCHFIELD W-4	0120	11/4/2008 22:03	858	Precinct Tabulator	75	654	77	0	0	731	933	731	293	274	158	725	290	274	164	3	0	1	2	0	0	0	0	0	0	293	274	164	731	0	0	0
	LITCHFIELD W-5	0125	11/4/2008 22:03	632	Precinct Tabulator	129	531	46	0	0	577	761	577	208	234	127	569	206	234	135	2	0	1	1	0	0	0	0	0	0	208	234	135	577	0	0	0
	LITCHFIELD TWP.	0130	11/4/2008 21:50	575	Precinct Tabulator	47	470	43	1	0	514	622	514	267	154	91	512	266	154	93	1	1	1	0	0	0	0	1	0	0	267	154	94	515	0	1	0
	MANANNAH TWP.	0135	11/4/2008 21:39	329	Precinct Tabulator	34	265	14	0	0	279	363	279	111	82	86	279	111	82	86	0	0	0	0	0	0	0	0	0	0	111	82	86	279	0	0	0
	SWEDE GROVE TWP.	0140	11/4/2008 22:36	210	Precinct Tabulator	15	169	11	0	0	180	225	180	79	54	45	178	77	54	47	2	0	2	0	0	0	0	0	0	0	79	54	47	180	0	0	0
	UNION GROVE TWP.	0145	11/4/2008 22:03	375	Precinct Tabulator	62	344	23	0	0	367	437	367	165	110	90	365	163	110	92	2	0	2	0	0	0	0	0	0	0	165	110	92	367	0	0	0
	WATKINS	0150	11/5/2008 0:53	485	Precinct Tabulator	68	384	23	0	0	407	553	407	150	156	96	402	150	156	101	0	0	0	0	0	0	0	0	0	0	150	156	101	407	0	0	0
	TOTAL	30		14159		1690	11646	960	4	0	12610	15849	12610	5697	3870	2936	12503	5649	3865	3039	51	7	43	5	5	0	3	2	0	0	5697	3870	3044	12611	0	1	0
MILLE LACS	BOCK	0005	11/4/2008 21:03	65	Precinct Tabulator	13	58	3	0	0	61	78	61	17	22	21	60	17	22	22	0	0	0	0	0	0	0	0	0	0	17	22	22	61	0	0	0
	BOGUS BROOK TWP.	0010	11/4/2008 21:50	750	Precinct Tabulator	139	711	31	0	0	742	889	742	385	198	151	734	385	198	159	0	0	0	0	0	0	0	0	0	0	385	198	159	742	0	0	0
	BORGHOLM TWP.	0015	11/5/2008 0:28	903	Precinct Tabulator	187	843	42	0	0	885	1090	885	395	277	203	875	395	277	212	1	0	1	0	0	0	0	0	1	0	396	277	212	885	0	0	0
	BRADBURY TWP.	0020	11/4/2008 22:36	129	Precinct Tabulator	9	102	0	2	0	104	138	104	36	47	21	104	36	47	21	0	0	0	0	0	0	0	0	0	0	36	47	21	104	0	0	0
	DAILEY TWP.	0025	11/4/2008 23:09	144	Precinct Tabulator	15	117	11	0	0	128	159	128	55	47	24	126	54	47	25	1	0	1	0	0	0	0	0	0	0	55	47	25	127	0	0	0
	EAST SIDE TWP.	0030	11/4/2008 23:09	481	Precinct Tabulator	60	372	66	0	0	438	541	438	153	191	89	433	153	191	94	0	0	0	0	0	0	0	0	0	0	153	191	94	438	0	0	0
	FORESTON	0035	11/4/2008 21:50	262	Precinct Tabulator	57	235	10	0	0	245	319	245	108	71	65	244	107	71	66	1	0	1	0	0	0	0	0	0	0	108	71	66	245	0	0	0
	GREENBUSH TWP.	0040	11/4/2008 23:33	757	Precinct Tabulator	104	666	32	0	0	698	861	698	334	198	162	694	335	198	165	0	0	0	0	0	0	0	0	1	0	335	198	165	698	0	0	0
	HAYLAND TWP.	0045	11/5/2008 0:13	294	Precinct Tabulator	28	256	1	0	0	257	322	257	111	88	56	255	111	88	58	0	0	0	0	0	0	0	0	0	0	111	88	58	257	0	0	0
	ISLE	0050	11/4/2008 22:36	522	Precinct Tabulator	88	440	41	0	0	481	610	481	149	232	95	476	149	232	100	0	0	0	0	0	0	0	0	0	0	149	232	100	481	0	0	0
	ISLE HARBOR TWP.	0055	11/4/2008 22:36	371	Precinct Tabulator	54	313	32	0	0	345	425	345	144	131	66	341	144	131	70	0	0	0	0	0	0	0	0	0	0	144	131	70	345	0	0	0
	KATHIO TWP.	0060	11/5/2008 0:13	810	Precinct Tabulator	178	664	33	0	0	697	988	697	173	442	73	688	172	441	81	1	2	1	0	2	0	0	0	0	1	173	443	81	697	0	0	0
	LEWIS TWP.	0065	11/4/2008 22:36	33	Precinct Tabulator	2	29	0	0	0	29	35	29	12	6	11	29	12	6	11	0	0	0	0	0	0	0	0	0	0	12	6	11	29	0	0	0
	MILACA	0070	11/4/2008 22:36	1585	Precinct Tabulator	365	1309	210	0	0	1519	1950	1519	664	527	313	1504	659	525	326	5	3	5	0	2	1	0	0	0	1	664	528	326	1518	0	0	0
	MILACA TWP.	0075	11/4/2008 21:50	844	Precinct Tabulator	185	797	39	0	0	836	1029	836	421	229	181	831	421	229	186	0	0	0	0	0	0	0	0	0	0	421	229	186	836	0	0	0
	MILO TWP.	0080	11/4/2008 23:09	808	Precinct Tabulator	120	731	34	0	0	765	928	765	390	204	166	760	390	204	171	0	0	0	0	0	0	0	0	0	0	390	204	171	765	0	0	0
	MUDGETT TWP.	0085	11/4/2008 22:36	67	Precinct Tabulator	1	52	1	0	0	53	68	53	24	11	17	52	24	11	18	0	0	0	0	0	0	0	0	0	0	24	11	18	53	0	0	0
	ONAMIA	0090	11/4/2008 22:36	472	Precinct Tabulator	55	328	51	3	0	382	527	382	145	171	54	370	145	171	66	0	0	0	0	0	0	0	0	0	0	145	171	66	382	0	0	0
	ONAMIA TWP.	0095	11/4/2008 22:36	326	Precinct Tabulator	38	276	13	0	0	289	364	289	112	113	60	285	113	112	63	0	1	0	0	1	0	0	0	1	0	113	113	63	289	0	0	0
	PAGE TWP.	0100	11/4/2008 23:09	400	Precinct Tabulator	70	355	31	0	0	386	470	386	161	128	88	377	159	128	97	2	0	1	1	0	0	0	0	0	0	161	128	97	386	0	0	0
	PEASE	0105	11/4/2008 22:36	98	Precinct Tabulator	41	103	2	0	0	105	139	105	48	31	26	105	48	31	26	0	0	0	0	0	0	0	0	0	0	48	31	26	105	0	0	0
	PRINCETON	0110	11/5/2008 0:13	2489	Precinct Tabulator	538	2081	188	0	0	2269	3027	2269	947	805	477	2229	939	804	516	8	2	8	0	2	0	0	0	0	1	947	806	516	2269	0	0	0
	PRINCETON TWP.	0115	11/4/2008 23:33	1355	Precinct Tabulator	221	1215	73	0	0	1288	1576	1288	612	383	284	1279	609	383	291	4	2	3	0	0	1	1	1	0	1	612	384	293	1289	0	1	0
	SOUTH HARBOR TWP.	0120	11/4/2008 21:50	519	Precinct Tabulator	63	388	68	3	0	459	582	459	202	182	71	455	199	182	75	3	0	3	0	0	0	0	0	0	0	202	182	75	459	0	0	0
	WAHKON	0125	11/4/2008 21:50	167	Precinct Tabulator	27	140	11	0	0	151	194	151	51	63	36	150	51	62	37	0	1	0	0	1	0	0	0	0	0	51	63	37	151	0	0	0
	TOTAL	25		14651		2658	12581	1023	8	0	13612	17309	13612	5849	4797	2810	13456	5827	4791	2956	26	11	24	1	8	2	1	1	3	4	5852	4801	2958	13611	0	1	0
MORRISON	AGRAM TOWNSHIP	0005	11/4/2008 22:52	337	Precinct Tabulator	50	290	26	0	0	316	387	316	148	100	67	315	148	100	68	0	0	0	0	0	0	0	0	0	0	148	100	68	316	0	0	0
	BELLE PRAIRIE TOWNSHIP	0010	11/4/2008 23:09	798	Precinct Tabulator	88	649	68	0	0	717	886	717	362	215	135	712	362	215	140	0	0	0	0	0	0	0	0	0	0	362	215	140	717	0	0	0
	BELLEVUE TOWNSHIP	0015	11/4/2008 22:52	618	Precinct Tabulator	73	536	37	0	0	573	691	573	295	168	105	568	295	168	110	0	0	0	0	0	0	0	0	0	0	295	168	110	573	0	0	0
	BOWLUS	0020	11/4/2008 23:28	164	Precinct Tabulator	20	135	3	0	0	138	184	138	47	45	42	134	47	45	46	0	0	0	0	0	0	0	0	0	0	47	45	46	138	0	0	0
	BUCKMAN	0025	11/4/2008 23:48	113	Precinct Tabulator	4	98	1	0	0	99	117	99	51	29	19	99	51	29	19	0	0	0	0	0	0	0	0	0	0	51	29	19	99	0	0	0
	BUCKMAN TOWNSHIP	0030	11/4/2008 23:48	329	Precinct Tabulator	26	293	13	0	0	306	355	306	170	65	69	304	170	65	71	0	0	0	0	0	0	0	0	0	0	170	65	71	306	0	0	0
	BUH TOWNSHIP	0035	11/5/2008 0:38	307	Precinct Tabulator	32	257	9	0	0	266	339	266	129	70	66	265	129	70	67	0	0	0	0	0	0	0	0	0	0	129	70	67	266	0	0	0
	CULDRUM TOWNSHIP	0045	11/5/2008 0:38	264	Precinct Tabulator	20	210	7	0	0	217	284	217	119	48	49	216	119	48	50	0	0	0	0	0	0	0	0	0	0	119	48	50	217	0	0	0
	CUSHING TOWNSHIP	0050	11/4/2008 23:09	440	Precinct Tabulator	51	367	16	0	0	383	491	383	163	138	79	380	163	138	82	0	0	0	0	0	0	0	0	0	0	163	138	82	383	0	0	0
	DARLING TOWNSHIP	0055	11/4/2008 21:39	366	Precinct Tabulator	27	300	23	0	0	323	393	323	164	90	67	321	164	90	69	0	0	0	0	0	0	0	0	0	0	164	90	69	323	0	0	0
	ELMDALE	0060	11/5/2008 0:38	65	Precinct Tabulator	2	56	0	0	0	56	67	56	19	16	21	56	19	16	21	0	0	0	0	0	0	0	0	0	0	19	16	21	56	0	0	0
	ELMDALE TOWNSHIP	0065	11/4/2008 22:52	598	Precinct Tabulator	52	487	30	0	0	517	650	517	310	98	106	514	309	98	109	1	0	1	0	0	0	0	0	0	0	310	98	109	517	0	0	0
	FLENSBURG	0070	11/5/2008 0:38	138	Precinct Tabulator	5	114	2	0	0	116	143	116	52	36	27	115	52	36	28	0	0	0	0	0	0	0	0	0	0	52	36	28	116	0	0	0
	GENOLA	0075	11/4/2008 23:48	37	Precinct Tabulator	4	34	0	0	0	34	41	34	18	8	6	32	18	8	8	0	0	0	0	0	0	0	0	0	0	18	8	8	34	0	0	0
		0080	11/4/2008 22:52	272	Precinct Tabulator	29	224	8	0	0	232	301	232	100	56	76	232	100	56	76	0	0	0	0	0	0	0	0	0	0	100	56	76	232	0	0	0

VoteForAmerica.net
Informing America, One Vote at a Time

	Precinct Name	Precinct Code	Date/Time First Reported	Voters Registered at 7AM	Voting Equipment	Registered on Election Day	Signatures	Regular Military Overseas Ballots	Federal Absentee Ballots	Presidential Absentee Ballots	Total Voters on Nov 4th Lawful or Otherwise	Registered Voters	Acknowledged Attempts On November 4th	November 17th 2008 7:18:47 AM CT				Recounted			Challenges		Disposition						Change		Final Recount Totals				Total Voters 11/4 - Pre-Recount Results 11/17	Total Voters 11/4 - Final Recount Results 1/5	Registered Voters 11/4 - Final Recount Results 1/5
														Coleman	Franken	Other	Total	Coleman	Franken	Other	Franken	Coleman	Col [W]	Col [CB]	Fra [W]	Fra [CB]	Other [W]	Other [CB]	Coleman	Franken	COLEMAN	FRANKEN	OTHER	TOTAL			
MORRISON	GREEN PRAIRIE TOWNSHIP	0085	11/4/2008 21:39	441	Precinct Tabulator	55	391	22	0	0	413	496	413	207	128	75	410	208	128	77	0	0	0	0	0	0	0	0	1	0	208	128	77	413	0	0	0
	HARDING	0090	11/4/2008 23:48	52	Precinct Tabulator	1	48	2	0	0	50	53	50	17	23	10	50	17	23	10	0	0	0	0	0	0	0	0	0	0	17	23	10	50	0	0	0
	HILLMAN	0095	11/5/2008 1:28	19	Precinct Tabulator	1	18	0	0	0	18	20	18	6	8	3	17	6	8	4	0	0	0	0	0	0	0	0	0	0	6	8	4	18	0	0	0
	HILLMAN TOWNSHIP	0100	11/5/2008 1:28	95	Precinct Tabulator	3	80	5	0	0	85	98	85	43	32	10	85	43	32	10	0	0	0	0	0	0	0	0	0	0	43	32	10	85	0	0	0
	LAKIN TOWNSHIP	0105	11/4/2008 22:52	247	Precinct Tabulator	30	212	9	0	0	221	277	221	69	78	71	218	69	78	74	0	0	0	0	0	0	0	0	0	0	69	78	74	221	0	0	0
	LASTRUP	0110	11/5/2008 1:28	54	Precinct Tabulator	0	40	6	0	0	46	54	46	22	10	13	45	22	10	14	0	0	0	0	0	0	0	0	0	0	22	10	14	46	0	0	0
	LEIGH TOWNSHIP	0115	11/5/2008 1:28	102	Precinct Tabulator	3	87	4	0	0	91	105	91	32	29	27	88	32	29	30	0	0	0	0	0	0	0	0	0	0	32	29	30	91	0	0	0
	LITTLE FALLS W-1	0120	11/4/2008 23:09	1494	Precinct Tabulator	267	1079	211	0	0	1290	1761	1290	552	467	249	1268	552	467	270	1	0	1	0	0	0	0	0	1	0	553	467	270	1290	0	0	0
	LITTLE FALLS W-2	0125	11/4/2008 22:52	1716	Precinct Tabulator	303	1360	183	0	0	1543	2019	1543	680	569	273	1522	681	569	293	0	0	0	0	0	0	0	0	1	0	681	569	293	1543	0	0	0
	LITTLE FALLS W-3	0130	11/4/2008 22:52	1277	Precinct Tabulator	253	1050	76	0	0	1126	1530	1126	447	432	230	1109	447	432	247	0	0	0	0	0	0	0	0	0	0	447	432	247	1126	0	0	0
	LITTLE FALLS TOWNSHIP	0135	11/4/2008 23:09	1065	Precinct Tabulator	120	864	77	0	0	941	1185	941	483	296	157	936	484	296	162	0	0	0	0	0	0	0	0	0	0	484	296	162	942	0	1	0
	MORRILL TOWNSHIP	0140	11/5/2008 0:38	355	Precinct Tabulator	53	295	17	0	0	312	408	312	126	85	95	306	126	85	101	0	0	0	0	0	0	0	0	0	0	126	85	101	312	0	0	0
	MOTLEY	0145	11/4/2008 22:52	311	Precinct Tabulator	86	269	32	0	0	301	397	301	128	122	48	298	128	122	51	0	0	0	0	0	0	0	0	0	0	128	122	51	301	0	0	0
	MOTLEY TOWNSHIP	0150	11/4/2008 22:52	130	Precinct Tabulator	20	128	5	0	0	133	150	133	48	55	29	132	48	55	30	0	0	0	0	0	0	0	0	0	0	48	55	30	133	0	0	0
	MOUNT MORRIS TOWNSHIP	0155	11/5/2008 1:28	48	Precinct Tabulator	0	47	1	0	0	48	48	48	16	13	18	47	16	13	19	0	0	0	0	0	0	0	0	0	0	16	13	19	48	0	0	0
	PARKER TOWNSHIP	0160	11/5/2008 0:38	266	Precinct Tabulator	19	243	11	0	0	254	285	254	110	91	50	251	110	91	53	0	0	0	0	0	0	0	0	0	0	110	91	53	254	0	0	0
	PIERZ	0165	11/4/2008 23:09	737	Precinct Tabulator	77	543	62	0	0	605	814	605	236	210	150	596	236	210	159	0	0	0	0	0	0	0	0	0	0	236	210	159	605	0	0	0
	PIERZ TOWNSHIP	0170	11/4/2008 23:09	257	Precinct Tabulator	36	199	18	0	0	217	293	217	117	51	48	216	117	51	49	0	0	0	0	0	0	0	0	0	0	117	51	49	217	0	0	0
	PIKE CREEK TOWNSHIP	0175	11/4/2008 23:09	650	Precinct Tabulator	89	543	31	0	0	574	739	574	286	168	118	572	286	168	120	0	0	0	0	0	0	0	0	0	0	286	168	120	574	0	0	0
	PLATTE TOWNSHIP	0180	11/4/2008 23:48	205	Precinct Tabulator	3	150	3	0	0	153	208	153	62	58	31	151	62	58	33	0	0	0	0	0	0	0	0	0	0	62	58	33	153	0	0	0
	PULASKI TOWNSHIP	0185	11/4/2008 23:09	193	Precinct Tabulator	16	144	9	0	0	153	209	153	60	67	24	151	60	67	26	0	0	0	0	0	0	0	0	0	0	60	67	26	153	0	0	0
	RANDALL	0195	11/4/2008 23:09	369	Precinct Tabulator	52	279	18	0	0	297	421	297	118	101	75	294	118	101	78	0	0	0	0	0	0	0	0	0	0	118	101	78	297	0	0	0
	RICHARDSON TOWNSHIP	0200	11/5/2008 1:28	327	Precinct Tabulator	3	270	13	0	0	283	330	283	115	104	60	279	115	104	64	0	0	0	0	0	0	0	0	0	0	115	104	64	283	0	0	0
	RIPLEY TOWNSHIP	0205	11/4/2008 23:09	447	Precinct Tabulator	53	383	23	0	0	406	500	406	208	116	79	403	208	116	82	0	0	0	0	0	0	0	0	0	0	208	116	82	406	0	0	0
	ROSING TOWNSHIP	0210	11/4/2008 23:48	104	Precinct Tabulator	9	83	2	0	0	85	113	85	45	26	14	85	45	26	14	0	0	0	0	0	0	0	0	0	0	45	26	14	85	0	0	0
	ROYALTON	0215	11/4/2008 23:09	552	Precinct Tabulator	135	548	21	0	0	569	687	569	238	213	114	565	238	213	118	0	0	0	0	0	0	0	0	0	0	238	213	118	569	0	0	0
	SCANDIA VALLEY TOWNSHIP	0220	11/4/2008 23:09	913	Precinct Tabulator	110	727	127	0	0	854	1023	854	473	247	125	845	473	247	134	0	0	0	0	0	0	0	0	0	0	473	247	134	854	0	0	0
	SOBIESKI	0225	11/5/2008 0:38	108	Precinct Tabulator	5	78	2	0	0	80	113	80	26	35	17	78	26	35	19	0	0	0	0	0	0	0	0	0	0	26	35	19	80	0	0	0
	SWAN RIVER TOWNSHIP	0230	11/4/2008 22:52	449	Precinct Tabulator	42	370	21	0	0	391	491	391	177	130	82	389	177	130	84	0	0	0	0	0	0	0	0	0	0	177	130	84	391	0	0	0
	SWANVILLE	0235	11/5/2008 0:38	198	Precinct Tabulator	2	150	5	0	0	155	200	155	76	58	19	153	76	57	21	0	1	0	0	0	0	0	1	0	-1	76	57	22	155	0	0	0
	SWANVILLE TOWNSHIP	0240	11/4/2008 23:09	288	Precinct Tabulator	26	244	9	0	0	253	314	253	156	55	42	253	156	55	42	0	0	0	0	0	0	0	0	0	0	156	55	42	253	0	0	0
	TWO RIVERS TOWNSHIP	0245	11/4/2008 23:28	414	Precinct Tabulator	59	377	20	0	0	397	473	397	182	116	93	391	182	116	99	0	0	0	0	0	0	0	0	0	0	182	116	99	397	0	0	0
	UPSALA	0250	11/4/2008 23:09	250	Precinct Tabulator	28	200	13	0	0	213	278	213	114	50	47	211	114	50	49	0	0	0	0	0	0	0	0	0	0	114	50	49	213	0	0	0
	TOTAL	48		18979		2442	15549	1301	0	0	16850	21421	16850	7822	5425	3430	16677	7824	5424	3600	2	1	2	0	0	0	0	1	3	-1	7826	5424	3601	16851	0	1	0
MOWER	ADAMS	0005	11/4/2008 21:39	483	Precinct Tabulator	54	384	27	0	0	411	537	411	155	184	62	401	155	184	72	0	0	0	0	0	0	0	0	0	0	155	184	72	411	0	0	0
	ADAMS TWP.	0010	11/4/2008 22:03	273	Precinct Tabulator	20	236	16	0	0	252	293	252	86	106	57	249	86	105	61	0	1	0	0	0	1	0	0	0	0	86	106	61	253	0	1	0
	AUSTIN W-1 P-1	0015	11/4/2008 23:48	2106	Precinct Tabulator	462	1488	372	1	0	1861	2568	1861	622	980	224	1826	622	980	259	1	1	0	1	1	0	0	0	1	1	623	981	259	1863	0	2	0
	AUSTIN W-1 P-2	0020	11/4/2008 23:09	2207	Precinct Tabulator	317	1679	229	1	0	1909	2524	1909	636	988	262	1886	637	988	285	1	0	1	0	0	0	0	0	2	0	638	988	285	1911	0	2	0
	AUSTIN W-2 P-1	0030	11/5/2008 1:58	1975	Precinct Tabulator	256	1519	281	0	0	1800	2231	1800	637	892	248	1777	636	892	271	0	0	0	0	0	0	0	0	-1	0	636	892	271	1799	0	0	0
	AUSTIN W-2 P-2	0035	11/4/2008 23:48	2636	Precinct Tabulator	364	2031	354	0	0	2385	3000	2385	956	1038	346	2340	955	1036	390	2	2	1	1	2	0	0	0	1	0	957	1038	390	2385	0	0	0
	AUSTIN W-3 P-1	0050	11/4/2008 23:48	1469	Precinct Tabulator	287	1091	106	2	0	1199	1756	1199	286	716	181	1183	286	716	196	1	0	0	1	0	0	0	0	1	0	287	716	196	1199	0	0	0
	AUSTIN W-3 P-2	0055	11/4/2008 23:09	2122	Precinct Tabulator	306	1683	199	2	0	1884	2428	1884	521	1073	265	1859	520	1074	289	1	0	1	0	0	0	0	0	0	1	521	1074	289	1884	0	0	0
	AUSTIN TWP.	0070	11/4/2008 22:03	695	Precinct Tabulator	80	610	32	2	0	644	775	644	228	304	102	634	228	304	112	0	0	0	0	0	0	0	0	0	0	228	304	112	644	0	0	0
	BENNINGTON TWP.	0075	11/4/2008 21:39	112	Precinct Tabulator	11	94	3	0	0	97	123	97	47	26	22	95	47	26	24	0	0	0	0	0	0	0	0	0	0	47	26	24	97	0	0	0
	BROWNSDALE	0080	11/4/2008 22:03	418	Precinct Tabulator	54	351	11	0	0	362	472	362	144	144	72	360	144	144	74	0	0	0	0	0	0	0	0	0	0	144	144	74	362	0	0	0
	CLAYTON TWP.	0085	11/4/2008 22:03	118	Precinct Tabulator	12	101	5	0	0	106	130	106	50	43	12	105	50	43	13	0	0	0	0	0	0	0	0	0	0	50	43	13	106	0	0	0
	DEXTER	0090	11/4/2008 22:03	217	Precinct Tabulator	27	188	4	0	0	192	244	192	66	87	36	189	66	87	39	0	0	0	0	0	0	0	0	0	0	66	87	39	192	0	0	0
	DEXTER TWP.	0095	11/4/2008 22:03	198	Precinct Tabulator	22	168	7	0	0	175	220	175	81	57	34	172	81	57	37	0	0	0	0	0	0	0	0	0	0	81	57	37	175	0	0	0
	ELKTON	0100	11/4/2008 22:36	89	Precinct Tabulator	5	76	4	0	0	80	94	80	27	36	14	77	27	36	17	0	0	0	0	0	0	0	0	0	0	27	36	17	80	0	0	0
	FRANKFORD TWP.	0105	11/4/2008 22:36	253	Precinct Tabulator	25	207	7	0	0	214	278	214	106	65	41	212	106	65	43	0	0	0	0	0	0	0	0	0	0	106	65	43	214	0	0	0
	GRAND MEADOW	0110	11/4/2008 22:52	619	Precinct Tabulator	77	526	34	0	0	560	696	560	230	212	114	556	230	212	119	0	0	0	0	0	0	0	0	0	0	230	212	119	561	0	1	0
	GRAND MEADOW TWP.	0115	11/4/2008 22:03	214	Precinct Tabulator	26	193	11	0	0	204	240	204	93	80	31	204	93	80	31	0	0	0	0	0	0	0	0	0	0	93	80	31	204	0	0	0
	LANSING TWP.	0120	11/4/2008 22:36	763	Precinct Tabulator	88	661	23	0	0	684	851	684	224	322	126	672	224	322	138	0	0	0	0	0	0	0	0	0	0	224	322	138	684	0	0	0
	LE ROY	0125	11/4/2008 22:36	575	Precinct Tabulator	71	446	13	0	0	459	646	459	160	203	93	456	160	203	96	0	0	0	0	0	0	0	0	0	0	160	203	96	459	0	0	0
	LE ROY TWP.	0130	11/4/2008 21:39	223	Precinct Tabulator	14	185	0	3	0	188	237	188	85	69	33	187	85	69	34	0	0	0	0	0	0	0	0	0	0	85	69	34	188	0	0	0
	LODI TWP.	0135	11/4/2008 21:39	162	Precinct Tabulator	15	147	2	0	0	149	177	149	70	49	28	147	70	49	30	0	0	0	0	0	0	0	0	0	0	70	49	30	149	0	0	0
	LYLE	0140	11/4/2008 22:03	408	Precinct Tabulator	52	291	14	1	0	306	460	306	78	171	48	297	78	171	56	0	0	0	0	0	0	0	0	0	0	78	171	56	305	0	0	0
	LYLE TWP.	0145	11/4/2008 21:39	281	Precinct Tabulator	23	190	23	0	0	213	304	213	76	93	44	213	76	93	44	0	0	0	0	0	0	0	0	0	0	76	93	44	213	0	0	0
	MAPLEVIEW	0150	11/4/2008 21:29	86	Precinct Tabulator	25	81	2	0	0	83	111	83	16	55	8	79	16	55	12	0	0	0	0	0	0	0	0	0	0	16	55	12	83	0	0	0
	MARSHALL TWP.	0155	11/4/2008 22:36	208	Precinct Tabulator	18	181	11	0	0	192	226	192	72	78	36	186	72	78	42	0	0	0	0	0	0	0	0	0	0	72	78	42	192	0	0	0
	NEVADA TWP.	0160	11/4/2008 23:48	259	Precinct Tabulator	10	189	19	2	0	210	269	210	78	81	49	208	78	81	51	0	0	0	0	0	0	0	0	0	0	78	81	51	210	0	0	0
	PLEASANT VALLEY	0165	11/4/2008 22:36	200	Precinct Tabulator	20	180	6	0	0	186	220	186	93	63	26	182	94	63	29	0	0	0	0	0	0	0	0	1	0	94	63	29	186	0	0	0
	RACINE	0170	11/4/2008 22:03	242	Precinct Tabulator	43	231	8	0	0	239	285	239	118	60	55	233	118	61	60	0	0	0	0	0	0	0	0	0	1	118	61	60	239	0	0	0
	RACINE TWP.	0175	11/4/2008 21:39	307	Precinct Tabulator	24	270	12	0	0	282	331	282	143	77	61	281	143	77	61	0	0	0	0	0	0	0	0	0	0	143	77	61	281	0	0	0
	RED ROCK TWP.	0180	11/4/2008 21:29	479	Precinct Tabulator	58	425	26	0	0	451	537	451	182	179	84	445	182	179	89	1	0	0	0	0	0	1	0	0	0	182	179	90	451	0	0	0
	ROSE CREEK	0185	11/4/2008 21:29	242	Precinct Tabulator	25	208	6	0	0	214	267	214	51	118	42	211	51	118	45	0	0	0	0	0	0	0	0	0	0	51	118	45	214	0	0	0
	SARGEANT	0190	11/4/2008 22:36	47	Precinct Tabulator	4	39	0	0	0	39	51	39	16	15	7	38	16	15	8	0	0	0	0	0	0	0	0	0	0	16	15	8	39	0	0	0
	SARGEANT TWP.	0195	11/4/2008 22:36	189	Precinct Tabulator	21	160	11	0	0	171	210	171	90	47	34	171	88	46	34	1	2	1	1	0	1	0	0	0	0	90	47	34	171	0	0	0
	TAOPI	0200	11/4/2008 21:39	47	Precinct Tabulator	12	37	4	0	0	41	59	41	12	25	3	40	12	25	4	0	0	0	0	0	0	0	0	0	0	12	25	4	41	0	0	0
	UDOLPHO TWP.	0205	11/4/2008 21:39	291	Precinct Tabulator	20	230	19	0	0	249	311	249	90	97	60	247	90	97	62	0	0	0	0	0	0	0	0	0	0	90	97	62	249	0	0	0
	WALTHAM	0210	11/4/2008 22:03	96	Precinct Tabulator	11	78	2	0	0	80	107	80	20	39	19	78	20	39	21	0	0	0	0	0	0	0	0	0	0	20	39	21	80	0	0	0
	WALTHAM TWP.	0215	11/4/2008 22:03	264	Precinct Tabulator	24	227	4	0	0	231	288	231	105	75	50	230	105	75	51	0	0	0	0	0	0	0	0	0	0	105	75	51	231	0	0	0
	WINDOM TWP.	0220	11/4/2008 21:29	328	Precinct Tabulator	34	284	15	1	0	300	362	300	89	143	60	292	89	143	68	0	0	0	0	0	0	0	0	0	0	89	143	68	300	0	0	0
	TOTAL	39		21901		3017	17365	1922	15	0	19302	24918	19302	6839	9090	3089	19018	6836	9088	3367	8	6	4	4	3	2	1	0	5	3	6844	9093	3368	19305	0	6	0
MURRAY	AVOCA	0005	11/5/2008 0:58	93	Central Count	4	82	0	0	0	82	97	82	35	28	15	78	35	28	19	0	0	0	0	0	0	0	0	0	0	35	28	19	82	0	0	0
	BELFAST TWP	0010	11/4/2008 22:52	108	Central Count	16	97	7	0	0	104	124	104	47	45	12	104	47	45	12	0	0	0	0	0	0	0	0	0	0	47	45	12	104	0	0	0
	BONDIN TWP	0015	11/4/2008 23:28	181	Central Count	15	151	14	0	0	165	196	165	87	60	16	163	87	60	18	0	0	0	0	0	0	0	0	0	0	87	60	18	165	0	0	0
	CAMERON TWP	0020	11/4/2008 22:52	80	Central Count	3	56	7	0	0	63	83	63	35	24	3	62	35	24	4	0	0	0	0	0	0	0	0	0	0	35	24	4	63	0	0	0
	CHANARAMBIE TWP	0025	11/4/2008 22:36	118	Central Count	14	102	14	1	0	117	132	117	69	33	15	117	69	33	15	0	0	0	0	0	0	0	0	0	0	69	33	15	117	0	0	0
	CHANDLER	0030	11/4/2008 23:33	155	Central Count	13	123	8	0	0	131	168	131	103	18	9	130	103	18	10	0	0	0	0	0	0	0	0	0	0	103	18	10	131	0	0	0
	CURRIE	0035	11/5/2008 1:38	142	Central Count	7	118	2	0	0	120	149	120	39	59	18	116	39	59	22	0	0	0	0	0	0	0	0	0	0	39	59	22	120	0	0	0
	DES MOINES RIVER	0040	11/4/2008 22:52	110	Central Count	0	90	4	0	0	94	110	94	49	36	6	91	49	36	9	0	0	0	0	0	0	0	0	0	0	49	36	9	94	0	0	0
	DOVRAY TWP	0045	11/4/2008 22:18	96	Central Count	6	80	6	0	0	86	102	86	35	28	21	84	35	28	23	0	0	0	0	0	0	0	0	0	0	35	28	23	86	0	0	0
	DOVRAY CITY	0046	11/4/2008 23:38	38	Central Count	3	32	0	0	0	32	41	32	10	15	7	32	10	15	7	0	0	0	0	0	0	0	0	0	0	10	15	7	32	0	0	0
	ELLSBOROUGH TWP	0050	11/5/2008 0:08	95	Central Count	5	83	0	0	0	83	100	83	29	49	5	83	29	49	5	0	0	0	0	0	0	0	0	0	0	29	49	5	83	0	0	0
	FENTON TWP	0055	11/4/2008 23:09	113	Central Count	6	88	14	0	0	102	119	102	66	26	10	102	66	26	10	0	0	0	0	0	0	0	0	0	0	66	26	10	102	0	0	0
	FULDA	0060	11/5/2008 2:18	713	Precinct Tabulator	136	581	68	0	0	649	849	649	261	293	82	636	261	293	95	0	0	0	0	0	0	0	0	0	0	261	293	95	649	0	0	0
	HADLEY	0065	11/4/2008 23:28	52	Central Count	8	49	0	0	0	49	60	49	11	30	6	47	11	30	8	0	0	0	0	0	0	0	0	0	0	11	30	8	49	0	0	0
	HOLLY TWP	0070	11/5/2008 0:38	84	Central Count	4	67	6	1	0	74	88	74	40	23	11	74	40	23	11	0	0	0	0	0	0	0	0	0	0	40	23	11	74	0	0	0
	IONA	0075	11/4/2008 22:18	76	Central Count	9	68	3	0	0	71	85	71	30	36	4	70	30	36	5	0	0	0	0	0	0	0	0	0	0	30	36	5	71	0	0	0
	IONA TWP	0080	11/4/2008 21:50	95	Central Count	7	69	7	0	0	76	102	76	28	35	12	75	28	35	13	0	0	0	0	0	0	0	0	0	0	28	35	13	76	0	0	0
	LAKE SARAH TWP	0085	11/5/2008 5:40	285	Central Count	17	216	49	0	0	265	302	265	127	105	32	264	127	105	33	0	0	0	0	0	0	0	0	0	0	127	105	33	265	0	0	0
	LAKE WILSON	0090	11/5/2008 0:28	161	Central Count	14	142	8	0	0	150	175	150	66	57	20	143	66	58	26	0	0	0	0	0	0	0	0	0	1	66	58	26	150	0	0	0
	LEEDS TWP	0095	11/5/2008 1:23	133	Central Count	6	110	2	0	0	112	139	112	75	25	12	112	75	25	12	0	0	0	0	0	0	0	0	0	0	75	25	12	112	0	0	0
	LIME LAKE TWP	0100	11/5/2008 1:03	111	Central Count	0	101	3	0	0	104	111	104	53	43	8	104	53	43	8	0	0	0	0	0	0	0	0	0	0	53	43	8	104	0	0	0
	LOWVILLE TWP	0105	11/5/2008 1:28	107	Central Count	3	86	3	0	0	89	110	89	45	31	12	88	45	31	13	0	0	0	0	0	0	0	0	0	0	45	31	13	89	0	0	0
	MASON TWP	0110	11/4/2008 21:29	225	Central Count	15	181	28	0	0	209	240	209	107	73	25	205	107	73	29	0	0	0	0	0	0	0	0	0	0	107	73	29	209	0	0	0
	MOULTON TWP	0115	11/5/2008 0:48	140	Central Count	9	110	5	0	0	115	149	115	88	22	5	115	88	22	5	0	0	0	0	0	0	0	0	0	0	88	22	5	115	0	0	0
	MURRAY TWP	0120	11/5/2008 1:28	128	Central Count	3	108	0	0	0	108	131	108	63	34	10	107	62	34	11	1	0	1	0	0	0	0	0	0	0	63	34	11	108	0	0	0
	SHETEK TWP	0125	11/4/2008 21:16	235	Central Count	5	169	37	0	0	206	240	206	96	67	41	204	96	67	43	0	0	0	0	0	0	0	0	0	0	96	67	43	206	0	0	0
	SKANDIA TWP	0130	11/4/2008 23:48	82	Central Count	4	67	4	0	0	71	86	71	29	30	12	71	29	30	12	0	0	0	0	0	0	0	0	0	0	29	30	12	71	0	0	0
	SLAYTON CITY	0135	11/5/2008 1:53	1273	Precinct Tabulator	159	995	119	1	0	1141	1432	1115	501	471	148	1120	501	471	169	0	0	0	0	0	0	0	0	0	0	501	471	169	1141	0	0	0
	SLAYTON TWP	0140	11/4/2008 22:03	210	Central Count	12	187	13	0	0	200	222	200	110	69	19	198	110	69	21	0	0	0	0	0	0	0	0	0	0	110	69	21	200	0	0	0
	TOTAL	29		5439		503	4408	431	3	0	4868	5942	4842	2334	1865	596	4795	2333	1866	668	1	0	1	0	0	0	0	0	0	1	2334	1866	668	4868	0	0	0
NICOLLET	BELGRADE TOWNSHIP	0005	11/4/2008 22:03	721	Precinct Tabulator	72	614	42	0	0	656	793	656	313	210	124	647	313	210	133	0	0	0	0	0	0	0	0	0	0	313	210	133	656	0	0	0
	BERNADOTTE TOWNSHIP	0010	11/4/2008 22:18	185	Precinct Tabulator	15	155	6	0	0	161	200	161	82	45	34	161	82	45	34	0	0	0	0	0	0	0	0	0	0	82	45	34	161	0	0	0
	BRIGHTON TOWNSHIP	0015	11/4/2008 22:03	95	Precinct Tabulator	12	85	1	0	0	86	107	86	40	22	24	86	40	22	24	0	0	0	0	0	0	0	0	0	0	40	22	24	86	0	0	0
	CITY OF COURTLAND	0020	11/4/2008 23:53	369	Precinct Tabulator	71	335	23	0	0	358	440	358	150	116	86	352	150	116	92	0	0	0	0	0	0	0	0	0	0	150	116	92	358	0	0	0
	COURTLAND TOWNSHIP	0025	11/4/2008 23:53	396	Precinct Tabulator	38	328	26	0	0	354	434	354	198	88	67	353	198	88	68	0	0	0	0	0	0	0	0	0	0	198	88	68	354	0	0	0
	GRANBY TOWNSHIP	0030	11/4/2008 22:18	180	Precinct Tabulator	9	133	5	0	0	138	189	138	74	38	26	138	74	38	26	0	0	0	0	0	0	0	0	0	0	74	38	26	138	0	0	0
	CITY OF LAFAYETTE	0035	11/4/2008 22:18	278	Precinct Tabulator	49	229	19	0	0	248	327	248	100	78	68	246	100	78	70	0	0	0	0	0	0	0	0	0	0	100	78	70	248	0	0	0
	LAFAYETTE TOWNSHIP	0040	11/4/2008 22:18	437	Precinct Tabulator	37	372	19	0	0	391	474	391	165	110	113	388	165	110	116	0	0	0	0	0	0	0	0	0	0	165	110	116	391	0	0	0
	LAKE PRAIRIE TOWNSHIP	0045	11/4/2008 21:29	427	Precinct Tabulator	66	386	37	1	0	424	493	424	207	135	80	422	207	135	82	0	0	0	0	0	0	0	0	0	0	207	135	82	424	0	0	0
	MANKATO W-2 P-30	0050	11/4/2008 20:41	0	Hand Count	0	0	0	0	0	0	0	0	0	0	0	0	0	0	0	0	0	0	0	0	0	0	0	0	0	0	0	0	0	0	0	0
	NEW SWEDEN TOWNSHIP	0055	11/4/2008 21:39	193	Precinct Tabulator	20	170	8	0	0	178	213	178	103	40	35	178	103	40	35	0	0	0	0	0	0	0	0	0	0	103	40	35	178	0	0	0
	CITY OF NICOLLET	0060	11/4/2008 22:18	605	Precinct Tabulator	89	511	15	0	0	526	694	526	233	161	128	522	233	161	132	0	0	0	0	0	0	0	0	0	0	233	161	132	526	0	0	0
	NICOLLET TOWNSHIP	0065	11/4/2008 22:18	349	Precinct Tabulator	41	305	11	0	0	316	390	316	162	90	61	313	162	90	64	0	0	0	0	0	0	0	0	0	0	162	90	64	316	0	0	0
	N MANKATO P 1-A	0070	11/4/2008 23:28	385	Precinct Tabulator	79	350	19	0	0	369	464	369	102	187	75	364	102	186	80	0	1	0	0	1	0	0	0	0	0	102	187	80	369	0	0	0
	N MANKATO P 1-B	0075	11/4/2008 23:28	728	Precinct Tabulator	164	609	31	0	0	640	892	640	161	329	142	632	161	329	150	0	0	0	0	0	0	0	0	0	0	161	329	150	640	0	0	0
	N MANKATO P 2-A	0080	11/4/2008 23:28	732	Precinct Tabulator	149	642	32	0	0	674	881	674	215	326	123	664	215	325	133	0	1	0	0	0	1	0	0	0	0	215	326	133	674	0	0	0
	N MANKATO P 2-B	0085	11/4/2008 23:33	925	Precinct Tabulator	165	805	32	0	0	837	1090	837	278	403	150	831	278	402	156	0	1	0	0	1	0	0	0	0	0	278	403	156	837	0	0	0
	N MANKATO P 3-A	0090	11/4/2008 23:33	1031	Precinct Tabulator	166	842	77	0	0	919	1197	919	349	389	170	908	349	389	181	0	0	0	0	0	0	0	0	0	0	349	389	181	919	0	0	0
	N MANKATO P 3-B	0095	11/4/2008 23:33	430	Precinct Tabulator	97	334	16	0	0	350	527	350	114	160	70	344	114	161	75	0	0	0	0	0	0	0	0	0	1	114	161	75	350	0	0	0
	N MANKATO P 4-A	0100	11/4/2008 23:38	954	Precinct Tabulator	164	815	55	0	0	870	1118	870	348	355	158	861	348	354	167	0	1	0	0	1	0	0	0	0	0	348	355	167	870	0	0	0
	N MANKATO P 4-B	0105	11/4/2008 23:38	748	Precinct Tabulator	138	629	63	0	0	692	886	692	312	236	137	685	312	236	144	0	0	0	0	0	0	0	0	0	0	312	236	144	692	0	0	0
	N MANKATO P 5-A	0106	11/4/2008 23:43	209	Precinct Tabulator	72	225	13	0	0	238	281	238	126	74	37	237	126	74	38	0	0	0	0	0	0	0	0	0	0	126	74	38	238	0	0	0
	N MANKATO P 5-B	0107	11/4/2008 23:43	893	Precinct Tabulator	111	763	63	0	0	826	1004	826	418	258	146	822	418	258	150	0	0	0	0	0	0	0	0	0	0	418	258	150	826	0	0	0
	N MANKATO P 6-A	0108	11/4/2008 23:43	931	Precinct Tabulator	120	771	35	0	0	806	1051	806	344	291	164	799	344	291	171	0	0	0	0	0	0	0	0	0	0	344	291	171	806	0	0	0
	N MANKATO P 6-B	0109	11/4/2008 23:48	482	Precinct Tabulator	101	456	30	0	0	486	583	486	234	157	88	479	233	157	95	1	0	1	0	0	0	0	0	0	0	234	157	95	486	0	0	0
	OSHAWA TOWNSHIP	0110	11/5/2008 8:07	351	Precinct Tabulator	36	293	22	0	0	315	387	315	118	119	76	313	118	119	78	0	0	0	0	0	0	0	0	0	0	118	119	78	315	0	0	0
	RIDGELY TOWNSHIP	0115	11/5/2008 8:07	59	Precinct Tabulator	5	58	1	0	0	59	64	59	22	14	23	59	22	14	23	0	0	0	0	0	0	0	0	0	0	22	14	23	59	0	0	0
	ST PETER W-1 P-1	0120	11/4/2008 23:48	1810	Precinct Tabulator	439	1533	133	0	0	1666	2249	1666	586	755	309	1650	586	752	325	0	3	0	0	1	1	0	1	0	-1	586	754	326	1666	0	0	0
	ST PETER W-1 P-2	0125	11/4/2008 23:48	1307	Precinct Tabulator	183	1056	179	1	0	1236	1490	1236	470	521	227	1218	468	519	245	2	2	2	0	2	0	0	0	0	0	470	521	245	1236	0	0	0
	ST PETER W-2 P-1	0130	11/4/2008 22:52	1893	Precinct Tabulator	734	1624	69	1	0	1694	2627	1694	603	867	191	1661	603	867	224	0	0	0	0	0	0	0	0	0	0	603	867	224	1694	0	0	0
	ST PETER W-2 P-2	0135	11/4/2008 23:28	1531	Precinct Tabulator	301	1143	177	0	0	1320	1832	1320	410	668	219	1297	410	668	242	0	0	0	0	0	0	0	0	0	0	410	668	242	1320	0	0	0
	TRAVERSE TOWNSHIP	0140	11/4/2008 20:56	207	Precinct Tabulator	32	192	6	0	0	198	239	198	79	77	42	198	79	77	42	0	0	0	0	0	0	0	0	0	0	79	77	42	198	0	0	0
	WEST NEWTON TOWNSHIP	0145	11/5/2008 8:02	273	Precinct Tabulator	30	250	5	0	0	255	303	255	121	65	67	253	121	65	69	0	0	0	0	0	0	0	0	0	0	121	65	69	255	0	0	0
	TOTAL	33		20114		3805	17013	1270	3	0	18286	23919	18286	7237	7384	3460	18081	7234	7376	3664	3	9	3	0	6	2	0	1	0	0	7237	7384	3665	18286	0	0	0
NOBLES	ADRIAN	0005	11/4/2008 22:36	643	Precinct Tabulator	111	570	40	0	0	610	754	610	233	270	93	596	233	270	107	0	0	0	0	0	0	0	0	0	0	233	270	107	610	0	0	0
	BIGELOW	0010	11/4/2008 22:03	112	Precinct Tabulator	22	96	1	0	0	97	134	97	38	47	9	94	38	47	12	0	0	0	0	0	0	0	0	0	0	38	47	12	97	0	0	0
	BIGELOW TWP.	0015	11/4/2008 22:03	266	Precinct Tabulator	21	198	23	0	0	221	287	221	140	59	20	219	140	59	22	0	0	0	0	0	0	0	0	0	0	140	59	22	221	0	0	0
	BLOOM TWP.	0020	11/4/2008 22:36	125	Precinct Tabulator	4	95	4	0	0	99	129	99	41	44	13	98	41	44	14	0	0	0	0	0	0	0	0	0	0	41	44	14	99	0	0	0
	BREWSTER	0025	11/4/2008 21:29	250	Precinct Tabulator	33	199	14	0	0	213	283	213	86	91	34	211	86	91	36	0	0	0	0	0	0	0	0	0	0	86	91	36	213	0	0	0
	DEWALD TWP.	0030	11/4/2008 21:39	173	Precinct Tabulator	11	133	4	0	0	137	184	137	72	49	15	136	72	49	16	0	0	0	0	0	0	0	0	0	0	72	49	16	137	0	0	0
	DUNDEE	0035	11/4/2008 22:36	61	Precinct Tabulator	7	49	2	0	0	51	68	51	12	33	5	50	12	33	6	0	0	0	0	0	0	0	0	0	0	12	33	6	51	0	0	0
	ELK TWP.	0040	11/4/2008 21:16	172	Precinct Tabulator	11	127	7	1	0	135	183	135	73	47	15	135	73	47	15	0	0	0	0	0	0	0	0	0	0	73	47	15	135	0	0	0
	ELLSWORTH	0045	11/4/2008 22:03	303	Precinct Tabulator	40	244	18	0	0	262	343	262	139	89	18	246	139	89	33	0	1	0	1	0	0	0	0	1	0	140	89	33	262	0	0	0
	GRAHAM LAKES TWP.	0050	11/4/2008 22:36	126	Precinct Tabulator	20	119	7	0	0	126	146	126	60	55	10	125	60	55	11	0	0	0	0	0	0	0	0	0	0	60	55	11	126	0	0	0
	GRAND PRAIRIE TWP.	0055	11/4/2008 22:03	118	Precinct Tabulator	13	94	6	0	0	100	131	100	57	30	7	94	57	30	13	0	0	0	0	0	0	0	0	0	0	57	30	13	100	0	0	0
	HERSEY TWP.	0060	11/4/2008 21:39	134	Precinct Tabulator	15	116	8	0	0	124	149	124	58	52	11	121	58	52	14	0	0	0	0	0	0	0	0	0	0	58	52	14	124	0	0	0
	INDIAN LAKE TWP.	0065	11/4/2008 22:03	148	Precinct Tabulator	16	121	10	2	0	133	164	133	91	33	8	132	90	33	9	1	0	1	0	0	0	0	0	0	0	91	33	9	133	0	0	0
	KINBRAE	0070	11/4/2008 22:36	10	Precinct Tabulator	0	6	0	0	0	6	10	6	4	1	0	5	4	1	1	0	0	0	0	0	0	0	0	0	0	4	1	1	6	0	0	0
	LARKIN TWP.	0075	11/4/2008 21:29	104	Precinct Tabulator	10	87	2	0	0	89	114	89	50	32	5	87	50	32	7	0	0	0	0	0	0	0	0	0	0	50	32	7	89	0	0	0
	LEOTA TWP.	0080	11/4/2008 21:39	281	Precinct Tabulator	34	250	14	0	0	264	315	264	215	31	18	264	214	31	18	1	0	1	0	0	0	0	0	0	0	215	31	18	264	0	0	0
	LISMORE	0085	11/4/2008 21:50	129	Precinct Tabulator	7	102	8	0	0	110	136	110	31	57	20	108	31	57	22	0	0	0	0	0	0	0	0	0	0	31	57	22	110	0	0	0
	LISMORE TWP.	0090	11/4/2008 21:50	96	Precinct Tabulator	14	76	3	0	0	79	110	79	29	35	11	75	29	35	15	0	0	0	0	0	0	0	0	0	0	29	35	15	79	0	0	0
	LITTLE ROCK TWP.	0095	11/4/2008 21:50	107	Precinct Tabulator	8	88	4	0	0	92	115	92	48	30	11	89	48	30	14	0	0	0	0	0	0	0	0	0	0	48	30	14	92	0	0	0
	LORAIN TWP.	0100	11/4/2008 21:16	183	Precinct Tabulator	24	162	5	0	0	167	207	167	91	64	12	167	91	64	12	0	0	0	0	0	0	0	0	0	0	91	64	12	167	0	0	0
	OLNEY TWP.	0105	11/4/2008 22:36	98	Precinct Tabulator	10	84	3	0	0	87	108	87	45	29	10	84	45	29	13	0	0	0	0	0	0	0	0	0	0	45	29	13	87	0	0	0
	RANSOM TWP.	0110	11/4/2008 21:16	141	Precinct Tabulator	21	105	12	0	0	117	162	117	55	41	20	116	55	41	21	0	0	0	0	0	0	0	0	0	0	55	41	21	117	0	0	0
	ROUND LAKE	0115	11/4/2008 22:03	226	Precinct Tabulator	40	188	11	0	0	199	266	199	89	82	28	199	89	82	28	0	0	0	0	0	0	0	0	0	0	89	82	28	199	0	0	0
	RUSHMORE	0120	11/4/2008 21:39	184	Precinct Tabulator	17	146	8	0	0	154	201	154	70	64	16	150	70	64	20	0	0	0	0	0	0	0	0	0	0	70	64	20	154	0	0	0
	SEWARD TWP.	0125	11/4/2008 22:36	133	Precinct Tabulator	11	103	6	0	0	109	144	109	65	31	13	109	65	31	13	0	0	0	0	0	0	0	0	0	0	65	31	13	109	0	0	0
	SUMMIT LAKE TWP.	0130	11/4/2008 21:16	190	Precinct Tabulator	26	147	9	0	0	156	216	156	59	74	20	153	59	74	23	0	0	0	0	0	0	0	0	0	0	59	74	23	156	0	0	0
	WESTSIDE TWP.	0135	11/4/2008 22:36	121	Precinct Tabulator	16	84	3	0	0	87	137	87	46	27	13	86	46	27	14	0	0	0	0	0	0	0	0	0	0	46	27	14	87	0	0	0
	WILMONT	0140	11/4/2008 21:29	187	Precinct Tabulator	30	156	5	0	0	161	217	161	64	82	15	161	64	82	15	0	0	0	0	0	0	0	0	0	0	64	82	15	161	0	0	0
	WILMONT TWP.	0145	11/4/2008 21:29	119	Precinct Tabulator	5	89	6	0	0	95	124	95	38	37	14	89	38	37	20	0	0	0	0	0	0	0	0	0	0	38	37	20	95	0	0	0
	WORTHINGTON W-1 P-1	0150	11/4/2008 21:29	683	Precinct Tabulator	57	534	79	0	0	613	740	613	346	197	63	606	346	197	70	0	0	0	0	0	0	0	0	0	0	346	197	70	613	0	0	0
	WORTHINGTON W-1 P-2	0155	11/4/2008 20:41	410	Precinct Tabulator	73	312	35	0	0	347	483	347	145	156	41	342	145	156	46	0	0	0	0	0	0	0	0	0	0	145	156	46	347	0	0	0
	WORTHINGTON W-1 P-3	0160	11/4/2008 20:41	362	Precinct Tabulator	57	254	31	0	0	285	419	285	90	159	28	277	90	159	36	0	0	0	0	0	0	0	0	0	0	90	159	36	285	0	0	0
	WORTHINGTON W-1 P-4	0165	11/4/2008 20:49	438	Precinct Tabulator	89	361	33	0	1	395	527	395	127	211	53	391	127	211	57	0	0	0	0	0	0	0	0	0	0	127	211	57	395	0	0	0
	WORTHINGTON W-1 P-5	0166	11/4/2008 20:49	393	Precinct Tabulator	55	284	38	0	0	322	448	322	133	159	27	319	133	159	30	0	0	0	0	0	0	0	0	0	0	133	159	30	322	0	0	0
	WORTHINGTON W-2 P-1	0170	11/4/2008 21:16	697	Precinct Tabulator	101	518	108	0	0	626	798	626	342	205	63	610	342	206	78	0	0	0	0	0	0	0	0	0	1	342	206	78	626	0	0	0
	WORTHINGTON W-2 P-2	0175	11/4/2008 22:03	624	Precinct Tabulator	112	518	51	2	0	571	736	571	266	229	64	559	267	230	76	1	1	1	0	0	1	0	0	2	2	268	231	76	575	0	4	0
	WORTHINGTON W-2 P-3	0180	11/4/2008 22:03	434	Precinct Tabulator	68	308	35	1	0	344	502	344	129	164	42	335	129	164	51	0	0	0	0	0	0	0	0	0	0	129	164	51	344	0	0	0
	WORTHINGTON W-2 P-4	0185	11/4/2008 21:03	457	Precinct Tabulator	68	370	28	0	0	398	525	398	147	187	54	388	147	187	64	0	0	0	0	0	0	0	0	0	0	147	187	64	398	0	0	0
	WORTHINGTON W-2 P-5	0186	11/4/2008 21:03	595	Precinct Tabulator	66	450	64	2	0	516	661	516	251	198	58	507	251	198	67	0	0	0	0	0	0	0	0	0	0	251	198	67	516	0	0	0
	WORTHINGTON TWP.	0190	11/4/2008 20:49	225	Precinct Tabulator	16	165	24	0	0	189	241	189	114	50	21	185	114	50	25	0	0	0	0	0	0	0	0	0	0	114	50	25	189	0	0	0
	TOTAL	40		10258		1359	8108	769	8	1	8886	11617	8886	4189	3531	998	8718	4188	3533	1164	3	2	3	1	0	1	0	0	3	3	4192	3534	1164	8890	0	4	0
NORMAN	ADA W-1	0005	11/4/2008 23:43	446	Precinct Tabulator	90	370	46	0	0	416	536	416	195	169	44	408	195	169	52	0	0	0	0	0	0	0	0	0	0	195	169	52	416	0	0	0
	ADA W-2	0010	11/4/2008 23:53	485	Precinct Tabulator	72	377	49	0	0	426	557	426	181	186	48	415	181	186	59	0	0	0	0	0	0	0	0	0	0	181	186	59	426	0	0	0
	ANTHONY TWP.	0015	11/4/2008 21:50	37	Central Count	5	26	5	0	0	31	42	31	18	11	2	31	18	11	2	0	0	0	0	0	0	0	0	0	0	18	11	2	31	0	0	0
	BEAR PARK TWP.	0020	11/4/2008 23:09	119	Precinct Tabulator	9	102	1	0	0	103	128	103	38	48	13	99	38	48	17	0	0	0	0	0	0	0	0	0	0	38	48	17	103	0	0	0
	BORUP	0025	11/4/2008 21:29	47	Central Count	2	37	2	0	0	39	49	39	17	19	3	39	17	19	3	0	0	0	0	0	0	0	0	0	0	17	19	3	39	0	0	0
	FLOM TWP.	0030	11/4/2008 23:28	132	Precinct Tabulator	17	108	10	0	0	118	149	118	35	69	12	116	35	69	14	0	0	0	0	0	0	0	0	0	0	35	69	14	118	0	0	0
	FOSSUM TWP.	0035	11/5/2008 0:18	105	Central Count	13	96	0	0	0	96	118	96	33	51	11	95	33	51	11	0	0	0	0	0	0	0	0	0	0	33	51	11	95	0	0	0
	GARY	0040	11/4/2008 22:52	131	Precinct Tabulator	5	105	5	0	0	110	136	110	19	70	20	109	19	70	21	0	0	0	0	0	0	0	0	0	0	19	70	21	110	0	0	0
	GOOD HOPE TWP.	0045	11/4/2008 23:28	25	Central Count	4	20	4	1	0	25	29	25	12	12	1	25	12	12	1	0	0	0	0	0	0	0	0	0	0	12	12	1	25	0	0	0
	GREEN MEADOW TWP.	0050	11/4/2008 23:09	71	Central Count	6	62	3	0	0	65	77	65	14	40	10	64	14	40	11	0	0	0	0	0	0	0	0	0	0	14	40	11	65	0	0	0
	HALSTAD	0055	11/4/2008 22:36	313	Precinct Tabulator	50	224	36	0	0	260	363	260	94	110	44	248	95	109	69	0	0	0	0	0	0	0	0	1	-1	95	109	69	273	0	13	0
	HALSTAD TWP.	0060	11/4/2008 22:52	77	Precinct Tabulator	5	60	8	0	0	68	82	68	44	18	5	67	43	19	6	0	0	0	0	0	0	0	0	-1	1	43	19	6	68	0	0	0
	HEGNE TWP.	0065	11/4/2008 22:36	30	Central Count	5	27	5	0	0	32	35	32	23	7	2	32	23	7	2	0	0	0	0	0	0	0	0	0	0	23	7	2	32	0	0	0
	HENDRUM	0070	11/5/2008 0:13	183	Precinct Tabulator	32	154	6	0	0	160	215	160	67	72	20	159	67	72	21	0	0	0	0	0	0	0	0	0	0	67	72	21	160	0	0	0
	HENDRUM TWP.	0075	11/5/2008 0:08	80	Precinct Tabulator	5	58	7	0	0	65	85	65	23	25	16	64	23	25	17	0	0	0	0	0	0	0	0	0	0	23	25	17	65	0	0	0
	HOME LAKE TWP.	0080	11/5/2008 0:03	77	Central Count	12	62	12	0	0	74	89	74	25	39	9	73	25	39	10	0	0	0	0	0	0	0	0	0	0	25	39	10	74	0	0	0
	LAKE IDA TWP.	0085	11/4/2008 23:09	92	Central Count	5	84	3	0	0	87	97	87	31	40	14	85	31	40	16	0	0	0	0	0	0	0	0	0	0	31	40	16	87	0	0	0
	LEE TWP.	0090	11/4/2008 23:48	90	Central Count	3	77	2	1	0	80	93	80	23	48	9	80	23	48	9	0	0	0	0	0	0	0	0	0	0	23	48	9	80	0	0	0
	LOCKHART TWP.	0095	11/4/2008 23:38	32	Central Count	2	31	2	0	0	33	34	33	18	12	2	32	18	12	3	0	0	0	0	0	0	0	0	0	0	18	12	3	33	0	0	0
	MCDONALDSVILLE TWP.	0100	11/4/2008 21:03	104	Precinct Tabulator	11	89	6	0	0	95	115	95	52	21	22	95	52	21	22	0	0	0	0	0	0	0	0	0	0	52	21	22	95	0	0	0
	MARY TWP.	0105	11/4/2008 23:33	50	Central Count	2	43	0	0	0	43	52	43	14	19	8	41	14	19	10	0	0	0	0	0	0	0	0	0	0	14	19	10	43	0	0	0
	PERLEY	0110	11/5/2008 0:28	48	Central Count	6	44	0	0	0	44	54	44	11	25	7	43	11	25	8	0	0	0	0	0	0	0	0	0	0	11	25	8	44	0	0	0
	PLEASANT VIEW TWP.	0115	11/4/2008 21:50	64	Precinct Tabulator	4	53	9	0	0	62	68	62	18	25	18	61	18	25	19	0	0	0	0	0	0	0	0	0	0	18	25	19	62	0	0	0
	ROCKWELL TWP.	0120	11/4/2008 22:36	45	Central Count	0	36	3	0	0	39	45	39	18	14	7	39	18	14	7	0	0	0	0	0	0	0	0	0	0	18	14	7	39	0	0	0
	SHELLY	0125	11/4/2008 22:18	124	Central Count	12	90	5	0	0	95	136	95	38	40	14	92	38	40	17	0	0	0	0	0	0	0	0	0	0	38	40	17	95	0	0	0
	SHELLY TWP.	0130	11/4/2008 22:03	55	Central Count	7	50	7	0	0	57	62	57	21	25	11	57	21	25	11	0	0	0	0	0	0	0	0	0	0	21	25	11	57	0	0	0
	SPRING CREEK TWP.	0135	11/4/2008 21:39	45	Central Count	1	33	1	0	0	34	46	34	18	14	1	33	18	14	2	0	0	0	0	0	0	0	0	0	0	18	14	2	34	0	0	0
	STRAND TWP.	0140	11/4/2008 23:09	62	Central Count	3	55	3	0	0	58	65	58	12	36	10	58	12	36	10	0	0	0	0	0	0	0	0	0	0	12	36	10	58	0	0	0
	SUNDAL TWP.	0145	11/4/2008 22:18	83	Central Count	1	65	0	0	0	65	84	65	25	25	14	64	25	25	14	0	0	0	0	0	0	0	0	0	0	25	25	14	64	0	0	0
	TWIN VALLEY	0150	11/5/2008 0:23	447	Precinct Tabulator	47	327	26	0	0	353	494	353	117	166	62	345	117	166	70	0	0	0	0	0	0	0	0	0	0	117	166	70	353	0	0	0
	WAUKON TWP.	0155	11/5/2008 0:03	78	Precinct Tabulator	6	69	3	0	0	72	84	72	19	42	9	70	19	42	11	0	0	0	0	0	0	0	0	0	0	19	42	11	72	0	0	0
	WILD RICE TWP.	0160	11/4/2008 22:03	179	Precinct Tabulator	11	131	7	0	0	138	190	138	56	58	22	136	56	58	24	0	0	0	0	0	0	0	0	0	0	56	58	24	138	0	0	0
	WINCHESTER TWP.	0165	11/4/2008 21:16	34	Central Count	3	32	3	0	0	35	37	35	5	20	10	35	5	20	10	0	0	0	0	0	0	0	0	0	0	5	20	10	35	0	0	0
	TOTAL	33		3990		456	3197	279	2	0	3478	4446	3478	1334	1576	500	3410	1334	1576	579	0	0	0	0	0	0	0	0	0	0	1334	1576	579	3489	0	13	0
OLMSTED	BYRON	0005	11/4/2008 22:52	2659	Precinct Tabulator	548	2348	176	0	0	2524	3207	2524	1083	891	516	2490	1082	890	544	3	0	0	1	2	0	0	0	2	-1	1085	890	544	2519	0	0	0
	CASCADE TWP. P-1	0010	11/4/2008 22:18	1645	Precinct Tabulator	115	1267	182	0	0	1449	1760	1449	797	435	201	1433	798	434	218	1	0	1	0	0	0	0	0	2	-1	799	434	218	1451	0	2	0
	CHATFIELD	0015	11/4/2008 22:18	751	Precinct Tabulator	90	632	37	0	0	669	841	669	279	260	122	661	279	260	130	0	0	0	0	0	0	0	0	0	0	279	260	130	669	0	0	0
	DOVER	0020	11/4/2008 22:18	406	Precinct Tabulator	78	368	12	0	0	380	484	380	157	148	60	365	157	148	63	0	0	0	0	0	0	0	0	0	0	157	148	63	368	0	0	0
	DOVER TWP.	0025	11/4/2008 22:18	271	Precinct Tabulator	10	218	5	0	0	223	281	223	108	66	47	221	108	66	49	0	0	0	0	0	0	0	0	0	0	108	66	49	223	0	0	0
	ELMIRA TWP.	0030	11/4/2008 22:18	264	Precinct Tabulator	28	226	12	0	0	238	292	238	114	91	31	236	114	91	32	1	0	0	0	0	0	0	0	1	0	115	91	32	238	0	0	0
	EYOTA	0035	11/4/2008 22:18	1144	Precinct Tabulator	145	950	56	0	0	1008	1289	1006	434	354	210	998	434	354	218	0	0	0	0	0	0	0	0	0	0	434	354	218	1006	0	0	0
	EYOTA TWP.	0040	11/4/2008 22:18	316	Precinct Tabulator	26	263	6	0	0	271	342	271	153	75	38	266	153	75	43	0	0	0	0	0	0	0	0	0	0	153	75	43	271	0	0	0
	FARMINGTON TWP.	0045	11/4/2008 22:18	317	Precinct Tabulator	21	268	21	0	0	289	338	289	132	99	57	288	132	99	58	0	0	0	0	0	0	0	0	0	0	132	99	58	289	0	0	0
	HAVERHILL TWP	0050	11/4/2008 22:18	1109	Precinct Tabulator	89	873	121	0	0	994	1198	994	533	302	150	985	533	301	159	0	0	0	0	0	0	0	0	0	-1	533	301	159	993	0	0	0
	HIGH FOREST TWP.	0055	11/4/2008 22:18	707	Precinct Tabulator	49	557	45	0	0	602	756	602	317	188	89	594	317	188	97	0	0	0	0	0	0	0	0	0	0	317	188	97	602	0	0	0
	KALMAR TWP.	0060	11/4/2008 22:18	799	Precinct Tabulator	59	647	58	0	0	706	858	705	379	186	129	694	379	186	140	1	0	1	0	0	0	1	0	0	0	379	186	141	706	0	0	0
	MARION TWP. P-1	0065	11/4/2008 23:33	3029	Precinct Tabulator	336	2471	270	2	0	2743	3365	2743	1381	882	447	2710	1381	882	480	0	0	0	0	0	0	0	0	0	0	1381	882	480	2743	0	0	0
	MARION TWP. P-2	0066	11/4/2008 23:33	3	Precinct Tabulator	0	2	0	0	0	2	3	2	1	0	1	2	1	0	1	0	0	0	0	0	0	0	0	0	0	1	0	1	2	0	0	0
	NEW HAVEN TWP.	0070	11/4/2008 22:18	894	Precinct Tabulator	69	726	63	0	0	789	963	789	383	244	154	781	383	244	162	0	0	0	0	0	0	0	0	0	0	383	244	162	789	0	0	0
	ORION TWP.	0075	11/4/2008 22:18	406	Precinct Tabulator	20	319	21	0	0	340	426	340	169	113	57	339	169	113	58	0	0	0	0	0	0	0	0	0	0	169	113	58	340	0	0	0
	ORONOCO	0080	11/4/2008 22:18	756	Precinct Tabulator	120	671	33	0	0	706	876	704	361	217	114	692	361	217	128	0	0	0	0	0	0	0	0	0	0	361	217	128	706	0	0	0
	ORONOCO TWP.	0085	11/4/2008 22:52	1444	Precinct Tabulator	136	1166	125	0	0	1290	1580	1291	740	357	194	1291	740	358	203	1	0	1	0	0	0	0	0	1	1	741	358	203	1302	1	12	0
	PINE ISLAND	0088	11/4/2008 23:33	412	Precinct Tabulator	83	366	20	0	0	386	495	386	173	132	76	381	173	132	81	0	0	0	0	0	0	0	0	0	0	173	132	81	386	0	0	0
	PLEASANT GROVE TWP.	0090	11/4/2008 22:18	513	Precinct Tabulator	42	432	26	0	0	458	555	458	234	136	80	450	234	136	88	0	0	0	0	0	0	0	0	0	0	234	136	88	458	0	0	0
	QUINCY TWP.	0095	11/4/2008 22:18	219	Precinct Tabulator	13	180	7	0	0	187	232	187	98	55	30	183	98	55	34	0	0	0	0	0	0	0	0	0	0	98	55	34	187	0	0	0
	ROCHESTER W1 P1	0100	11/5/2008 0:18	1362	Precinct Tabulator	200	964	222	0	0	1192	1562	1186	512	491	169	1172	512	491	188	1	0	0	0	0	0	0	1	0	0	512	491	189	1192	0	0	0
	ROCHESTER W1 P2	0105	11/4/2008 22:18	1301	Precinct Tabulator	322	1001	108	1	0	1110	1623	1110	390	531	158	1079	390	530	189	0	1	0	0	0	1	0	0	0	0	390	531	189	1110	0	0	0
	ROCHESTER W1 P3	0110	11/4/2008 22:18	1576	Precinct Tabulator	232	1281	142	0	0	1423	1808	1423	694	517	193	1404	695	517	210	0	1	0	1	0	0	0	0	2	0	696	517	210	1423	0	0	0
	ROCHESTER W1 P4	0115	11/4/2008 22:18	1420	Precinct Tabulator	279	1115	72	1	0	1186	1699	1188	482	522	156	1160	481	522	181	1	0	1	0	0	0	0	0	0	0	482	522	181	1185	0	0	0
	ROCHESTER W1 P5	0116	11/4/2008 22:18	1007	Precinct Tabulator	133	823	95	0	0	918	1140	918	405	359	139	903	405	359	154	0	0	0	0	0	0	0	0	0	0	405	359	154	918	0	0	0
	ROCHESTER W3 P5	0117	11/4/2008 23:33	2004	Precinct Tabulator	402	1632	255	1	0	1893	2406	1888	856	709	292	1857	855	707	327	1	1	1	0	0	0	0	1	0	-2	856	707	328	1891	0	0	0
	ROCHESTER W3 P6	0118	11/5/2008 1:28	3762	Precinct Tabulator	762	3189	283	0	0	3494	4524	3472	1721	1168	545	3434	1718	1163	602	0	3	0	1	0	1	1	0	-2	-4	1719	1164	603	3486	0	0	0
	ROCHESTER W2 P1	0120	11/4/2008 22:18	1025	Precinct Tabulator	261	783	76	0	0	860	1286	859	280	450	113	843	280	450	130	0	0	0	0	0	0	0	0	0	0	280	450	130	860	0	0	0
	ROCHESTER W2 P2	0125	11/4/2008 22:52	1712	Precinct Tabulator	203	1224	305	2	0	1531	1915	1531	600	739	166	1505	597	738	192	2	4	0	1	0	4	0	1	-2	3	598	742	193	1533	0	2	0
	ROCHESTER W2 P3	0130	11/4/2008 22:18	1629	Precinct Tabulator	430	1343	109	1	0	1451	2059	1453	626	574	214	1414	625	574	251	1	0	0	1	0	0	0	0	0	0	626	574	251	1451	0	0	0
	ROCHESTER W1 P4	0135	11/4/2008 22:18	1521	Precinct Tabulator	157	1216	123	0	0	1336	1678	1339	579	520	222	1321	579	520	236	0	0	0	0	0	0	0	0	0	0	579	520	236	1335	0	0	0
	ROCHESTER W1 P6	0136	11/4/2008 22:18	895	Precinct Tabulator	123	782	110	0	0	892	1018	892	488	284	107	879	488	284	120	0	0	0	0	0	0	0	0	0	0	488	284	120	892	0	0	0
	ROCHESTER W1 P7	0137	11/4/2008 22:52	1967	Precinct Tabulator	259	1589	175	1	2	1767	2226	1767	868	632	246	1746	868	632	274	0	0	0	0	0	0	0	0	0	0	868	632	274	1774	0	7	0
	ROCHESTER W1 P8	0138	11/4/2008 22:18	1177	Precinct Tabulator	226	1050	87	0	0	1137	1403	1137	609	354	147	1110	609	354	173	0	0	0	0	0	0	0	0	0	0	609	354	173	1136	0	0	0
	ROCHESTER W1 P9	0139	11/4/2008 22:18	15	Precinct Tabulator	4	17	1	0	0	18	19	18	9	3	6	18	9	3	6	0	0	0	0	0	0	0	0	0	0	9	3	6	18	0	0	0
	ROCHESTER W3 P1	0140	11/4/2008 22:52	1455	Precinct Tabulator	256	1179	125	0	0	1304	1711	1304	523	557	204	1284	523	557	225	0	0	0	0	0	0	0	0	0	0	523	557	225	1305	0	1	0
	ROCHESTER W3 P2	0145	11/4/2008 22:52	1425	Precinct Tabulator	305	1174	125	0	0	1301	1730	1299	523	542	189	1254	523	542	236	0	0	0	0	0	0	0	0	0	0	523	542	236	1301	0	0	0
	ROCHESTER W3 P3	0150	11/5/2008 0:18	2443	Precinct Tabulator	442	2002	247	0	0	2249	2885	2249	1135	787	290	2212	1133	787	336	1	1	1	0	0	0	0	1	-1	0	1134	787	337	2258	0	9	0
	ROCHESTER W2 P4	0155	11/4/2008 22:52	2850	Precinct Tabulator	199	1971	541	2	0	2514	3049	2514	1364	857	267	2488	1364	857	295	0	0	0	0	0	0	0	0	0	0	1364	857	295	2516	0	2	0
	ROCHESTER W2 P5	0156	11/4/2008 23:33	1653	Precinct Tabulator	279	1360	115	3	0	1479	1932	1478	655	559	232	1446	655	558	265	0	1	0	0	1	0	0	0	0	0	655	559	265	1479	0	0	0
	ROCHESTER W2 P6	0157	11/4/2008 22:52	1997	Precinct Tabulator	366	1760	203	0	0	1963	2363	1963	943	713	292	1948	942	713	307	1	0	1	0	0	0	0	0	0	0	943	713	307	1963	0	0	0
	ROCHESTER W2 P7	0158	11/4/2008 22:18	88	Precinct Tabulator	37	96	36	0	0	132	125	132	97	20	13	130	97	20	15	0	0	0	0	0	0	0	0	0	0	97	20	15	132	0	0	7
	ROCHESTER W4 P1	0160	11/4/2008 22:52	880	Precinct Tabulator	141	505	202	0	0	707	1021	707	279	319	70	668	279	319	107	2	1	0	2	0	0	0	0	2	0	281	319	107	707	0	0	0
	ROCHESTER W4 P2	0165	11/4/2008 22:18	1167	Precinct Tabulator	196	740	263	0	0	1005	1363	1003	327	526	126	979	326	526	151	0	1	0	0	0	1	0	0	-1	1	326	527	151	1004	0	0	0
	ROCHESTER W4 P3	0170	11/4/2008 23:33	1270	Precinct Tabulator	217	936	113	6	0	1058	1487	1055	388	472	178	1038	384	472	198	0	0	0	0	0	0	0	0	-4	0	384	472	198	1054	0	0	0
	ROCHESTER W4 P4	0171	11/4/2008 23:33	1176	Precinct Tabulator	259	929	86	0	0	1020	1435	1015	365	485	147	997	364	486	166	0	0	0	0	0	0	0	0	-1	1	364	486	166	1016	0	0	0
	ROCHESTER W4 P5	0172	11/5/2008 0:18	1199	Precinct Tabulator	231	910	106	0	0	1017	1430	1016	389	457	156	1002	389	457	168	1	1	0	0	0	1	1	0	0	1	389	458	169	1016	0	0	0
	ROCHESTER W4 P6	0173	11/4/2008 22:18	661	Precinct Tabulator	119	423	38	0	0	461	780	461	145	250	51	446	145	250	66	0	0	0	0	0	0	0	0	0	0	145	250	66	461	0	0	0
	ROCHESTER W4 P7	0174	11/4/2008 22:52	1195	Precinct Tabulator	201	941	101	1	0	1044	1396	1043	406	455	168	1029	407	455	182	0	0	0	0	0	0	0	0	1	0	407	455	182	1044	0	0	0
	ROCHESTER W5 P1	0175	11/4/2008 22:52	1462	Precinct Tabulator	228	1066	187	0	0	1258	1690	1253	509	550	169	1228	510	550	199	0	0	0	0	0	0	0	0	1	0	510	550	199	1259	0	1	0
	ROCHESTER W5 P2	0185	11/4/2008 22:18	564	Precinct Tabulator	106	346	86	1	0	433	670	433	151	192	64	407	151	193	89	0	0	0	0	0	0	0	0	0	1	151	193	89	433	0	0	0
	ROCHESTER W5 P7	0186	11/4/2008 22:18	1378	Precinct Tabulator	204	1195	180	0	0	1375	1582	1375	711	439	205	1355	711	439	225	0	0	0	0	0	0	0	0	0	0	711	439	225	1375	0	0	0
	ROCHESTER W5 P8	0187	11/4/2008 22:18	83	Precinct Tabulator	21	72	6	0	0	78	104	78	33	43	4	80	33	43	5	0	0	0	0	0	0	0	0	0	0	33	43	5	81	2	3	0
	ROCHESTER W5 P3	0190	11/4/2008 23:33	1652	Precinct Tabulator	209	1263	187	0	0	1451	1861	1450	669	554	214	1437	669	554	228	0	0	0	0	0	0	0	0	0	0	669	554	228	1451	0	0	0
	ROCHESTER W5 P4	0191	11/5/2008 0:18	1640	Precinct Tabulator	160	1221	234	0	0	1455	1800	1455	670	571	200	1441	671	569	215	0	0	0	0	0	0	0	0	1	-2	671	569	215	1455	0	0	0
	ROCHESTER W5 P5	0192	11/4/2008 23:33	2024	Precinct Tabulator	207	1541	294	0	0	1840	2231	1835	954	652	212	1818	954	652	234	0	0	0	0	0	0	0	0	0	0	954	652	234	1840	0	0	0
	ROCHESTER W5 P6	0193	11/4/2008 23:33	1167	Precinct Tabulator	208	940	106	0	0	1053	1375	1046	467	402	167	1036	467	399	184	0	3	0	0	0	3	0	0	0	0	467	402	184	1053	0	0	0
	ROCHESTER W6 P1	0195	11/4/2008 22:18	1535	Precinct Tabulator	188	1249	166	1	0	1415	1723	1416	656	535	220	1411	655	534	234	0	1	0	0	1	0	0	0	-1	0	655	535	234	1424	0	9	0
	ROCHESTER W6 P2	0200	11/4/2008 23:33	1573	Precinct Tabulator	207	1209	207	1	0	1416	1780	1417	676	519	201	1396	675	520	221	0	0	0	0	0	0	0	0	-1	1	675	520	221	1416	0	0	0
	ROCHESTER W6 P3	0205	11/4/2008 22:18	1676	Precinct Tabulator	265	1386	176	0	0	1560	1941	1562	716	591	230	1537	716	591	253	0	0	0	0	0	0	0	0	0	0	716	591	253	1560	0	0	0
	ROCHESTER W6 P4	0206	11/4/2008 22:18	1420	Precinct Tabulator	208	1166	121	1	0	1288	1628	1288	547	529	188	1264	546	529	214	1	0	0	0	0	0	0	1	-1	0	546	529	215	1290	0	2	0
	ROCHESTER W6 P5	0207	11/4/2008 22:18	774	Precinct Tabulator	200	505	102	0	0	609	974	607	236	264	83	583	236	264	106	2	0	1	1	0	0	0	0	2	0	238	264	106	608	0	0	0
	ROCHESTER W6 P6	0208	11/4/2008 22:52	868	Precinct Tabulator	272	676	46	1	0	723	1140	723	251	348	98	697	251	348	124	0	0	0	0	0	0	0	0	0	0	251	348	124	723	0	0	0
	ROCHESTER W6 P7	0209	11/4/2008 23:33	1014	Precinct Tabulator	167	793	104	0	0	897	1181	897	374	358	140	872	374	357	165	0	0	0	0	0	0	0	0	0	-1	374	357	165	896	0	0	0
	ROCHESTER TWP	0210	11/5/2008 0:18	1358	Precinct Tabulator	126	1034	223	5	0	1266	1484	1262	661	427	151	1239	661	426	176	0	1	0	0	0	1	0	0	0	0	661	427	176	1264	0	0	0
	ROCK DELL TWP.	0215	11/4/2008 22:18	428	Precinct Tabulator	38	369	26	0	0	393	466	395	198	129	64	391	198	129	66	0	0	0	0	0	0	0	0	0	0	198	129	66	393	0	0	0
	SALEM TWP.	0220	11/4/2008 22:52	762	Precinct Tabulator	78	635	49	2	0	686	840	686	340	210	127	677	341	209	135	0	1	0	0	1	0	0	0	1	0	341	210	135	686	0	0	0
	STEWARTVILLE	0225	11/5/2008 0:18	3403	Precinct Tabulator	554	2898	188	0	0	3093	3957	3086	1473	1008	572	3053	1473	1008	612	0	0	0	0	0	0	0	0	0	0	1473	1008	612	3093	0	0	0
	VIOLA TWP.	0230	11/4/2008 22:18	354	Precinct Tabulator	38	323	10	0	0	333	392	333	178	101	53	332	178	101	54	0	0	0	0	0	0	0	0	0	0	178	101	54	333	0	0	0
	CASCADE TWP. P-2	0234	11/4/2008 22:18	56	Precinct Tabulator	2	39	2	0	0	41	58	41	26	9	6	41	26	9	6	0	0	0	0	0	0	0	0	0	0	26	9	6	41	0	0	0
	CASCADE TWP. P-3	0235	11/4/2008 22:18	277	Precinct Tabulator	23	204	49	0	0	254	300	253	151	76	26	253	151	76	27	0	0	0	0	0	0	0	0	0	0	151	76	27	254	0	0	0
	CASCADE TWP. P-4	0236	11/4/2008 22:18	4	Precinct Tabulator	0	1	2	0	0	3	4	3	1	2	0	3	1	2	0	0	0	0	0	0	0	0	0	0	0	1	2	0	3	0	0	0
	TOTAL	73		85368		13027	68016	8513	33	2	76636	98395	76564	35332	28592	11453	75377	35316	28574	12708	21	22	9	9	3	12	2	6	2	-3	35334	28589	12716	76639	3	50	7
OTTER TAIL	AASTAD TWP	0005	11/4/2008 21:50	131	Precinct Tabulator	8	96	13	0	0	109	139	109	56	37	16	109	56	37	16	0	0	0	0	0	0	0	0	0	0	56	37	16	109	0	0	0
	AMOR TWP	0010	11/4/2008 22:03	344	Precinct Tabulator	57	285	52	3	0	340	401	340	170	113	53	336	170	113	55	0	2	0	0	0	2	0	0	0	2	170	115	55	340	0	0	0
	AURDAL TWP	0015	11/4/2008 22:18	962	Precinct Tabulator	112	780	92	0	0	872	1074	872	494	268	103	865	493	268	110	0	0	0	0	0	0	0	0	-1	0	493	268	110	871	0	0	0
	BATTLE LAKE	0020	11/4/2008 22:03	520	Precinct Tabulator	95	422	83	0	0	505	615	505	264	170	62	496	264	169	70	1	0	1	0	0	0	0	0	1	-1	265	169	70	504	0	0	0
	BLOWERS TWP	0025	11/4/2008 22:52	181	Precinct Tabulator	21	156	7	0	0	163	202	163	82	47	33	162	82	47	34	0	0	0	0	0	0	0	0	0	0	82	47	34	163	0	0	0
	BLUFFTON	0030	11/4/2008 22:36	124	Precinct Tabulator	10	105	5	0	0	110	134	110	65	23	19	107	65	23	22	0	0	0	0	0	0	0	0	0	0	65	23	22	110	0	0	0
	BLUFFTON TWP	0035	11/4/2008 22:18	264	Precinct Tabulator	42	228	15	0	0	243	306	243	143	53	44	240	143	53	47	0	0	0	0	0	0	0	0	0	0	143	53	47	243	0	0	0
	BUSE TWP	0040	11/4/2008 21:50	360	Precinct Tabulator	45	279	35	1	0	315	405	315	218	62	34	314	218	62	35	0	0	0	0	0	0	0	0	0	0	218	62	35	315	0	0	0
	BUTLER TWP	0045	11/4/2008 22:36	170	Precinct Tabulator	27	151	18	0	0	169	197	169	94	50	24	168	94	50	25	0	0	0	0	0	0	0	0	0	0	94	50	25	169	0	0	0
	CANDOR TWP	0050	11/4/2008 22:36	391	Precinct Tabulator	42	333	43	0	0	376	433	376	228	96	49	373	228	96	52	0	0	0	0	0	0	0	0	0	0	228	96	52	376	0	0	0
	CARLISLE TWP	0055	11/4/2008 21:50	133	Precinct Tabulator	9	106	4	0	0	110	142	110	68	31	11	110	68	31	11	0	0	0	0	0	0	0	0	0	0	68	31	11	110	0	0	0
	CLITHERALL	0060	11/4/2008 21:50	66	Precinct Tabulator	7	41	0	0	0	41	73	41	12	21	8	41	12	21	8	0	0	0	0	0	0	0	0	0	0	12	21	8	41	0	0	0
	CLITHERALL TWP	0065	11/4/2008 22:36	353	Precinct Tabulator	27	293	32	0	0	325	380	325	173	112	39	324	173	112	40	0	0	0	0	0	0	0	0	0	0	173	112	40	325	0	0	0
	COMPTON TWP	0070	11/4/2008 23:33	384	Precinct Tabulator	34	334	13	0	0	347	418	347	208	84	53	345	208	84	55	0	0	0	0	0	0	0	0	0	0	208	84	55	347	0	0	0
	CORLISS TWP	0075	11/4/2008 22:36	291	Precinct Tabulator	64	271	29	0	0	300	355	300	156	91	51	298	156	91	53	0	0	0	0	0	0	0	0	0	0	156	91	53	300	0	0	0
	DALTON	0080	11/4/2008 21:50	150	Precinct Tabulator	20	131	6	0	0	137	170	137	62	54	21	137	62	54	21	0	0	0	0	0	0	0	0	0	0	62	54	21	137	0	0	0
	DANE PRAIRIE TWP	0085	11/4/2008 21:50	599	Precinct Tabulator	53	487	60	1	0	548	652	548	333	144	69	546	333	144	71	0	0	0	0	0	0	0	0	0	0	333	144	71	548	0	0	0
	DEAD LAKE TWP	0090	11/4/2008 22:18	364	Precinct Tabulator	35	268	43	0	0	311	399	311	170	111	27	308	170	111	30	0	0	0	0	0	0	0	0	0	0	170	111	30	311	0	0	0
	DEER CREEK	0095	11/4/2008 23:33	186	Precinct Tabulator	20	142	6	0	0	148	206	148	74	56	16	146	74	56	18	0	0	0	0	0	0	0	0	0	0	74	56	18	148	0	0	0
	DEER CREEK TWP	0100	11/4/2008 23:33	204	Precinct Tabulator	33	175	9	0	0	184	237	184	98	56	29	183	97	56	30	1	0	1	0	0	0	0	0	0	0	98	56	30	184	0	0	0
	DENT	0105	11/4/2008 22:18	115	Precinct Tabulator	21	103	5	1	0	109	136	109	62	30	17	109	62	30	17	0	0	0	0	0	0	0	0	0	0	62	30	17	109	0	0	0
	DORA TWP	0110	11/4/2008 23:33	505	Precinct Tabulator	57	402	67	0	0	469	562	469	220	189	57	466	220	189	60	0	0	0	0	0	0	0	0	0	0	220	189	60	469	0	0	0
	DUNN TWP	0115	11/4/2008 22:36	708	Precinct Tabulator	73	494	142	0	0	636	781	636	351	212	68	631	351	213	72	0	0	0	0	0	0	0	0	0	0	351	213	72	636	0	0	0
	EAGLE LAKE TWP	0120	11/4/2008 22:36	264	Precinct Tabulator	34	234	20	0	0	254	298	254	115	89	48	252	115	89	50	0	0	0	0	0	0	0	0	0	0	115	89	50	254	0	0	0
	EASTERN TWP	0125	11/4/2008 22:03	165	Precinct Tabulator	17	143	7	0	0	150	182	150	49	65	36	150	49	65	36	0	0	0	0	0	0	0	0	0	0	49	65	36	150	0	0	0
	EDNA TWP	0130	11/4/2008 22:03	628	Precinct Tabulator	71	512	92	0	0	604	699	604	346	185	64	595	346	185	72	1	0	0	0	0	0	1	0	0	0	346	185	73	604	0	0	0
	EFFINGTON TWP	0135	11/4/2008 23:09	158	Precinct Tabulator	20	135	7	0	0	142	178	142	68	44	28	140	68	44	30	0	0	0	0	0	0	0	0	0	0	68	44	30	142	0	0	0
	ELIZABETH	0140	11/4/2008 23:09	105	Precinct Tabulator	10	89	4	0	0	93	115	93	38	43	12	93	38	43	12	0	0	0	0	0	0	0	0	0	0	38	43	12	93	0	0	0
	ELIZABETH TWP	0145	11/4/2008 23:09	510	Precinct Tabulator	67	448	38	0	0	486	577	486	244	165	71	480	244	165	77	0	0	0	0	0	0	0	0	0	0	244	165	77	486	0	0	0
	ELMO TWP	0150	11/4/2008 22:36	198	Precinct Tabulator	25	173	9	1	0	183	223	183	74	78	31	183	74	78	31	0	0	0	0	0	0	0	0	0	0	74	78	31	183	0	0	0
	ERHARD	0155	11/4/2008 21:50	97	Precinct Tabulator	6	67	0	0	0	67	103	67	33	23	11	67	33	23	11	0	0	0	0	0	0	0	0	0	0	33	23	11	67	0	0	0
	ERHARDS GROVE TWP	0160	11/4/2008 21:50	274	Precinct Tabulator	40	251	13	0	0	264	314	264	103	112	49	264	103	112	49	0	0	0	0	0	0	0	0	0	0	103	112	49	264	0	0	0
	EVERTS TWP	0165	11/4/2008 22:18	573	Precinct Tabulator	58	463	81	4	0	548	631	548	274	196	74	544	273	196	77	0	1	0	0	0	0	1	0	-1	0	273	196	78	547	0	0	0
	FERGUS FALLS W-1 P-1	0170	11/4/2008 22:18	916	Precinct Tabulator	171	642	112	3	0	757	1087	757	390	264	92	746	390	264	103	0	0	0	0	0	0	0	0	0	0	390	264	103	757	0	0	0
	FERGUS FALLS W-1 P-2	0175	11/4/2008 22:18	929	Precinct Tabulator	123	592	172	0	0	764	1052	764	431	240	83	754	430	240	92	1	1	0	1	0	0	0	1	0	0	431	240	93	764	0	0	0
	FERGUS FALLS W-2 P-1	0180	11/4/2008 21:50	1016	Precinct Tabulator	153	781	115	0	0	896	1169	896	473	317	96	886	473	317	106	0	0	0	0	0	0	0	0	0	0	473	317	106	896	0	0	0
	FERGUS FALLS W-2 P-2	0185	11/4/2008 21:50	1249	Precinct Tabulator	163	980	163	4	0	1147	1412	1147	666	348	125	1139	666	348	133	0	0	0	0	0	0	0	0	0	0	666	348	133	1147	0	0	0
	FERGUS FALLS W-3 P-1	0190	11/4/2008 22:36	894	Precinct Tabulator	128	579	181	1	1	762	1022	762	385	265	97	747	385	264	112	0	0	0	0	0	0	0	0	0	-1	385	264	112	761	0	0	0
	FERGUS FALLS W-3 P-2	0195	11/4/2008 22:36	985	Precinct Tabulator	228	771	101	0	0	872	1213	872	482	285	93	860	482	285	105	0	0	0	0	0	0	0	0	0	0	482	285	105	872	0	0	0
	FERGUS FALLS W-4 P-1	0200	11/4/2008 22:03	1021	Precinct Tabulator	209	812	108	0	0	920	1230	920	498	307	105	910	498	307	115	0	1	0	0	0	1	0	0	0	1	498	308	115	921	0	1	0
	FERGUS FALLS W-4 P-2	0205	11/4/2008 22:03	1032	Precinct Tabulator	197	749	163	0	0	912	1229	912	524	266	112	902	524	266	122	0	0	0	0	0	0	0	0	0	0	524	266	122	912	0	0	0
	FERGUS FALLS TWP	0210	11/4/2008 22:03	699	Precinct Tabulator	65	570	54	0	0	624	764	624	368	171	83	622	368	171	85	0	0	0	0	0	0	0	0	0	0	368	171	85	624	0	0	0
	FOLDEN TWP	0215	11/4/2008 23:09	187	Precinct Tabulator	15	156	14	0	0	170	202	170	72	65	33	170	72	65	33	0	0	0	0	0	0	0	0	0	0	72	65	33	170	0	0	0
	FRIBERG TWP	0220	11/4/2008 23:09	507	Precinct Tabulator	53	410	48	0	0	458	560	458	211	182	62	455	211	182	65	0	0	0	0	0	0	0	0	0	0	211	182	65	458	0	0	0
	GIRARD TWP	0225	11/4/2008 22:52	579	Precinct Tabulator	52	484	78	1	0	563	631	563	299	185	78	562	299	185	79	0	0	0	0	0	0	0	0	0	0	299	185	79	563	0	0	0
	GORMAN TWP	0230	11/4/2008 22:18	315	Precinct Tabulator	30	269	16	1	0	286	345	286	155	85	44	284	155	85	46	0	0	0	0	0	0	0	0	0	0	155	85	46	286	0	0	0
	HENNING	0235	11/4/2008 23:33	446	Precinct Tabulator	82	388	32	0	0	420	528	420	224	121	69	414	224	121	75	0	0	0	0	0	0	0	0	0	0	224	121	75	420	0	0	0
	HENNING TWP	0240	11/4/2008 23:33	213	Precinct Tabulator	28	187	15	0	0	202	241	202	100	62	37	199	100	62	40	0	0	0	0	0	0	0	0	0	0	100	62	40	202	0	0	0
	HOBART TWP	0245	11/4/2008 23:33	557	Precinct Tabulator	73	487	38	2	0	527	630	527	280	187	56	523	280	187	60	0	0	0	0	0	0	0	0	0	0	280	187	60	527	0	0	0
	HOMESTEAD TWP	0250	11/4/2008 22:18	200	Precinct Tabulator	30	171	14	0	0	185	230	185	81	70	32	183	81	70	34	0	0	0	0	0	0	0	0	0	0	81	70	34	185	0	0	0
	INMAN TWP	0255	11/4/2008 22:03	157	Precinct Tabulator	24	135	6	0	0	141	181	141	59	55	25	139	59	55	27	0	0	0	0	0	0	0	0	0	0	59	55	27	141	0	0	0
	LEAF LAKE TWP	0260	11/4/2008 23:33	354	Precinct Tabulator	43	310	31	0	2	343	397	343	178	107	52	337	178	107	58	0	0	0	0	0	0	0	0	0	0	178	107	58	343	0	0	0
	LEAF MOUNTAIN TWP	0265	11/4/2008 22:36	170	Precinct Tabulator	14	147	15	0	0	162	184	162	70	58	32	160	70	58	34	0	0	0	0	0	0	0	0	0	0	70	58	34	162	0	0	0
	LIDA TWP	0270	11/4/2008 22:03	586	Precinct Tabulator	68	444	105	1	0	550	654	550	267	189	84	540	267	189	94	0	0	0	0	0	0	0	0	0	0	267	189	94	550	0	0	0
	MAINE TWP	0275	11/4/2008 22:03	452	Precinct Tabulator	66	376	58	0	0	434	518	434	240	136	49	425	240	136	58	0	0	0	0	0	0	0	0	0	0	240	136	58	434	0	0	0
	MAPLEWOOD TWP	0280	11/4/2008 21:50	186	Precinct Tabulator	28	169	9	0	0	178	214	178	88	66	23	177	88	66	24	0	0	0	0	0	0	0	0	0	0	88	66	24	178	0	0	0
	NEWTON TWP	0285	11/4/2008 23:09	474	Precinct Tabulator	68	438	17	0	0	455	542	455	216	146	93	455	216	146	93	0	0	0	0	0	0	0	0	0	0	216	146	93	455	0	0	0
	NEW YORK MILLS	0290	11/4/2008 23:09	643	Precinct Tabulator	151	523	47	1	0	571	794	571	263	207	89	559	263	207	99	0	1	0	0	0	1	0	0	0	1	263	208	99	570	0	0	0
	NIDAROS TWP	0295	11/4/2008 21:50	227	Precinct Tabulator	18	193	21	0	0	214	245	214	101	83	29	213	101	83	30	0	0	0	0	0	0	0	0	0	0	101	83	30	214	0	0	0
	NORWEGIAN GROVE TWP	0300	11/4/2008 21:50	212	Precinct Tabulator	15	179	7	0	0	186	227	186	88	71	26	185	88	71	27	0	0	0	0	0	0	0	0	0	0	88	71	27	186	0	0	0
	OAK VALLEY TWP	0305	11/4/2008 22:03	197	Precinct Tabulator	30	180	4	0	0	184	227	184	75	56	50	181	75	56	53	0	0	0	0	0	0	0	0	0	0	75	56	53	184	0	0	0
	ORWELL TWP	0310	11/4/2008 21:50	121	Precinct Tabulator	15	98	6	0	0	104	136	104	52	34	17	103	52	34	18	0	0	0	0	0	0	0	0	0	0	52	34	18	104	0	0	0
	OSCAR TWP	0315	11/4/2008 21:50	145	Precinct Tabulator	15	116	8	0	0	124	160	124	72	35	16	123	72	35	17	0	0	0	0	0	0	0	0	0	0	72	35	17	124	0	0	0
	OTTER TAIL	0320	11/4/2008 23:33	342	Precinct Tabulator	71	304	39	3	0	346	413	346	210	89	42	341	210	89	47	0	0	0	0	0	0	0	0	0	0	210	89	47	346	0	0	0
	OTTER TAIL TWP	0325	11/4/2008 21:50	382	Precinct Tabulator	61	297	60	1	0	358	443	358	209	90	56	355	209	90	59	0	0	0	0	0	0	0	0	0	0	209	90	59	358	0	0	0
	OTTO TWP	0330	11/4/2008 22:18	348	Precinct Tabulator	48	290	34	0	0	324	396	324	184	74	64	322	184	74	66	0	0	0	0	0	0	0	0	0	0	184	74	66	324	0	0	0
	PADDOCK TWP	0335	11/4/2008 22:52	201	Precinct Tabulator	32	173	13	0	0	186	233	186	101	48	36	185	101	48	37	0	0	0	0	0	0	0	0	0	0	101	48	37	186	0	0	0
	PARKERS PRAIRIE	0340	11/4/2008 23:33	610	Precinct Tabulator	114	531	68	0	0	599	724	599	283	212	94	589	283	212	104	0	0	0	0	0	0	0	0	0	0	283	212	104	599	0	0	0
	PARKERS PRAIRIE TWP	0345	11/4/2008 23:33	216	Precinct Tabulator	36	193	17	0	0	210	252	210	102	71	37	210	102	71	37	0	0	0	0	0	0	0	0	0	0	102	71	37	210	0	0	0
	PELICAN TWP	0350	11/4/2008 22:52	469	Precinct Tabulator	48	394	45	0	0	439	517	439	202	163	67	432	202	163	74	0	0	0	0	0	0	0	0	0	0	202	163	74	439	0	0	0
	PELICAN RAPIDS	0355	11/4/2008 23:09	962	Precinct Tabulator	179	744	127	2	0	873	1141	873	365	349	123	837	364	349	157	1	0	0	0	0	0	0	1	-1	0	364	349	158	871	0	0	0
	PERHAM	0360	11/4/2008 22:36	1445	Precinct Tabulator	383	1227	179	3	0	1409	1828	1409	760	435	185	1380	760	435	213	1	0	0	1	0	0	0	0	1	0	761	435	213	1409	0	0	0
	PERHAM TWP	0365	11/4/2008 22:52	513	Precinct Tabulator	85	466	32	0	0	498	598	498	315	122	59	496	315	122	61	0	0	0	0	0	0	0	0	0	0	315	122	61	498	0	0	0
	PINE LAKE TWP	0370	11/4/2008 22:52	399	Precinct Tabulator	71	369	34	0	0	403	470	403	222	125	50	397	222	125	56	0	0	0	0	0	0	0	0	0	0	222	125	56	403	0	0	0
	RICHVILLE	0375	11/4/2008 22:03	54	Precinct Tabulator	4	42	1	0	0	43	58	43	16	13	14	43	16	13	14	0	0	0	0	0	0	0	0	0	0	16	13	14	43	0	0	0
	ROTHSAY	0380	11/4/2008 21:50	122	Precinct Tabulator	17	92	4	0	0	96	139	96	40	39	15	94	40	39	17	0	0	0	0	0	0	0	0	0	0	40	39	17	96	0	0	0
	RUSH LAKE TWP	0385	11/4/2008 22:03	619	Precinct Tabulator	93	537	65	0	0	602	712	602	339	147	113	599	339	147	116	0	0	0	0	0	0	0	0	0	0	339	147	116	602	0	0	0
	ST OLAF TWP	0390	11/4/2008 22:03	241	Precinct Tabulator	27	202	18	1	0	221	268	221	115	64	39	218	115	64	42	0	0	0	0	0	0	0	0	0	0	115	64	42	221	0	0	0
	SCAMBLER TWP	0395	11/4/2008 22:18	383	Precinct Tabulator	32	281	44	1	0	326	415	326	157	125	43	325	157	125	44	0	0	0	0	0	0	0	0	0	0	157	125	44	326	0	0	0
	STAR LAKE TWP	0400	11/4/2008 22:36	261	Precinct Tabulator	60	247	27	0	0	274	321	274	126	107	41	274	126	107	41	0	0	0	0	0	0	0	0	0	0	126	107	41	274	0	0	0
	SVERDRUP TWP	0405	11/4/2008 22:03	404	Precinct Tabulator	53	343	38	0	0	381	457	381	182	136	60	378	182	136	63	0	0	0	0	0	0	0	0	0	0	182	136	63	381	0	0	0
	TORDENSKJOLD TWP	0410	11/4/2008 22:03	365	Precinct Tabulator	54	318	32	0	0	350	419	350	154	143	52	349	154	143	53	0	0	0	0	0	0	0	0	0	0	154	143	53	350	0	0	0
	TRONDHJEM TWP	0415	11/4/2008 22:18	109	Precinct Tabulator	20	104	5	0	0	109	129	109	51	40	18	109	51	40	18	0	0	0	0	0	0	0	0	0	0	51	40	18	109	0	0	0
	TUMULI TWP	0420	11/4/2008 21:50	322	Precinct Tabulator	36	279	35	0	0	314	358	314	157	120	34	311	157	120	37	0	0	0	0	0	0	0	0	0	0	157	120	37	314	0	0	0
	UNDERWOOD	0425	11/4/2008 23:33	196	Precinct Tabulator	51	181	12	0	0	193	247	193	76	80	34	190	76	80	37	0	0	0	0	0	0	0	0	0	0	76	80	37	193	0	0	0
	URBANK	0430	11/4/2008 23:09	31	Precinct Tabulator	2	21	1	0	0	22	33	22	14	5	3	22	14	5	3	0	0	0	0	0	0	0	0	0	0	14	5	3	22	0	0	0
	VERGAS	0435	11/4/2008 23:33	235	Precinct Tabulator	30	200	9	0	0	209	265	209	104	77	26	207	104	77	28	0	0	0	0	0	0	0	0	0	0	104	77	28	209	0	0	0
	VINING	0440	11/4/2008 21:50	49	Precinct Tabulator	2	41	4	0	0	45	51	45	16	20	8	44	16	20	9	0	0	0	0	0	0	0	0	0	0	16	20	9	45	0	0	0
	WADENA P-4	0445	11/4/2008 23:33	42	Precinct Tabulator	4	31	9	0	0	40	46	40	27	8	5	40	27	8	5	0	0	0	0	0	0	0	0	0	0	27	8	5	40	0	0	0
	WESTERN TWP	0450	11/4/2008 21:50	90	Precinct Tabulator	5	64	11	0	0	75	95	75	45	21	9	75	45	21	9	0	0	0	0	0	0	0	0	0	0	45	21	9	75	0	0	0
	WOODSIDE TWP	0455	11/4/2008 22:36	166	Precinct Tabulator	12	126	5	0	0	131	178	131	75	41	15	131	75	41	15	0	0	0	0	0	0	0	0	0	0	75	41	15	131	0	0	0
	TOTAL	91		35722		5245	29030	3776	36	3	32845	40967	32845	17200	10737	4551	32488	17195	10736	4896	6	6	2	2	0	4	2	2	-1	2	17199	10740	4900	32839	0	1	0
PENNINGTON	BLACK RIVER TWP	0005	11/4/2008 23:28	50	Precinct Tabulator	4	35	2	0	0	37	54	37	21	12	4	37	21	12	4	0	0	0	0	0	0	0	0	0	0	21	12	4	37	0	0	0
	BRAY TWP	0010	11/4/2008 23:28	39	Precinct Tabulator	6	32	2	0	0	34	45	34	20	9	5	34	20	9	5	0	0	0	0	0	0	0	0	0	0	20	9	5	34	0	0	0
	CLOVERLEAF TWP	0015	11/4/2008 21:16	44	Precinct Tabulator	2	42	0	0	0	42	46	42	28	10	3	41	28	10	4	0	0	0	0	0	0	0	0	0	0	28	10	4	42	0	0	0
	DEER PARK TWP	0020	11/4/2008 22:18	84	Precinct Tabulator	8	65	11	0	0	76	92	76	29	40	6	75	29	40	7	0	0	0	0	0	0	0	0	0	0	29	40	7	76	0	0	0
	GOODRIDGE	0025	11/4/2008 22:03	60	Precinct Tabulator	10	47	3	0	0	50	70	50	16	28	5	49	16	28	6	0	0	0	0	0	0	0	0	0	0	16	28	6	50	0	0	0
	GOODRIDGE TWP	0030	11/4/2008 22:03	38	Precinct Tabulator	7	34	1	0	0	35	45	35	20	14	0	34	20	14	1	0	0	0	0	0	0	0	0	0	0	20	14	1	35	0	0	0
	HICKORY TWP	0035	11/4/2008 21:50	57	Precinct Tabulator	6	46	4	0	0	50	63	50	16	27	7	50	16	27	7	0	0	0	0	0	0	0	0	0	0	16	27	7	50	0	0	0
	HIGHLANDING TWP	0040	11/4/2008 21:50	105	Precinct Tabulator	20	93	10	0	0	103	125	103	36	55	12	103	36	55	12	0	0	0	0	0	0	0	0	0	0	36	55	12	103	0	0	0
	KRATKA TWP	0045	11/4/2008 21:16	77	Precinct Tabulator	12	72	2	0	0	74	89	74	34	24	15	73	34	24	16	0	0	0	0	0	0	0	0	0	0	34	24	16	74	0	0	0
	MAYFIELD TWP	0050	11/4/2008 22:03	49	Precinct Tabulator	2	32	4	0	0	36	51	36	12	13	11	36	12	13	11	0	0	0	0	0	0	0	0	0	0	12	13	11	36	0	0	0
	NORDEN TWP	0055	11/4/2008 21:29	240	Precinct Tabulator	28	205	9	0	0	214	268	214	103	83	24	210	103	83	28	0	0	0	0	0	0	0	0	0	0	103	83	28	214	0	0	0
	NORTH TWP	0060	11/4/2008 21:03	391	Precinct Tabulator	58	343	24	0	0	367	449	367	179	129	55	363	179	129	59	0	0	0	0	0	0	0	0	0	0	179	129	59	367	0	0	0
	NUMEDAL TWP	0065	11/4/2008 21:29	50	Precinct Tabulator	7	50	0	0	0	50	57	50	23	12	14	49	22	12	15	1	0	0	1	0	0	0	0	0	0	23	12	15	50	0	0	0
	POLK CENTRE TWP	0070	11/4/2008 23:28	41	Precinct Tabulator	2	34	3	0	0	37	43	37	22	14	1	37	22	14	1	0	0	0	0	0	0	0	0	0	0	22	14	1	37	0	0	0
	REINER TWP	0075	11/4/2008 22:18	49	Precinct Tabulator	9	47	2	0	0	49	58	49	17	26	6	49	17	26	6	0	0	0	0	0	0	0	0	0	0	17	26	6	49	0	0	0
	RIVER FALLS TWP	0080	11/4/2008 23:33	112	Precinct Tabulator	12	100	4	0	0	104	124	104	61	26	15	102	61	26	17	0	0	0	0	0	0	0	0	0	0	61	26	17	104	0	0	0
	ROCKSBURY TWP EAST	0085	11/4/2008 23:38	332	Precinct Tabulator	50	299	21	0	0	320	382	320	143	121	49	313	143	121	56	0	0	0	0	0	0	0	0	0	0	143	121	56	320	0	0	0
	ROCKSBURY TWP WEST	0090	11/4/2008 23:43	340	Precinct Tabulator	61	304	26	0	0	330	401	330	188	97	36	321	189	97	44	0	0	0	0	0	0	0	0	1	0	189	97	44	330	0	0	0

County	Precinct Name	Precinct Code	Date/Time First Reported	Voters Registered at 7AM	Voting Equipment	Registered on Election Day	Signatures	Regular Military Overseas Ballots	Federal Absentee Ballots	Presidential Absentee Ballots	Total Voters on Nov 4th Lawful or Otherwise	Registered Voters	Acknowledged Attempts On November 4th	November 17th 2008 7:18:47 AM CT Coleman	Franken	Other	Total	Recounted Coleman	Franken	Other	Challenges Franken	Coleman	Disposition Col [W]	Col [CB]	Fra [W]	Fra [CB]	Other [W]	Other [CB]	Change Coleman	Franken	Final Recount Totals COLEMAN	FRANKEN	OTHER	TOTAL	Total Voters 11/4 - Pre-Recount Results 11/17	Total Voters 11/4 - Final Recount Results 1/5	Registered Voters 11/4 - Final Recount Results 1/5
PENNINGTON	ST HILAIRE	0095	11/4/2008 22:36	154	Precinct Tabulator	24	134	6	0	0	140	178	140	59	60	19	138	59	60	21	0	0	0	0	0	0	0	0	0	0	59	60	21	140	0	0	0
	SANDERS TWP	0100	11/4/2008 21:16	182	Precinct Tabulator	22	146	20	0	0	167	204	166	101	42	22	165	101	42	24	0	0	0	0	0	0	0	0	0	0	101	42	24	167	0	0	0
	SILVERTON TWP	0105	11/4/2008 22:36	99	Precinct Tabulator	12	80	6	0	0	86	111	86	37	34	15	86	37	34	15	0	0	0	0	0	0	0	0	0	0	37	34	15	86	0	0	0
	SMILEY TWP	0110	11/4/2008 23:48	303	Precinct Tabulator	56	259	18	3	0	280	359	280	120	109	46	275	120	109	51	0	0	0	0	0	0	0	0	0	0	120	109	51	280	0	0	0
	STAR TWP	0115	11/4/2008 21:39	83	Precinct Tabulator	8	66	3	0	0	69	91	69	17	38	14	69	17	38	14	0	0	0	0	0	0	0	0	0	0	17	38	14	69	0	0	0
	THIEF RIVER FALLS(1A)	0120	11/4/2008 22:52	430	Precinct Tabulator	119	381	31	0	0	412	549	412	199	142	62	403	199	142	71	0	0	0	0	0	0	0	0	0	0	199	142	71	412	0	0	0
	THIEF RIVER FALLS(1B)	0125	11/4/2008 22:52	379	Precinct Tabulator	115	346	29	0	0	375	494	375	180	129	55	364	180	129	66	0	0	0	0	0	0	0	0	0	0	180	129	66	375	0	0	0
	THIEF RIVER FALLS(2A)	0135	11/4/2008 23:53	513	Precinct Tabulator	98	423	26	0	0	449	611	449	206	167	70	443	206	167	76	0	0	0	0	0	0	0	0	0	0	206	167	76	449	0	0	0
	THIEF RIVER FALLS(2B)	0140	11/5/2008 0:13	356	Precinct Tabulator	77	277	21	0	2	300	433	300	135	120	35	290	135	120	45	0	0	0	0	0	0	0	0	0	0	135	120	45	300	0	0	0
	THIEF RIVER FALLS(3A)	0150	11/5/2008 0:43	404	Precinct Tabulator	137	334	48	0	0	382	541	382	158	168	49	375	158	168	56	0	0	0	0	0	0	0	0	0	0	158	168	56	382	0	0	0
	THIEF RIVER FALLS(3B)	0155	11/5/2008 0:18	391	Precinct Tabulator	95	282	71	0	0	353	486	353	167	130	46	343	167	130	55	1	0	0	1	0	0	0	0	1	0	168	130	55	353	0	0	0
	THIEF RIVER FALLS(4A)	0165	11/4/2008 23:09	451	Precinct Tabulator	98	401	19	0	0	421	549	420	197	178	42	417	197	178	46	0	0	0	0	0	0	0	0	0	0	197	178	46	421	0	0	0
	THIEF RIVER FALLS(4B)	0170	11/4/2008 23:09	391	Precinct Tabulator	85	329	16	0	0	345	476	345	163	140	39	342	163	140	42	0	0	0	0	0	0	0	0	0	0	163	140	42	345	0	0	0
	THIEF RIVER FALLS(5A)	0180	11/5/2008 0:23	583	Precinct Tabulator	114	510	43	0	0	553	697	553	254	214	75	543	254	214	87	0	0	0	0	0	0	0	0	0	0	254	214	87	555	0	2	0
	THIEF RIVER FALLS(5B)	0185	11/5/2008 0:33	473	Precinct Tabulator	121	415	47	0	0	462	594	462	263	147	42	452	263	147	50	0	0	0	0	0	0	0	0	0	0	263	147	50	460	0	0	0
	WYANDOTTE TWP	0195	11/4/2008 22:36	65	Precinct Tabulator	11	51	3	0	0	54	76	54	13	37	3	53	13	37	4	0	0	0	0	0	0	0	0	0	0	13	37	4	54	0	0	0
	TOTAL	34		7415		1496	6314	535	3	2	6856	8911	6854	3237	2595	902	6734	3237	2595	1022	2	0	0	2	0	0	0	0	2	0	3239	2595	1022	6856	0	2	0
PINE	ARLONE TWP.	0005	11/5/2008 0:03	242	Hand Count	33	216	15	0	0	231	275	231	78	90	47	215	79	90	47	0	0	0	0	0	0	0	0	1	0	79	90	47	216	0	0	0
	ARNA TWP.	0010	11/4/2008 23:28	73	Hand Count	6	56	4	0	0	60	79	60	22	30	7	59	22	30	8	0	0	0	0	0	0	0	0	0	0	22	30	8	60	0	0	0
	ASKOV	0015	11/5/2008 0:13	220	Precinct Tabulator	34	187	9	0	0	196	254	196	72	94	27	193	72	95	29	0	0	0	0	0	0	0	0	0	1	72	95	29	196	0	0	0
	BARRY TWP.	0020	11/4/2008 21:50	376	Precinct Tabulator	38	238	17	0	0	293	414	255	116	125	50	291	116	125	52	0	0	0	0	0	0	0	0	0	0	116	125	52	293	0	0	0
	BIRCH CREEK TWP.	0025	11/5/2008 0:18	163	Hand Count	12	127	8	0	0	135	175	135	35	78	22	135	35	78	22	0	0	0	0	0	0	0	0	0	0	35	78	22	135	0	0	0
	BREMEN TWP.	0030	11/4/2008 23:28	154	Central Count	21	134	9	0	0	143	175	143	46	65	30	141	47	65	31	0	0	0	0	0	0	0	0	1	0	47	65	31	143	0	0	0
	BROOK PARK	0035	11/4/2008 22:36	63	Central Count	7	58	0	0	0	58	70	58	8	42	8	58	8	42	8	0	0	0	0	0	0	0	0	0	0	8	42	8	58	0	0	0
	BROOK PARK TWP.	0040	11/4/2008 21:50	291	Hand Count	45	229	14	0	0	243	336	243	96	100	44	240	95	100	47	1	0	1	0	0	0	0	0	0	0	96	100	47	243	0	0	0
	BRUNO	0045	11/4/2008 22:03	61	Central Count	0	47	0	0	0	47	61	47	19	19	9	47	19	19	9	0	0	0	0	0	0	0	0	0	0	19	19	9	47	0	0	0
	BRUNO TWP.	0050	11/5/2008 0:28	99	Central Count	6	84	0	1	0	85	105	85	32	32	21	85	32	32	21	0	0	0	0	0	0	0	0	0	0	32	32	21	85	0	0	0
	CHENGWATANA TWP.	0055	11/5/2008 0:03	593	Precinct Tabulator	790	504	33	0	0	537	1383	537	245	202	82	529	245	203	89	0	0	0	0	0	0	0	0	0	1	245	203	89	537	0	0	0
	CLOVER TWP.	0060	11/5/2008 0:58	204	Central Count	24	162	24	0	0	186	228	186	99	53	33	185	99	53	34	0	0	0	0	0	0	0	0	0	0	99	53	34	186	0	0	0
	CROSBY TWP.	0065	11/4/2008 22:52	76	Hand Count	9	56	11	0	0	67	85	67	34	24	9	67	34	24	9	0	0	0	0	0	0	0	0	0	0	34	24	9	67	0	0	0
	DANFORTH TWP.	0070	11/4/2008 23:09	57	Hand Count	2	47	3	0	0	50	59	50	35	7	8	50	35	7	8	0	0	0	0	0	0	0	0	0	0	35	7	8	50	0	0	0
	DELL GROVE TWP.	0075	11/4/2008 22:36	473	Precinct Tabulator	56	390	24	0	0	414	529	414	168	174	72	414	168	174	72	0	0	0	0	0	0	0	0	0	0	168	174	72	414	0	0	0
	DENHAM	0080	11/4/2008 22:52	27	Central Count	0	20	0	0	0	20	27	20	8	10	1	19	8	10	2	0	0	0	0	0	0	0	0	0	0	8	10	2	20	0	0	0
	FINLAYSON	0085	11/5/2008 0:43	166	Hand Count	30	150	5	0	0	155	196	155	69	54	30	153	69	54	32	0	0	0	0	0	0	0	0	0	0	69	54	32	155	0	0	0
	FINLAYSON TWP.	0090	11/5/2008 1:03	267	Hand Count	44	221	11	0	0	232	311	232	78	92	59	229	78	92	62	0	0	0	0	0	0	0	0	0	0	78	92	62	232	0	0	0
	FLEMING TWP.	0095	11/5/2008 0:23	85	Hand Count	7	69	5	0	0	74	92	74	34	26	13	73	34	26	14	0	0	0	0	0	0	0	0	0	0	34	26	14	74	0	0	0
	HENRIETTE	0100	11/5/2008 0:28	48	Hand Count	6	33	3	0	0	36	54	36	7	22	6	35	7	22	7	0	0	0	0	0	0	0	0	0	0	7	22	7	36	0	0	0
	HINCKLEY	0105	11/5/2008 0:18	781	Precinct Tabulator	184	664	28	0	0	692	965	692	246	311	127	684	246	311	135	0	0	0	0	0	0	0	0	0	0	246	311	135	692	0	0	0
	HINCKLEY TWP.	0110	11/4/2008 21:39	487	Precinct Tabulator	61	414	17	0	0	431	548	431	168	169	89	426	168	170	93	0	0	0	0	0	0	0	0	0	1	168	170	93	431	0	0	0
	KERRICK	0115	11/4/2008 21:29	35	Central Count	1	24	0	0	0	24	36	24	11	13	0	24	11	13	0	0	0	0	0	0	0	0	0	0	0	11	13	0	24	0	0	0
	KERRICK TWP.	0120	11/5/2008 0:33	178	Central Count	7	140	1	0	0	141	185	141	45	66	29	140	45	66	30	0	0	0	0	0	0	0	0	0	0	45	66	30	141	0	0	0
	KETTLE RIVER TWP.	0125	11/5/2008 0:48	303	Central Count	44	249	27	0	0	276	347	276	76	143	53	272	76	143	57	0	0	0	0	0	0	0	0	0	0	76	143	57	276	0	0	0
	MISSION CREEK TWP.	0135	11/4/2008 21:16	315	Precinct Tabulator	64	265	9	0	0	274	379	274	104	101	64	269	104	101	69	0	0	0	0	0	0	0	0	0	0	104	101	69	274	0	0	0
	MUNCH TWP.	0140	11/4/2008 23:28	175	Hand Count	30	161	9	0	0	170	205	170	63	64	41	168	64	63	43	0	0	0	0	0	0	0	0	1	-1	64	63	43	170	0	0	0
	NEW DOSEY TWP.	0145	11/4/2008 22:52	53	Hand Count	8	40	1	0	0	41	61	41	21	16	3	40	21	16	4	0	0	0	0	0	0	0	0	0	0	21	16	4	41	0	0	0
	NICKERSON TWP.	0150	11/4/2008 23:09	93	Central Count	3	67	0	0	0	67	96	67	25	31	10	66	25	31	11	0	0	0	0	0	0	0	0	0	0	25	31	11	67	0	0	0
	NORMAN TWP.	0155	11/5/2008 0:08	172	Central Count	18	127	20	0	0	147	190	147	46	76	22	144	46	76	25	0	0	0	0	0	0	0	0	0	0	46	76	25	147	0	0	0
	OGEMA TWP.	0160	11/5/2008 5:18	170	Hand Count	30	140	7	0	0	147	200	147	38	85	18	141	38	85	24	0	0	0	0	0	0	0	0	0	0	38	85	24	147	0	0	0
	PARK TWP.	0165	11/4/2008 22:18	22	Central Count	1	22	0	0	1	23	23	23	7	13	2	22	7	13	3	0	0	0	0	0	0	0	0	0	0	7	13	3	23	0	0	0
	PARTRIDGE TWP.	0170	11/4/2008 23:53	409	Precinct Tabulator	32	323	13	0	0	336	441	336	143	129	62	334	143	129	64	0	0	0	0	0	0	0	0	0	0	143	129	64	336	0	0	0
	PINE CITY	0175	11/5/2008 0:33	1794	Precinct Tabulator	300	1424	135	0	0	1559	2094	1559	641	630	270	1541	641	630	286	1	1	0	0	0	1	1	0	0	1	641	631	287	1559	0	0	0
	PINE CITY TWP.	0185	11/4/2008 22:36	929	Precinct Tabulator	93	739	52	3	0	794	1022	794	357	286	142	785	357	286	149	0	1	0	0	0	1	0	0	0	1	357	287	149	793	0	0	0
	PINE LAKE TWP.	0190	11/5/2008 0:23	341	Precinct Tabulator	36	309	18	4	0	331	377	331	128	141	60	329	128	141	62	0	0	0	0	0	0	0	0	0	0	128	141	62	331	0	0	0
	POKEGAMA TWP.	0195	11/5/2008 4:03	1795	Precinct Tabulator	235	1431	154	0	0	1585	2030	1585	627	642	302	1571	627	642	316	0	0	0	0	0	0	0	0	0	0	627	642	316	1585	0	0	0
	ROCK CREEK	0200	11/5/2008 0:48	930	Precinct Tabulator	164	827	52	0	0	879	1094	879	362	304	210	876	362	304	213	0	0	0	0	0	0	0	0	0	0	362	304	213	879	0	0	0
	ROYALTON TWP.	0205	11/4/2008 23:28	700	Precinct Tabulator	85	575	32	0	0	607	785	607	280	215	110	605	279	215	112	0	1	0	1	0	0	0	0	0	0	280	215	112	607	0	0	0
	RUTLEDGE	0207	11/4/2008 23:09	117	Precinct Tabulator	14	94	3	0	0	97	131	97	14	56	27	97	14	56	27	0	0	0	0	0	0	0	0	0	0	14	56	27	97	0	0	0
	SANDSTONE	0210	11/5/2008 0:53	730	Precinct Tabulator	168	597	40	0	0	637	898	637	248	283	99	630	247	284	105	0	0	0	0	0	0	0	0	-1	1	247	284	105	636	0	0	0
	SANDSTONE TWP.	0215	11/5/2008 0:13	477	Precinct Tabulator	66	418	21	0	0	439	543	439	208	140	91	439	208	140	91	0	0	0	0	0	0	0	0	0	0	208	140	91	439	0	0	0
	STURGEON LAKE	0221	11/5/2008 1:58	224	Central Count	43	190	13	0	0	203	267	203	61	105	36	202	61	105	37	0	0	0	0	0	0	0	0	0	0	61	105	37	203	0	0	0
	STURGEON LAKE TWP.	0225	11/5/2008 1:13	219	Hand Count	23	169	6	0	0	175	242	175	66	71	34	171	66	71	38	0	0	0	0	0	0	0	0	0	0	66	71	38	175	0	0	0
	WILLOW RIVER	0230	11/4/2008 23:09	223	Precinct Tabulator	38	177	8	0	0	185	261	185	60	87	37	184	59	87	38	0	0	0	0	0	0	0	0	-1	0	59	87	38	184	0	0	0
	WILMA TWP.	0235	11/5/2008 0:43	45	Hand Count	9	38	2	0	0	40	54	40	13	19	8	40	13	19	8	0	0	0	0	0	0	0	0	0	0	13	19	8	40	0	0	0
	WINDEMERE TWP.	0240	11/5/2008 0:38	1066	Precinct Tabulator	128	829	94	0	0	923	1194	923	323	474	122	919	323	476	124	0	0	0	0	0	0	0	0	0	2	323	476	124	923	0	0	0
	TOTAL	47		16521		3055	13481	957	8	1	14485	19576	14447	5682	6009	2646	14337	5681	6014	2767	2	3	1	1	0	2	1	0	1	7	5683	6016	2768	14467	0	0	0
PIPESTONE	AETNA TWP.	0005	11/4/2008 22:03	137	Precinct Tabulator	3	112	9	0	0	121	140	121	68	35	18	121	68	35	18	0	0	0	0	0	0	0	0	0	0	68	35	18	121	0	0	0
	ALTONA TWP.	0010	11/4/2008 21:50	80	Precinct Tabulator	10	68	3	0	0	71	90	71	34	25	10	69	34	25	12	0	0	0	0	0	0	0	0	0	0	34	25	12	71	0	0	0
	BURKE TWP.	0015	11/4/2008 21:39	136	Precinct Tabulator	13	112	4	0	0	116	149	116	89	21	5	115	89	21	6	0	0	0	0	0	0	0	0	0	0	89	21	6	116	0	0	0
	EDEN TOWNSHIP	0020	11/4/2008 21:29	165	Precinct Tabulator	16	139	10	0	0	149	181	149	87	52	7	146	87	52	10	0	0	0	0	0	0	0	0	0	0	87	52	10	149	0	0	0
	EDGERTON	0025	11/4/2008 21:39	746	Precinct Tabulator	113	654	60	0	0	714	859	714	536	117	53	706	535	117	61	1	0	1	0	0	0	0	0	0	0	536	117	61	714	0	0	0
	ELMER TWP.	0030	11/4/2008 21:16	143	Precinct Tabulator	12	112	8	0	0	120	155	120	75	38	6	119	75	38	7	0	0	0	0	0	0	0	0	0	0	75	38	7	120	0	0	0
	FOUNTAIN PRAIRIE	0035	11/4/2008 21:50	127	Precinct Tabulator	7	79	5	0	0	84	134	84	44	32	4	80	44	31	8	0	1	0	0	1	0	0	0	0	0	44	32	8	84	0	0	0
	GRANGE TWP.	0040	11/4/2008 21:03	118	Precinct Tabulator	15	100	8	0	0	108	133	108	63	24	18	105	63	24	20	0	0	0	0	0	0	0	0	0	0	63	24	20	107	0	0	0
	GRAY TWP.	0045	11/4/2008 21:03	149	Precinct Tabulator	6	111	17	0	0	128	155	128	82	38	8	128	82	38	8	0	0	0	0	0	0	0	0	0	0	82	38	8	128	0	0	0
	HATFIELD	0050	11/4/2008 20:56	19	Precinct Tabulator	3	0	21	0	0	21	22	21	5	15	1	21	5	15	1	0	0	0	0	0	0	0	0	0	0	5	15	1	21	0	0	0
	HOLLAND	0055	11/4/2008 21:29	109	Precinct Tabulator	7	80	6	0	0	86	116	86	30	48	5	83	30	48	8	0	0	0	0	0	0	0	0	0	0	30	48	8	86	0	0	0
	IHLEN	0060	11/4/2008 21:29	52	Precinct Tabulator	7	37	4	0	0	41	59	41	16	19	6	41	16	19	6	0	0	0	0	0	0	0	0	0	0	16	19	6	41	0	0	0
	JASPER	0065	11/4/2008 22:52	298	Precinct Tabulator	31	225	20	0	0	245	329	245	100	109	25	234	100	110	34	1	0	0	1	0	0	0	0	0	0	101	110	34	245	0	0	0
	OSBORNE TWP.	0070	11/4/2008 21:39	190	Precinct Tabulator	21	180	6	0	0	186	211	186	159	17	8	184	159	17	10	0	0	0	0	0	0	0	0	0	0	159	17	10	186	0	0	0
	PIPESTONE PRECINCT 1	0075	11/4/2008 23:09	1043	Precinct Tabulator	134	779	101	1	0	881	1177	881	372	404	76	852	372	402	105	0	2	0	0	2	0	0	0	0	0	372	404	105	881	0	0	0
	PIPESTONE PRECINCT 2	0080	11/4/2008 23:28	1283	Precinct Tabulator	168	1008	128	2	0	1138	1451	1138	538	457	119	1114	537	452	142	2	5	1	0	5	1	0	0	0	1	538	458	142	1138	0	0	0
	ROCK TWP.	0100	11/4/2008 21:29	86	Precinct Tabulator	10	63	10	0	0	73	96	73	34	27	9	70	34	27	12	0	0	0	0	0	0	0	0	0	0	34	27	12	73	0	0	0
	RUTHTON	0105	11/4/2008 22:03	145	Precinct Tabulator	22	120	11	0	0	131	167	131	55	63	12	130	55	63	13	0	0	0	0	0	0	0	0	0	0	55	63	13	131	0	0	0
	SWEET TWP.	0110	11/4/2008 21:03	202	Precinct Tabulator	11	143	21	0	0	164	213	164	100	52	8	160	100	51	12	0	1	0	0	1	0	0	0	0	0	100	52	12	164	0	0	0
	TROSKY	0115	11/4/2008 21:16	79	Precinct Tabulator	8	61	3	0	0	64	87	64	30	24	9	63	30	24	10	0	0	0	0	0	0	0	0	0	0	30	24	10	64	0	0	0
	TROY TWP.	0120	11/4/2008 21:03	170	Precinct Tabulator	8	141	6	0	0	147	178	147	87	46	9	142	85	45	14	2	1	2	0	1	0	0	0	0	0	87	46	14	147	0	0	0
	WOODSTOCK	0125	11/4/2008 21:39	67	Precinct Tabulator	7	49	6	0	0	55	74	55	32	16	5	53	32	16	7	0	0	0	0	0	0	0	0	0	0	32	16	7	55	0	0	0
	TOTAL	22		5544		632	4373	467	3	0	4843	6176	4843	2636	1679	421	4736	2632	1670	524	6	10	4	1	10	1	0	0	0	1	2637	1681	524	4842	0	0	0
POLK	ANDOVER TWP.	0005	11/4/2008 21:50	91	Precinct Tabulator	5	68	6	0	0	74	96	74	32	35	7	74	32	35	7	0	0	0	0	0	0	0	0	0	0	32	35	7	74	0	0	0
	ANGUS TWP.	0010	11/4/2008 21:50	55	Precinct Tabulator	33	51	3	0	0	54	88	54	19	28	6	53	19	28	7	0	0	0	0	0	0	0	0	0	0	19	28	7	54	0	0	0
	BADGER TWP.	0015	11/4/2008 22:18	55	Precinct Tabulator	13	55	4	0	0	59	68	59	31	16	8	55	31	16	12	0	0	0	0	0	0	0	0	0	0	31	16	12	59	0	0	0
	BELGIUM TWP.	0020	11/4/2008 21:50	52	Precinct Tabulator	0	41	2	0	0	43	52	43	22	11	9	42	22	11	10	0	0	0	0	0	0	0	0	0	0	22	11	10	43	0	0	0
	BELTRAMI	0025	11/4/2008 21:50	50	Precinct Tabulator	1	42	1	0	0	43	51	43	19	20	4	43	19	20	4	0	0	0	0	0	0	0	0	0	0	19	20	4	43	0	0	0
	BRANDSVOLD TWP	0030	11/4/2008 21:50	146	Precinct Tabulator	16	141	3	0	0	144	162	144	88	32	18	138	88	32	24	0	0	0	0	0	0	0	0	0	0	88	32	24	144	0	0	0
	BRANDT TWP.	0035	11/4/2008 21:50	34	Precinct Tabulator	1	32	1	0	0	33	35	33	17	9	7	33	17	9	7	0	0	0	0	0	0	0	0	0	0	17	9	7	33	0	0	0
	BRISLET TWP.	0040	11/4/2008 21:50	31	Precinct Tabulator	0	25	0	0	0	25	31	25	9	10	4	23	9	10	6	0	0	0	0	0	0	0	0	0	0	9	10	6	25	0	0	0
	BYGLAND TWP.	0045	11/4/2008 21:50	158	Precinct Tabulator	33	158	5	0	0	163	191	163	79	62	20	161	79	62	22	0	0	0	0	0	0	0	0	0	0	79	62	22	163	0	0	0
	CHESTER TWP.	0050	11/4/2008 21:50	50	Precinct Tabulator	2	41	2	0	0	43	52	43	13	24	6	43	13	24	6	0	0	0	0	0	0	0	0	0	0	13	24	6	43	0	0	0
	CLIMAX	0055	11/4/2008 23:09	122	Precinct Tabulator	5	93	9	0	0	102	127	102	27	59	16	102	27	59	16	0	0	0	0	0	0	0	0	0	0	27	59	16	102	0	0	0
	COLUMBIA TWP.	0060	11/4/2008 22:18	230	Precinct Tabulator	38	197	20	0	0	217	268	217	134	61	20	215	134	61	22	0	0	0	0	0	0	0	0	0	0	134	61	22	217	0	0	0
	CROOKSTON W-1	0065	11/4/2008 23:58	567	Precinct Tabulator	97	426	75	0	0	501	664	501	218	210	65	493	218	210	73	0	0	0	0	0	0	0	0	0	0	218	210	73	501	0	0	0
	CROOKSTON W-2	0070	11/4/2008 23:58	726	Precinct Tabulator	96	612	68	0	0	680	822	680	311	288	64	663	311	288	81	0	0	0	0	0	0	0	0	0	0	311	288	81	680	0	0	0
	CROOKSTON W-3	0075	11/4/2008 23:58	661	Precinct Tabulator	118	481	101	0	0	582	779	582	232	277	60	569	232	277	75	0	0	0	0	0	0	0	0	0	0	232	277	75	584	0	2	0
	CROOKSTON W-4	0080	11/4/2008 23:58	578	Precinct Tabulator	133	488	29	0	0	517	711	517	196	249	63	508	196	249	72	0	0	0	0	0	0	0	0	0	0	196	249	72	517	0	0	0
	CROOKSTON W-5	0085	11/4/2008 23:58	679	Precinct Tabulator	95	539	45	0	0	584	774	584	248	269	60	577	248	269	66	0	0	0	0	0	0	0	0	0	0	248	269	66	583	0	0	0
	CROOKSTON W-6	0090	11/4/2008 23:58	693	Precinct Tabulator	314	689	44	0	0	733	1007	733	343	283	92	718	343	283	107	0	0	0	0	0	0	0	0	0	0	343	283	107	733	0	0	0
	CROOKSTON TWP.	0105	11/4/2008 23:58	280	Precinct Tabulator	34	230	30	0	0	260	314	260	124	96	35	255	124	96	40	0	0	0	0	0	0	0	0	0	0	124	96	40	260	0	0	0
	E.GRANDFORKS W-1	0110	11/4/2008 23:09	1153	Precinct Tabulator	172	993	68	0	0	1061	1325	1061	575	344	126	1045	574	344	141	1	1	1	0	0	1	0	0	0	1	575	345	141	1061	0	0	0
	E.GRANDFORKS W-2	0120	11/4/2008 22:18	897	Precinct Tabulator	162	728	44	0	0	772	1059	772	353	293	100	746	352	293	125	0	2	0	0	0	1	1	0	-1	1	352	294	126	772	0	0	0
	E.GRANDFORKS W-3	0130	11/4/2008 23:09	665	Precinct Tabulator	150	544	20	0	0	564	815	564	235	241	75	551	235	241	88	0	0	0	0	0	0	0	0	0	0	235	241	88	564	0	0	0
	E.GRANDFORKS W-4	0140	11/4/2008 23:09	701	Precinct Tabulator	157	554	47	0	0	601	858	601	277	256	61	594	277	256	68	0	0	0	0	0	0	0	0	0	0	277	256	68	601	0	0	0
	E.GRANDFORKS W-5	0150	11/4/2008 23:09	932	Precinct Tabulator	134	762	61	0	0	823	1066	823	465	262	76	803	465	263	95	0	0	0	0	0	0	0	0	0	1	465	263	95	823	0	0	0
	EDEN TWP.	0160	11/4/2008 22:18	104	Precinct Tabulator	12	103	3	0	0	106	116	106	35	49	21	105	34	49	22	1	0	0	1	0	0	0	0	0	0	35	49	22	106	0	0	0
	ERSKINE	0165	11/4/2008 22:18	256	Precinct Tabulator	32	202	14	0	0	216	288	216	76	107	27	210	76	107	33	0	0	0	0	0	0	0	0	0	0	76	107	33	216	0	0	0
	ESTHER TWP.	0170	11/4/2008 21:50	117	Precinct Tabulator	10	93	11	0	0	104	127	104	66	24	11	101	66	24	15	0	0	0	0	0	0	0	0	0	0	66	24	15	105	0	1	0
	EUCLID TWP.	0175	11/4/2008 21:50	94	Precinct Tabulator	8	77	4	0	0	81	102	81	34	33	14	81	34	33	14	0	0	0	0	0	0	0	0	0	0	34	33	14	81	0	0	0
	FAIRFAX TWP.	0180	11/4/2008 22:18	105	Precinct Tabulator	11	84	11	0	0	95	116	95	41	43	11	95	41	43	11	0	0	0	0	0	0	0	0	0	0	41	43	11	95	0	0	0
	FANNY TWP.	0185	11/4/2008 21:50	66	Precinct Tabulator	4	52	8	0	0	60	70	60	21	33	6	60	21	33	6	0	0	0	0	0	0	0	0	0	0	21	33	6	60	0	0	0
	FARLEY TWP.	0190	11/4/2008 21:50	30	Precinct Tabulator	0	26	0	0	0	26	30	26	20	4	1	25	20	4	2	0	0	0	0	0	0	0	0	0	0	20	4	2	26	0	0	0
	FERTILE	0195	11/4/2008 23:09	457	Precinct Tabulator	91	396	39	0	0	435	548	435	200	162	59	421	201	162	72	0	0	0	0	0	0	0	0	1	0	201	162	72	435	0	0	0
	FISHER	0200	11/4/2008 22:18	228	Precinct Tabulator	52	229	11	0	0	240	280	240	128	83	27	238	128	83	29	0	0	0	0	0	0	0	0	0	0	128	83	29	240	0	0	0
	FISHER TWP.	0205	11/4/2008 22:18	108	Precinct Tabulator	7	98	8	0	0	106	115	106	57	26	21	104	57	26	23	0	0	0	0	0	0	0	0	0	0	57	26	23	106	0	0	0
	FOSSTON CITY	0210	11/5/2008 0:13	820	Precinct Tabulator	190	685	54	0	0	739	1010	739	363	276	94	733	363	277	100	0	0	0	0	0	0	0	0	0	0	363	277	100	740	0	1	0
	GARDEN TWP.	0220	11/4/2008 21:50	132	Precinct Tabulator	17	116	6	0	0	122	149	122	44	52	26	122	44	52	26	0	0	0	0	0	0	0	0	0	0	44	52	26	122	0	0	0
	GARFIELD TWP.	0225	11/4/2008 23:09	271	Precinct Tabulator	41	255	12	0	0	267	312	267	128	95	38	261	128	95	44	0	0	0	0	0	0	0	0	0	0	128	95	44	267	0	0	0
	GENTILLY TWP.	0230	11/4/2008 21:50	196	Precinct Tabulator	24	149	7	0	0	156	220	156	68	67	20	155	68	67	21	0	0	0	0	0	0	0	0	0	0	68	67	21	156	0	0	0
	GODFREY TWP.	0235	11/4/2008 21:50	209	Precinct Tabulator	32	174	29	0	0	203	241	203	79	80	41	200	79	80	43	0	0	0	0	0	0	0	0	0	0	79	80	43	202	0	0	0
	GRAND FORKS TWP.	0240	11/4/2008 21:50	114	Precinct Tabulator	11	92	1	0	0	93	125	93	37	37	19	93	37	37	19	0	0	0	0	0	0	0	0	0	0	37	37	19	93	0	0	0
	GROVE PARK-TILDEN TWP	0245	11/4/2008 21:50	165	Precinct Tabulator	12	122	12	0	0	134	177	134	63	48	22	133	63	48	23	0	0	0	0	0	0	0	0	0	0	63	48	23	134	0	0	0
	GULLY	0250	11/4/2008 22:18	39	Precinct Tabulator	12	34	3	0	0	37	51	37	14	20	3	37	14	20	3	0	0	0	0	0	0	0	0	0	0	14	20	3	37	0	0	0
	GULLY TWP.	0255	11/4/2008 22:18	78	Precinct Tabulator	8	59	2	0	0	61	86	61	20	32	8	60	20	32	9	0	0	0	0	0	0	0	0	0	0	20	32	9	61	0	0	0
	HAMMOND TWP.	0260	11/4/2008 21:50	33	Precinct Tabulator	0	29	0	0	0	29	33	29	17	8	3	28	17	8	4	0	0	0	0	0	0	0	0	0	0	17	8	4	29	0	0	0
	HELGELAND TWP.	0265	11/4/2008 21:50	33	Precinct Tabulator	1	29	2	0	0	31	34	31	16	11	4	31	16	11	4	0	0	0	0	0	0	0	0	0	0	16	11	4	31	0	0	0
	HIGDEM TWP.	0270	11/4/2008 21:50	56	Precinct Tabulator	8	54	3	0	0	57	64	57	37	11	8	56	37	11	9	0	0	0	0	0	0	0	0	0	0	37	11	9	57	0	0	0
	HILL RIVER TWP.	0275	11/4/2008 21:50	102	Precinct Tabulator	11	88	0	0	0	88	113	88	45	29	14	88	45	29	14	0	0	0	0	0	0	0	0	0	0	45	29	14	88	0	0	0
	HUBBARD TWP.	0280	11/4/2008 21:50	55	Precinct Tabulator	0	43	3	0	0	46	55	46	22	19	5	46	22	19	5	0	0	0	0	0	0	0	0	0	0	22	19	5	46	0	0	0
	HUNTSVILLE TWP.	0285	11/4/2008 23:09	278	Precinct Tabulator	37	251	13	0	0	264	315	264	145	82	32	259	145	82	37	0	0	0	0	0	0	0	0	0	0	145	82	37	264	0	0	0
	JOHNSON TWP.	0290	11/4/2008 21:50	37	Precinct Tabulator	1	30	0	0	0	30	38	30	12	17	1	30	12	17	1	0	0	0	0	0	0	0	0	0	0	12	17	1	30	0	0	0
	KERTSONVILLE TWP.	0295	11/4/2008 22:18	63	Precinct Tabulator	7	54	7	0	0	61	70	61	30	25	6	61	30	25	6	0	0	0	0	0	0	0	0	0	0	30	25	6	61	0	0	0
	KEYSTONE TWP.	0300	11/4/2008 21:50	54	Precinct Tabulator	0	50	0	0	0	50	54	50	19	23	8	50	19	23	8	0	0	0	0	0	0	0	0	0	0	19	23	8	50	0	0	0
	KING TWP.	0305	11/4/2008 21:50	120	Precinct Tabulator	23	110	7	0	0	117	143	117	67	33	16	116	67	33	17	0	0	0	0	0	0	0	0	0	0	67	33	17	117	0	0	0
	KNUTE TWP.	0310	11/4/2008 22:18	312	Precinct Tabulator	41	246	46	0	0	292	353	292	140	103	40	283	139	102	47	1	1	1	0	1	0	0	0	0	0	140	103	47	290	0	0	0
	LENGBY	0315	11/4/2008 22:18	73	Precinct Tabulator	1	39	2	0	0	41	74	41	24	13	3	40	24	13	4	0	0	0	0	0	0	0	0	0	0	24	13	4	41	0	0	0
	LESSOR TWP.	0320	11/4/2008 21:50	113	Precinct Tabulator	8	100	8	0	0	108	121	108	81	19	8	108	81	19	8	0	0	0	0	0	0	0	0	0	0	81	19	8	108	0	0	0
	LIBERTY TWP.	0325	11/4/2008 23:09	74	Precinct Tabulator	3	64	3	0	0	67	77	67	39	19	9	67	39	19	9	0	0	0	0	0	0	0	0	0	0	39	19	9	67	0	0	0
	LOWELL TWP.	0330	11/4/2008 22:18	91	Precinct Tabulator	10	79	10	0	0	89	101	89	57	25	7	89	56	25	7	1	0	1	0	0	0	0	0	0	0	57	25	7	89	0	0	0
	MCINTOSH	0335	11/4/2008 21:50	344	Precinct Tabulator	57	269	28	0	0	297	401	297	136	117	36	289	136	117	44	0	0	0	0	0	0	0	0	0	0	136	117	44	297	0	0	0
	MENTOR	0340	11/4/2008 21:50	97	Precinct Tabulator	11	90	1	0	0	91	108	91	31	44	12	87	31	44	16	0	0	0	0	0	0	0	0	0	0	31	44	16	91	0	0	0
	NESBIT TWP.	0345	11/4/2008 21:50	70	Precinct Tabulator	9	57	11	0	0	68	79	68	41	14	11	66	41	15	12	0	0	0	0	0	0	0	0	0	1	41	15	12	68	0	0	0
	NIELSVILLE	0350	11/4/2008 21:50	39	Precinct Tabulator	0	32	3	0	0	35	39	35	9	15	10	34	9	15	11	0	0	0	0	0	0	0	0	0	0	9	15	11	35	0	0	0
	NORTHLAND TWP.	0355	11/4/2008 21:50	106	Precinct Tabulator	6	85	6	0	0	91	112	91	47	36	8	91	47	36	8	0	0	0	0	0	0	0	0	0	0	47	36	8	91	0	0	0
	ONSTAD TWP.	0360	11/4/2008 21:50	51	Precinct Tabulator	2	38	2	0	0	40	53	40	25	9	6	40	25	9	6	0	0	0	0	0	0	0	0	0	0	25	9	6	40	0	0	0
	PARNELL TWP.	0365	11/4/2008 21:50	40	Precinct Tabulator	3	37	4	0	0	41	43	41	28	9	1	38	28	9	4	0	0	0	0	0	0	0	0	0	0	28	9	4	41	0	0	0
	QUEEN TWP.	0370	11/4/2008 23:09	127	Precinct Tabulator	22	120	5	0	0	125	149	125	63	44	17	124	63	44	18	0	0	0	0	0	0	0	0	0	0	63	44	18	125	0	0	0
	REIS TWP.	0375	11/4/2008 21:50	45	Precinct Tabulator	4	35	4	0	0	39	49	39	15	16	8	39	15	16	8	0	0	0	0	0	0	0	0	0	0	15	16	8	39	0	0	0
	RHINEHART TWP.	0380	11/4/2008 23:09	74	Precinct Tabulator	17	72	4	0	0	76	91	76	46	22	9	77	46	22	9	0	0	0	0	0	0	0	0	0	0	46	22	9	77	1	1	0
	ROOME TWP.	0385	11/4/2008 21:50	113	Precinct Tabulator	10	96	7	0	0	103	123	103	58	36	8	102	58	36	9	0	0	0	0	0	0	0	0	0	0	58	36	9	103	0	0	0
	ROSEBUD TWP.	0390	11/4/2008 23:09	178	Precinct Tabulator	8	134	8	0	0	142	186	142	73	54	13	140	73	54	15	0	0	0	0	0	0	0	0	0	0	73	54	15	142	0	0	0
	RUSSIA TWP.	0395	11/4/2008 21:50	18	Precinct Tabulator	0	14	0	0	0	14	18	14	7	7	0	14	7	7	0	0	0	0	0	0	0	0	0	0	0	7	7	0	14	0	0	0
	SANDSVILLE TWP.	0400	11/4/2008 21:50	41	Precinct Tabulator	0	31	0	0	0	31	41	31	12	14	5	31	12	14	5	0	0	0	0	0	0	0	0	0	0	12	14	5	31	0	0	0
	SCANDIA TWP.	0405	11/4/2008 21:50	50	Precinct Tabulator	4	45	4	0	0	49	54	49	39	9	1	49	39	9	1	0	0	0	0	0	0	0	0	0	0	39	9	1	49	0	0	0
	SLETTEN TWP.	0410	11/4/2008 21:50	89	Precinct Tabulator	11	67	5	0	0	72	100	72	45	15	11	71	45	15	12	0	0	0	0	0	0	0	0	0	0	45	15	12	72	0	0	0
	SULLIVAN TWP.	0415	11/4/2008 21:50	86	Precinct Tabulator	20	83	3	0	0	86	106	86	39	35	10	84	39	35	12	0	0	0	0	0	0	0	0	0	0	39	35	12	86	0	0	0
	TABOR TWP.	0420	11/4/2008 22:18	91	Precinct Tabulator	6	69	8	0	0	77	97	77	27	40	9	76	27	40	10	0	0	0	0	0	0	0	0	0	0	27	40	10	77	0	0	0
	TRAIL	0430	11/4/2008 21:50	35	Precinct Tabulator	0	26	0	0	0	26	35	26	8	17	1	26	8	17	1	0	0	0	0	0	0	0	0	0	0	8	17	1	26	0	0	0
	TYNSID TWP.	0435	11/4/2008 21:50	39	Precinct Tabulator	3	34	3	0	0	37	42	37	17	17	3	37	17	17	3	0	0	0	0	0	0	0	0	0	0	17	17	3	37	0	0	0
	VINELAND TWP.	0440	11/4/2008 23:09	59	Precinct Tabulator	8	50	8	0	0	58	67	58	28	21	8	57	28	21	9	0	0	0	0	0	0	0	0	0	0	28	21	9	58	0	0	0
	WINGER	0445	11/4/2008 21:50	92	Precinct Tabulator	20	86	1	0	0	87	112	87	39	34	13	86	39	34	14	0	0	0	0	0	0	0	0	0	0	39	34	14	87	0	0	0
	WINGER TWP.	0450	11/4/2008 21:50	85	Precinct Tabulator	8	67	3	0	0	70	93	70	44	24	2	70	44	24	2	0	0	0	0	0	0	0	0	0	0	44	24	2	70	0	0	0
	WOODSIDE TWP.	0455	11/4/2008 23:09	381	Precinct Tabulator	22	277	45	0	0	322	403	322	164	129	24	317	164	129	29	0	0	0	0	0	0	0	0	0	0	164	129	29	322	0	0	0
	TOTAL	82		17039		2785	14216	1190	0	0	15406	19824	15406	7353	5921	1861	15135	7349	5923	2127	4	4	3	1	1	2	1	0	0	4	7353	5926	2128	15407	1	5	0
POPE	BANGOR TWP.	0005	11/4/2008 21:50	104	Precinct Tabulator	9	90	0	0	0	90	113	90	39	13	37	89	39	13	38	0	0	0	0	0	0	0	0	0	0	39	13	38	90	0	0	0
	BARSNESS TWP.	0010	11/4/2008 21:39	106	Precinct Tabulator	8	88	5	0	0	93	114	93	48	30	15	93	48	30	15	0	0	0	0	0	0	0	0	0	0	48	30	15	93	0	0	0
	BEN WADE TWP.	0015	11/4/2008 23:09	171	Precinct Tabulator	22	152	8	0	0	160	193	160	63	55	42	160	63	55	32	0	0	0	0	0	0	0	0	0	0	63	55	32	150	0	0	0
	BLUE MOUNDS TWP.	0020	11/4/2008 22:52	145	Precinct Tabulator	12	118	11	0	0	129	157	129	47	61	21	129	47	61	21	0	0	0	0	0	0	0	0	0	0	47	61	21	129	0	0	0
	CHIPPEWA FALLS TWP.	0025	11/4/2008 23:38	168	Precinct Tabulator	25	143	18	0	0	161	193	161	60	66	34	160	60	66	35	0	0	0	0	0	0	0	0	0	0	60	66	35	161	0	0	0
	CYRUS	0030	11/4/2008 23:33	157	Precinct Tabulator	29	136	7	0	0	143	186	143	68	47	28	143	68	47	28	0	0	0	0	0	0	0	0	0	0	68	47	28	143	0	0	0
	FARWELL	0035	11/4/2008 21:16	39	Precinct Tabulator	4	30	3	0	0	33	43	33	8	19	5	32	8	19	6	0	0	0	0	0	0	0	0	0	0	8	19	6	33	0	0	0
	GILCHRIST TWP.	0040	11/4/2008 23:09	137	Precinct Tabulator	13	115	6	0	0	121	150	121	53	44	24	121	53	44	24	0	0	0	0	0	0	0	0	0	0	53	44	24	121	0	0	0
	GLENWOOD P-1	0045	11/4/2008 22:36	1446	Precinct Tabulator	206	1074	168	1	0	1243	1652	1243	455	559	211	1225	455	559	229	0	0	0	0	0	0	0	0	0	0	455	559	229	1243	0	0	0
	GLENWOOD P-2	0050	11/4/2008 22:03	225	Precinct Tabulator	26	173	16	0	0	189	251	189	88	75	24	187	88	75	26	0	0	0	0	0	0	0	0	0	0	88	75	26	189	0	0	0
	GLENWOOD TWP.	0055	11/4/2008 23:53	709	Precinct Tabulator	110	597	83	1	0	681	819	681	325	252	100	677	325	252	104	0	0	0	0	0	0	0	0	0	0	325	252	104	681	0	0	0
	GROVE LAKE TWP.	0060	11/4/2008 21:39	156	Precinct Tabulator	26	146	11	0	0	157	182	157	69	58	30	157	69	58	30	0	0	0	0	0	0	0	0	0	0	69	58	30	157	0	0	0
	HOFF TWP.	0065	11/4/2008 23:28	100	Precinct Tabulator	13	83	8	0	0	91	113	91	31	43	17	91	31	43	17	0	0	0	0	0	0	0	0	0	0	31	43	17	91	0	0	0
	LAKE JOHANNA TWP.	0070	11/4/2008 23:09	102	Precinct Tabulator	11	85	3	0	0	88	113	88	35	34	16	85	35	34	19	0	0	0	0	0	0	0	0	0	0	35	34	19	88	0	0	0
	LANGHEI TWP.	0075	11/4/2008 23:28	137	Precinct Tabulator	11	108	9	0	0	117	148	117	35	59	23	117	35	59	23	0	0	0	0	0	0	0	0	0	0	35	59	23	117	0	0	0
	LEVEN TWP.	0080	11/4/2008 22:52	375	Precinct Tabulator	38	301	30	1	0	332	413	332	158	107	66	331	158	107	67	0	0	0	0	0	0	0	0	0	0	158	107	67	332	0	0	0
	LONG BEACH	0085	11/4/2008 22:03	259	Precinct Tabulator	20	197	39	1	0	237	279	237	100	87	49	236	100	87	50	0	0	0	0	0	0	0	0	0	0	100	87	50	237	0	0	0
	LOWRY	0090	11/4/2008 23:09	185	Precinct Tabulator	23	164	1	0	0	165	208	165	82	49	33	164	82	49	34	0	0	0	0	0	0	0	0	0	0	82	49	34	165	0	0	0
	MINNEWASKA TWP.	0095	11/4/2008 21:16	371	Precinct Tabulator	26	279	36	0	0	315	397	315	137	124	51	312	137	124	54	0	0	0	0	0	0	0	0	0	0	137	124	54	315	0	0	0
	NEW PRAIRIE TWP.	0100	11/4/2008 22:52	149	Precinct Tabulator	13	122	4	0	0	126	162	126	64	35	24	123	64	35	27	0	0	0	0	0	0	0	0	0	0	64	35	27	126	0	0	0
	NORA TWP.	0105	11/4/2008 21:29	136	Precinct Tabulator	9	117	5	0	0	122	145	122	63	35	24	122	63	35	24	0	0	0	0	0	0	0	0	0	0	63	35	24	122	0	0	0
	RENO TWP.	0110	11/4/2008 22:18	279	Precinct Tabulator	21	220	23	0	0	243	300	243	120	77	45	242	120	77	46	0	0	0	0	0	0	0	0	0	0	120	77	46	243	0	0	0
	ROLLING FORKS TWP.	0115	11/4/2008 22:18	97	Precinct Tabulator	10	84	10	0	0	94	107	94	41	34	19	94	41	34	19	0	0	0	0	0	0	0	0	0	0	41	34	19	94	0	0	0
	SEDAN	0120	11/4/2008 21:50	31	Precinct Tabulator	5	26	2	0	0	28	36	28	9	10	9	28	9	10	9	0	0	0	0	0	0	0	0	0	0	9	10	9	28	0	0	0
	STARBUCK	0125	11/5/2008 0:03	781	Precinct Tabulator	172	634	87	0	0	721	953	721	240	322	151	713	240	322	158	0	1	0	0	0	1	0	0	0	1	240	323	158	721	0	0	0
	VILLARD	0130	11/4/2008 22:18	166	Precinct Tabulator	28	149	7	0	0	156	194	156	69	58	28	155	69	58	29	0	0	0	0	0	0	0	0	0	0	69	58	29	156	0	0	0
	WALDEN TWP.	0135	11/4/2008 22:52	110	Precinct Tabulator	13	91	7	0	0	98	123	98	57	28	12	97	57	28	13	0	0	0	0	0	0	0	0	0	0	57	28	13	98	0	0	0
	WESTPORT	0140	11/4/2008 20:26	26	Precinct Tabulator	3	18	3	0	0	21	29	21	4	12	3	19	4	12	5	0	1	0	0	0	1	0	0	0	1	4	13	5	22	0	1	0
	WESTPORT TWP.	0145	11/4/2008 22:36	154	Precinct Tabulator	19	140	1	0	0	141	173	141	63	45	30	138	63	45	38	0	0	0	0	0	0	0	0	0	0	63	45	38	146	0	5	0
	WHITE BEAR LAKE TWP	0150	11/4/2008 21:29	344	Precinct Tabulator	27	249	33	0	0	282	371	282	118	119	45	282	118	119	45	0	0	0	0	0	0	0	0	0	0	118	119	45	282	0	0	0
	TOTAL	30		7365		952	5929	644	4	0	6577	8317	6577	2749	2557	1216	6522	2749	2557	1265	0	2	0	0	0	2	0	0	0	2	2749	2559	1265	6573	0	6	0
RAMSEY	ARDEN HILLS P-1	0010	11/4/2008 21:50	959	Precinct Tabulator	216	783	122	5	9	1006	1175	919	560	320	120	1000	560	318	125	0	3	0	0	2	0	1	0	0	0	560	320	126	1006	0	0	0
	ARDEN HILLS P-2	0020	11/4/2008 22:18	1468	Precinct Tabulator	145	999	189	3	0	1336	1613	1191	631	507	178	1316	631	508	196	1	0	1	0	0	0	0	0	1	1	632	508	196	1336	0	0	0
	ARDEN HILLS P-3	0030	11/4/2008 22:03	2091	Precinct Tabulator	550	1216	98	1	0	1766	2641	1315	1138	392	184	1714	1138	390	236	0	2	0	0	2	0	0	0	0	0	1138	392	236	1766	0	0	0
	ARDEN HILLS P-4	0040	11/4/2008 21:16	2074	Precinct Tabulator	253	1671	274	4	12	1942	2327	1961	879	783	260	1922	880	783	280	0	0	0	0	0	0	0	0	1	0	880	783	280	1943	0	1	0
	BLAINE D-1 P-8	0050	11/4/2008 20:13	0	Precinct Tabulator	0	0	0	0	0	0	0	0	0	0	0	0	0	0	0	0	0	0	0	0	0	0	0	0	0	0	0	0	0	0	0	0
	FALCON HEIGHTS P-1	0060	11/4/2008 20:49	1963	Precinct Tabulator	262	1098	210	9	9	1588	2225	1326	450	931	189	1570	451	930	206	1	1	0	0	0	2	0	0	1	1	451	932	206	1589	0	1	0
	FALCON HEIGHTS P-2	0070	11/4/2008 22:03	1614	Precinct Tabulator	187	1363	154	7	0	1558	1801	1524	529	801	205	1535	528	799	228	1	2	0	1	2	0	0	0	0	0	529	801	228	1558	0	0	0
	GEM LAKE P-1	0080	11/4/2008 21:29	291	Precinct Tabulator	36	240	6	0	0	282	327	264	127	96	48	271	127	96	52	0	1	0	0	0	0	1	0	0	0	127	96	53	276	0	0	0
	LAUDERDALE P-1	0090	11/4/2008 21:03	1647	Precinct Tabulator	289	1088	87	5	10	1395	1936	1190	388	775	212	1375	388	775	231	0	1	0	0	1	0	0	0	0	1	388	776	231	1395	0	0	0
	LITTLE CANADA P-1	0100	11/4/2008 20:41	2223	Precinct Tabulator	455	1509	265	2	0	1967	2678	1776	668	942	343	1953	669	941	359	0	0	0	0	0	0	0	0	1	-1	669	941	359	1969	0	2	0
	LITTLE CANADA P-2	0110	11/4/2008 20:49	2253	Precinct Tabulator	365	1606	173	1	0	1978	2618	1780	775	889	290	1954	773	883	311	2	7	2	0	7	0	0	0	0	1	775	890	311	1976	0	0	0
	LITTLE CANADA P-3	0120	11/4/2008 21:16	1750	Precinct Tabulator	255	1316	237	2	0	1576	2005	1555	626	653	264	1543	628	657	290	2	0	2	0	0	0	0	0	4	4	630	657	290	1577	0	1	0
	MAPLEWOOD P-01	0130	11/4/2008 20:41	1095	Precinct Tabulator	210	766	52	0	0	982	1305	818	309	504	147	960	309	504	172	0	0	0	0	0	0	0	0	0	0	309	504	172	985	0	3	0
	MAPLEWOOD P-02	0140	11/4/2008 21:16	1475	Precinct Tabulator	224	1135	147	0	0	1360	1699	1282	524	597	216	1337	526	597	237	0	0	0	0	0	0	0	0	2	0	526	597	237	1360	0	0	0
	MAPLEWOOD P-03	0150	11/5/2008 0:08	1278	Precinct Tabulator	254	933	141	3	0	1195	1532	1077	466	529	178	1173	466	528	193	1	1	1	0	0	1	0	0	1	0	467	529	193	1189	0	0	0
	MAPLEWOOD P-04	0160	11/4/2008 23:43	1375	Precinct Tabulator	218	1020	110	0	0	1244	1593	1130	413	605	212	1230	415	604	222	0	0	0	0	0	0	0	0	2	-1	415	604	222	1241	0	0	0
	MAPLEWOOD P-05	0170	11/4/2008 21:50	1344	Precinct Tabulator	216	1010	107	0	0	1226	1560	1117	430	603	175	1208	430	603	193	0	0	0	0	0	0	0	0	0	0	430	603	193	1226	0	0	0
	MAPLEWOOD P-06	0180	11/5/2008 0:08	1676	Precinct Tabulator	218	1176	93	2	0	1396	1894	1271	542	628	213	1383	596	719	249	0	0	0	0	0	0	0	0	54	91	596	719	249	1564	0	168	0
	MAPLEWOOD P-07	0190	11/4/2008 22:36	1954	Precinct Tabulator	483	1503	243	3	0	1989	2437	1746	804	852	301	1957	800	849	333	3	3	3	0	3	0	0	0	-1	0	803	852	333	1988	0	0	0
	MAPLEWOOD P-08	0200	11/4/2008 21:29	1687	Precinct Tabulator	253	1081	238	0	0	1580	1940	1319	670	631	262	1563	667	625	282	0	2	0	0	0	1	0	1	-3	-5	667	626	283	1576	0	0	0
	MAPLEWOOD P-09	0210	11/4/2008 20:41	1423	Precinct Tabulator	205	1081	155	0	0	1286	1628	1236	483	566	226	1275	485	567	237	0	0	0	0	0	0	0	0	2	1	485	567	237	1289	0	3	0
	MAPLEWOOD P-10	0220	11/4/2008 22:03	755	Precinct Tabulator	157	505	113	0	0	664	912	618	210	344	104	658	211	344	109	0	0	0	0	0	0	0	0	1	0	211	344	109	664	0	0	0
	MAPLEWOOD P-11	0230	11/4/2008 22:52	1825	Precinct Tabulator	382	1321	192	0	0	1707	2207	1513	642	742	298	1682	642	745	316	0	0	0	0	0	0	0	0	0	3	642	745	316	1703	0	0	0
	MAPLEWOOD P-12	0240	11/4/2008 22:03	1110	Precinct Tabulator	210	668	100	1	0	979	1320	769	356	432	174	962	353	431	184	1	1	1	0	1	0	0	0	-2	0	354	432	184	970	0	0	0
	MAPLEWOOD P-13	0250	11/4/2008 21:16	1142	Precinct Tabulator	233	792	80	0	0	1028	1375	872	351	467	204	1022	353	468	209	0	0	0	0	0	0	0	0	2	1	353	468	209	1030	0	2	0
	MAPLEWOOD P-14	0260	11/4/2008 23:43	1050	Precinct Tabulator	125	819	137	0	0	947	1175	956	359	408	166	933	359	410	180	0	0	0	0	0	0	0	0	0	2	359	410	180	949	0	2	0
	MAPLEWOOD P-15	0270	11/4/2008 20:41	1602	Precinct Tabulator	184	1276	204	0	0	1462	1786	1480	540	687	219	1446	541	686	235	0	1	0	0	0	1	0	0	1	0	541	687	235	1463	0	1	0
	MAPLEWOOD P-16	0280	11/4/2008 21:39	2137	Precinct Tabulator	198	1749	227	2	0	1954	2335	1978	887	759	288	1934	887	760	308	0	0	0	0	0	0	0	0	0	1	887	760	308	1955	0	1	0
	MOUNDS VIEW P-1	0290	11/4/2008 22:03	2105	Precinct Tabulator	267	1680	217	2	0	1952	2372	1899	794	796	340	1930	793	796	362	1	0	1	0	0	0	0	0	0	0	794	796	362	1952	0	0	0
	MOUNDS VIEW P-2	0300	11/4/2008 21:16	1463	Precinct Tabulator	306	1038	116	1	0	1347	1769	1555	508	548	282	1338	508	548	291	0	0	0	0	0	0	0	0	0	0	508	548	291	1347	0	0	0
	MOUNDS VIEW P-3	0310	11/4/2008 22:03	2309	Precinct Tabulator	327	1786	269	0	4	2120	2636	2059	893	820	383	2096	889	816	406	4	5	4	0	4	0	0	1	0	0	893	820	407	2120	0	0	0
	MOUNDS VIEW P-4	0320	11/4/2008 21:03	1436	Precinct Tabulator	424	778	49	0	0	1265	1860	827	394	631	217	1242	394	632	238	0	2	0	0	0	1	1	0	0	2	394	633	239	1266	0	1	0
	NEW BRIGHTON P-1	0330	11/4/2008 21:16	4001	Precinct Tabulator	893	2780	440	0	0	3673	4894	3220	1560	1511	553	3624	1557	1507	602	3	4	2	1	2	2	0	0	0	0	1560	1511	602	3673	0	0	0
	NEW BRIGHTON P-2	0340	11/4/2008 21:39	3238	Precinct Tabulator	459	2499	362	6	0	2966	3697	2867	1176	1340	421	2937	1173	1336	450	3	4	2	0	3	1	0	1	-1	0	1175	1340	451	2966	0	0	0
	NEW BRIGHTON P-3	0350	11/4/2008 21:16	3908	Precinct Tabulator	624	2904	430	0	0	3551	4532	3334	1392	1597	502	3491	1389	1591	557	4	5	3	0	4	1	0	1	0	-1	1392	1596	558	3546	0	0	0
	NEW BRIGHTON P-4	0360	11/4/2008 21:16	3064	Precinct Tabulator	372	2486	383	7	0	2870	3436	2876	1271	1162	397	2830	1265	1153	434	8	10	8	0	9	1	0	0	2	1	1273	1163	434	2870	0	0	0
	NORTH OAKS P-1	0370	11/4/2008 20:49	1899	Precinct Tabulator	135	1552	369	14	0	1704	2034	1935	1023	486	176	1685	1010	481	195	13	5	13	0	5	0	0	0	0	0	1023	486	195	1704	0	0	0
	NORTH OAKS P-2	0380	11/4/2008 20:41	1598	Precinct Tabulator	144	1382	311	6	0	1537	1742	1699	974	421	132	1527	972	420	142	2	1	2	0	1	0	0	0	0	0	974	421	142	1537	0	0	0
	NORTH ST. PAUL P-1	0390	11/4/2008 22:03	1896	Precinct Tabulator	307	1391	211	0	0	1700	2203	1602	623	758	303	1684	623	758	319	0	0	0	0	0	0	0	0	0	0	623	758	319	1700	0	0	0
	NORTH ST. PAUL P-2	0400	11/4/2008 22:18	1644	Precinct Tabulator	310	1017	126	0	0	1453	1954	1143	519	654	263	1436	515	648	280	4	6	3	1	4	2	0	0	0	0	519	654	280	1453	0	0	0
	NORTH ST. PAUL P-3	0410	11/4/2008 21:50	1864	Precinct Tabulator	313	1411	173	1	0	1727	2177	1585	687	711	313	1711	687	712	329	0	0	0	0	0	0	0	0	0	1	687	712	329	1728	0	1	0
	NORTH ST. PAUL P-4	0420	11/4/2008 21:29	1810	Precinct Tabulator	171	1244	213	1	0	1632	1981	1458	662	680	274	1616	661	679	289	1	2	1	0	0	2	0	0	0	1	662	681	289	1632	0	0	0
	ROSEVILLE P-01	0430	11/4/2008 23:43	3532	Precinct Tabulator	555	2386	629	2	9	2955	4087	3026	1433	1150	324	2907	1427	1145	368	6	5	3	2	3	2	0	1	-1	0	1432	1150	369	2951	0	0	0
	ROSEVILLE P-02	0440	11/4/2008 21:16	2700	Precinct Tabulator	405	1521	501	3	1	2423	3105	2026	924	1110	365	2399	923	1109	388	1	1	1	0	1	0	0	0	1	3	924	1110	388	2422	0	0	0
	ROSEVILLE P-03	0450	11/4/2008 21:50	1893	Precinct Tabulator	140	1623	375	3	1	1771	2033	2002	784	730	240	1754	775	717	251	10	13	9	0	13	0	0	1	0	0	784	730	252	1766	0	0	0
	ROSEVILLE P-04	0460	11/4/2008 22:36	1613	Precinct Tabulator	227	1287	181	1	0	1516	1840	1469	577	667	232	1476	577	666	251	0	2	0	0	2	0	0	0	0	1	577	668	251	1496	0	0	0
	ROSEVILLE P-05	0470	11/4/2008 20:49	2433	Precinct Tabulator	277	2007	341	6	8	2305	2710	2362	873	1124	284	2281	873	1125	311	0	0	0	0	0	0	0	0	0	1	873	1125	311	2309	0	4	0
	ROSEVILLE P-06	0480	11/4/2008 21:29	2093	Precinct Tabulator	258	1610	284	2	1	1871	2351	1897	757	822	257	1836	752	820	291	5	3	5	0	2	1	0	0	0	1	757	823	291	1871	0	0	0
	ROSEVILLE P-07	0490	11/4/2008 21:16	2271	Precinct Tabulator	268	1746	368	2	0	2027	2539	2116	773	915	310	1998	775	914	338	0	0	0	0	0	0	0	0	2	-1	775	914	338	2027	0	0	0
	ROSEVILLE P-08	0500	11/4/2008 22:03	2371	Precinct Tabulator	484	1336	250	6	1	2101	2855	1593	804	949	325	2078	800	948	353	3	1	2	0	0	2	0	0	-2	1	802	950	353	2105	0	4	0
	ROSEVILLE P-09	0510	11/4/2008 21:29	2540	Precinct Tabulator	354	2011	441	7	0	2394	2894	2459	874	1110	373	2357	874	1110	409	0	0	0	0	0	0	0	0	0	0	874	1110	409	2393	0	0	0
	ROSEVILLE P-10	0520	11/4/2008 22:03	2200	Precinct Tabulator	294	1714	285	0	0	2015	2494	1999	712	981	291	1984	712	982	320	1	0	1	0	0	0	0	0	1	1	713	982	320	2015	0	0	0
	ST ANTHONY P-1	0530	11/4/2008 23:43	1885	Precinct Tabulator	508	1284	237	1	0	1795	2393	1522	665	802	297	1764	666	802	324	2	2	2	0	0	2	0	0	3	2	668	804	324	1796	0	1	0
	ST. PAUL W-1 P-01	0540	11/4/2008 21:16	1396	Precinct Tabulator	869	360	88	6	0	1243	2265	454	255	805	174	1234	255	805	182	0	0	0	0	0	0	0	0	0	0	255	805	182	1242	0	0	0
	ST. PAUL W-1 P-02	0550	11/4/2008 21:16	2135	Precinct Tabulator	521	1240	128	4	0	1772	2656	1372	440	1123	168	1731	441	1123	205	0	0	0	0	0	0	0	0	1	0	441	1123	205	1769	0	0	0
	ST. PAUL W-1 P-03	0560	11/4/2008 20:41	2263	Precinct Tabulator	509	1309	101	0	0	1821	2772	1410	350	1212	200	1762	350	1212	259	0	0	0	0	0	0	0	0	0	0	350	1212	259	1821	0	0	0
	ST. PAUL W-1 P-04	0570	11/4/2008 21:50	1539	Precinct Tabulator	261	758	72	0	0	1020	1800	830	181	714	99	994	181	714	125	0	0	0	0	0	0	0	0	0	0	181	714	125	1020	0	0	0
	ST. PAUL W-1 P-05	0580	11/4/2008 21:16	1944	Precinct Tabulator	387	976	150	0	0	1513	2331	1126	147	1188	114	1449	147	1188	204	0	0	0	0	0	0	0	0	0	0	147	1188	204	1539	0	26	0
	ST. PAUL W-1 P-06	0590	11/4/2008 21:50	1638	Precinct Tabulator	342	975	127	6	0	1330	1980	1108	202	949	151	1302	202	951	177	0	0	0	0	0	0	0	0	0	2	202	951	177	1330	0	0	0
	ST. PAUL W-1 P-07	0600	11/4/2008 20:26	1603	Precinct Tabulator	342	1049	136	4	0	1409	1945	1189	295	924	174	1393	295	923	190	0	2	0	0	1	1	0	0	0	1	295	925	190	1410	0	1	0
	ST. PAUL W-1 P-08	0610	11/4/2008 20:26	1349	Precinct Tabulator	328	795	113	1	0	1129	1677	909	168	822	118	1108	168	822	138	0	2	0	0	2	0	0	0	0	2	168	824	138	1130	0	1	0
	ST. PAUL W-1 P-09	0620	11/4/2008 20:33	1596	Precinct Tabulator	302	725	44	0	0	1031	1898	769	200	679	124	1003	199	678	151	1	2	0	1	1	0	0	1	0	0	200	679	152	1031	0	0	0
	ST. PAUL W-1 P-10	0630	11/4/2008 21:39	1440	Precinct Tabulator	294	640	62	4	0	938	1734	706	145	673	88	906	145	672	119	1	1	0	0	1	0	1	0	0	0	145	673	120	938	0	0	0
	ST. PAUL W-1 P-11	0640	11/4/2008 20:33	1342	Precinct Tabulator	298	668	91	1	0	1055	1640	760	244	672	102	1018	235	672	139	10	0	10	0	0	0	0	0	1	0	245	672	139	1056	0	1	0
	ST. PAUL W-1 P-12	0650	11/4/2008 20:41	1663	Precinct Tabulator	448	1040	144	14	0	1511	2111	1198	297	1035	163	1495	297	1035	179	0	0	0	0	0	0	0	0	0	0	297	1035	179	1511	0	0	0
	ST. PAUL W-1 P-13	0660	11/4/2008 22:18	1271	Precinct Tabulator	255	826	124	9	2	1098	1526	961	236	725	123	1084	235	725	136	2	0	1	0	0	0	0	1	0	0	236	725	137	1098	0	0	0
	ST. PAUL W-1 P-14	0670	11/4/2008 20:33	1041	Precinct Tabulator	202	521	20	0	0	723	1243	541	133	473	60	666	133	473	116	0	1	0	0	0	1	0	0	0	1	133	474	116	723	0	0	0
	ST. PAUL W-2 P-01	0680	11/4/2008 21:16	1715	Precinct Tabulator	360	1070	183	9	0	1622	2075	1262	354	1048	185	1587	354	1049	204	0	0	0	0	0	0	0	0	0	1	354	1049	204	1607	0	0	0
	ST. PAUL W-2 P-02	0690	11/4/2008 21:39	1759	Precinct Tabulator	278	1312	205	14	0	1621	2037	1531	444	1000	164	1608	444	1000	177	0	0	0	0	0	0	0	0	0	0	444	1000	177	1621	0	0	0
	ST. PAUL W-2 P-03	0700	11/4/2008 21:03	1396	Precinct Tabulator	249	1044	91	0	0	1293	1645	1135	349	695	240	1284	346	693	249	1	0	0	0	0	0	0	1	-3	-2	346	693	250	1289	0	0	0
	ST. PAUL W-2 P-04	0710	11/4/2008 23:43	1616	Precinct Tabulator	346	1050	218	9	0	1420	1962	1277	353	877	179	1409	353	877	190	0	0	0	0	0	0	0	0	0	0	353	877	190	1420	0	0	0
	ST. PAUL W-2 P-05	0720	11/4/2008 21:03	1597	Precinct Tabulator	273	1042	130	4	0	1449	1870	1176	335	887	210	1432	335	887	228	0	0	0	0	0	0	0	0	0	0	335	887	228	1450	0	1	0
	ST. PAUL W-2 P-06	0730	11/4/2008 20:26	1225	Precinct Tabulator	277	772	76	3	0	1054	1502	851	231	657	148	1036	231	653	166	0	4	0	0	4	0	0	0	0	0	231	657	166	1054	0	0	0
	ST. PAUL W-2 P-07	0740	11/4/2008 20:49	1866	Precinct Tabulator	528	1010	227	3	0	1768	2394	1240	456	1045	241	1742	457	1044	267	0	0	0	0	0	0	0	0	1	-1	457	1044	267	1768	0	0	0
	ST. PAUL W-2 P-08	0750	11/4/2008 20:49	1653	Precinct Tabulator	313	785	94	1	0	1103	1966	880	256	680	132	1068	256	680	166	1	0	0	1	0	0	0	0	1	0	257	680	166	1103	0	0	0
	ST. PAUL W-2 P-09	0760	11/4/2008 20:41	1840	Precinct Tabulator	470	1150	147	4	3	1638	2310	1304	407	1010	201	1618	407	1010	221	0	0	0	0	0	0	0	0	0	0	407	1010	221	1638	0	0	0
	ST. PAUL W-2 P-10	0770	11/4/2008 20:26	844	Precinct Tabulator	209	379	41	1	0	589	1053	421	92	405	69	566	92	405	92	0	0	0	0	0	0	0	0	0	0	92	405	92	589	0	0	0
	ST. PAUL W-2 P-11	0780	11/4/2008 20:33	1914	Precinct Tabulator	488	1100	168	5	1	1608	2402	1274	382	1038	166	1586	382	1038	174	0	0	0	0	0	0	0	0	0	0	382	1038	174	1594	0	0	0
	ST. PAUL W-2 P-12	0790	11/4/2008 20:26	1782	Precinct Tabulator	290	1330	141	1	0	1625	2072	1472	428	960	220	1608	426	960	237	2	0	0	0	0	0	0	2	-2	0	426	960	239	1625	0	0	0
	ST. PAUL W-2 P-13	0800	11/4/2008 20:26	1524	Precinct Tabulator	262	1080	231	0	3	1347	1786	1314	278	868	174	1320	278	868	201	0	0	0	0	0	0	0	0	0	0	278	868	201	1347	0	0	0
	ST. PAUL W-2 P-14	0810	11/4/2008 20:41	1451	Precinct Tabulator	327	921	86	0	0	1252	1778	1007	289	761	191	1241	289	761	202	0	0	0	0	0	0	0	0	0	0	289	761	202	1252	0	0	0
	ST. PAUL W-2 P-15	0820	11/4/2008 20:26	1108	Precinct Tabulator	227	579	39	0	0	806	1335	618	122	584	73	779	122	585	100	0	0	0	0	0	0	0	0	0	1	122	585	100	807	0	1	0
	ST. PAUL W-2 P-16	0830	11/4/2008 20:26	1614	Precinct Tabulator	344	970	68	0	0	1318	1958	1038	263	844	185	1292	255	835	209	7	10	6	0	8	0	1	2	-2	-1	261	843	212	1316	0	0	0
	ST. PAUL W-3 P-01	0840	11/4/2008 20:41	2226	Precinct Tabulator	289	1553	255	6	0	2101	2515	1814	677	1163	243	2083	677	1163	240	0	0	0	0	0	0	0	0	0	0	677	1163	240	2080	0	0	0
	ST. PAUL W-3 P-02	0850	11/4/2008 20:33	2334	Precinct Tabulator	289	1609	241	13	4	2156	2623	1867	719	1174	245	2138	717	1173	260	0	0	0	0	0	0	0	0	-2	-1	717	1173	260	2150	0	0	0
	ST. PAUL W-3 P-03	0860	11/4/2008 22:03	1812	Precinct Tabulator	326	1109	248	3	1	1651	2138	1361	467	936	223	1626	466	936	251	1	0	0	1	0	0	0	0	0	0	467	936	251	1654	0	3	0
	ST. PAUL W-3 P-04	0870	11/4/2008 20:41	2043	Precinct Tabulator	278	1497	251	9	0	1788	2321	1757	599	953	215	1767	599	953	236	0	0	0	0	0	0	0	0	0	0	599	953	236	1788	0	0	0
	ST. PAUL W-3 P-05	0880	11/4/2008 21:16	2247	Precinct Tabulator	435	1720	330	2	0	2169	2682	2052	782	1060	287	2129	783	1060	326	0	0	0	0	0	0	0	0	0	1	783	1060	326	2169	0	0	0
	ST. PAUL W-3 P-06	0890	11/4/2008 20:26	1812	Precinct Tabulator	260	1423	204	1	1	1693	2072	1629	546	924	202	1672	546	925	222	0	0	0	0	0	0	0	0	0	1	546	925	222	1693	0	0	0
	ST. PAUL W-3 P-07	0900	11/4/2008 20:26	2233	Precinct Tabulator	277	1221	153	3	0	1506	2510	1377	166	1193	116	1475	166	1197	147	0	0	0	0	0	0	0	0	0	4	166	1197	147	1510	0	4	0
	ST. PAUL W-3 P-08	0910	11/4/2008 20:41	1629	Precinct Tabulator	179	1294	156	0	11	1486	1808	1461	419	866	182	1467	419	867	200	0	0	0	0	0	0	0	0	0	1	419	867	200	1486	0	0	0
	ST. PAUL W-3 P-09	0920	11/4/2008 20:41	1913	Precinct Tabulator	257	1294	203	7	0	1747	2170	1504	563	933	231	1727	563	948	252	1	1	0	0	1	0	0	1	0	16	563	949	253	1765	0	18	0
	ST. PAUL W-3 P-10	0930	11/4/2008 21:16	1603	Precinct Tabulator	165	1311	193	6	0	1495	1768	1510	534	772	180	1486	533	770	188	1	2	1	0	1	1	0	0	0	0	534	772	188	1494	0	0	0
	ST. PAUL W-3 P-11	0940	11/4/2008 21:39	1583	Precinct Tabulator	378	952	173	4	0	1338	1961	1129	372	793	125	1290	370	784	173	2	9	2	0	8	1	0	0	0	0	372	793	173	1338	0	0	0
	ST. PAUL W-3 P-12	0950	11/4/2008 20:26	1208	Precinct Tabulator	294	786	118	4	0	1084	1502	908	300	601	165	1066	300	601	181	1	1	0	0	0	0	0	2	0	0	300	601	183	1084	0	0	0
	ST. PAUL W-3 P-13	0960	11/4/2008 20:49	2189	Precinct Tabulator	379	1625	236	17	1	2036	2568	1879	447	1341	235	2023	447	1343	247	0	0	0	0	0	0	0	0	0	1	447	1343	247	2037	0	1	0
	ST. PAUL W-3 P-14	0970	11/4/2008 22:03	1586	Precinct Tabulator	213	1205	169	2	4	1431	1799	1380	375	845	204	1424	375	844	212	1	2	1	0	0	2	0	0	1	1	376	846	212	1434	0	3	0
	ST. PAUL W-3 P-15	0980	11/4/2008 20:41	1578	Precinct Tabulator	243	1235	149	1	0	1487	1821	1385	400	865	211	1476	399	863	222	1	1	1	0	1	0	0	0	0	-1	400	864	222	1486	0	0	0
	ST. PAUL W-3 P-16	0990	11/4/2008 21:39	2178	Precinct Tabulator	278	1729	259	13	0	2024	2456	2001	743	1005	259	2007	742	1006	276	0	0	0	0	0	0	0	0	-1	1	742	1006	276	2024	0	0	0
	ST. PAUL W-4 P-01	1000	11/4/2008 20:41	1388	Precinct Tabulator	287	993	131	5	13	1300	1675	1142	233	894	153	1280	233	894	173	0	0	0	0	0	0	0	0	0	0	233	894	173	1300	0	0	0
	ST. PAUL W-4 P-02	1010	11/4/2008 20:26	1682	Precinct Tabulator	204	1289	203	22	2	1542	1886	1516	302	1074	155	1531	302	1074	166	0	0	0	0	0	0	0	0	0	0	302	1074	166	1542	0	0	0
	ST. PAUL W-4 P-03	1020	11/4/2008 22:52	2734	Precinct Tabulator	734	1812	161	4	0	2564	3468	1977	512	1699	313	2524	512	1700	353	0	0	0	0	0	0	0	0	0	1	512	1700	353	2565	0	1	0
	ST. PAUL W-4 P-04	1030	11/4/2008 21:16	1898	Precinct Tabulator	274	1460	260	11	0	1767	2172	1731	473	1061	219	1753	472	1062	232	0	0	0	0	0	0	0	0	-1	1	472	1062	232	1766	0	0	0
	ST. PAUL W-4 P-05	1040	11/4/2008 23:09	1659	Precinct Tabulator	390	1042	219	3	0	1438	2049	1264	396	821	194	1411	396	821	221	0	0	0	0	0	0	0	0	0	0	396	821	221	1438	0	0	0
	ST. PAUL W-4 P-06	1050	11/4/2008 20:49	2475	Precinct Tabulator	845	1240	88	12	0	2101	3320	1340	1005	820	216	2041	1004	819	275	0	0	0	0	0	0	0	0	-1	-1	1004	819	275	2098	0	0	0
	ST. PAUL W-4 P-07	1060	11/4/2008 20:26	2000	Precinct Tabulator	441	1431	213	5	0	1888	2441	1649	652	1006	209	1867	652	1006	230	0	0	0	0	0	0	0	0	0	0	652	1006	230	1888	0	0	0
	ST. PAUL W-4 P-08	1070	11/4/2008 21:16	1879	Precinct Tabulator	378	1224	99	0	0	1608	2257	1323	277	1097	216	1590	277	1097	210	0	0	0	0	0	0	0	0	0	0	277	1097	210	1584	0	0	0
	ST. PAUL W-4 P-09	1080	11/4/2008 20:26	1435	Precinct Tabulator	374	890	88	5	0	1277	1809	983	256	825	175	1256	252	822	195	4	4	4	0	4	0	0	0	0	1	256	826	195	1277	0	0	0
	ST. PAUL W-4 P-10	1090	11/4/2008 21:39	1894	Precinct Tabulator	329	1382	207	8	0	1729	2223	1597	346	1174	194	1714	346	1174	208	0	0	0	0	0	0	0	0	0	0	346	1174	208	1728	0	0	0
	ST. PAUL W-4 P-11	1100	11/4/2008 20:26	1275	Precinct Tabulator	150	152	74	7	0	1018	1425	233	234	625	146	1005	234	625	159	0	0	0	0	0	0	0	0	0	0	234	625	159	1018	0	0	0
	ST. PAUL W-4 P-12	1110	11/4/2008 20:26	1502	Precinct Tabulator	186	1180	258	5	0	1380	1688	1443	411	777	154	1342	412	780	192	0	0	0	0	0	0	0	0	1	3	412	780	192	1384	0	4	0
	ST. PAUL W-4 P-13	1120	11/4/2008 20:41	1613	Precinct Tabulator	445	854	86	6	0	1311	2058	946	327	768	205	1300	327	769	216	0	0	0	0	0	0	0	0	0	1	327	769	216	1312	0	1	0
	ST. PAUL W-4 P-14	1130	11/4/2008 20:49	2061	Precinct Tabulator	350	1295	76	0	0	1656	2411	1371	360	1056	204	1620	360	1058	238	0	0	0	0	0	0	0	0	0	2	360	1058	238	1656	0	0	0
	ST. PAUL W-4 P-15	1140	11/4/2008 20:41	1442	Precinct Tabulator	277	1007	82	1	0	1284	1719	1090	214	864	187	1265	214	864	201	0	0	0	0	0	0	0	0	0	0	214	864	201	1279	0	0	0
	ST. PAUL W-4 P-16	1150	11/4/2008 20:26	1499	Precinct Tabulator	233	1039	84	5	0	1285	1732	1128	272	843	156	1271	268	842	170	3	1	3	0	1	0	0	0	-1	0	271	843	170	1284	0	0	0
	ST. PAUL W-5 P-01	1160	11/4/2008 21:03	2867	Precinct Tabulator	357	2267	331	4	5	2636	3224	2607	789	1426	405	2620	790	1426	417	0	0	0	0	0	0	0	0	1	0	790	1426	417	2633	0	0	0
	ST. PAUL W-5 P-02	1170	11/4/2008 20:26	2180	Precinct Tabulator	301	1540	169	0	0	2010	2481	1709	573	1115	303	1991	571	1108	321	0	0	0	0	0	0	0	0	-2	-7	571	1108	321	2000	0	0	0
	ST. PAUL W-5 P-03	1180	11/4/2008 22:03	1702	Precinct Tabulator	335	1059	87	1	0	1482	2037	1147	291	928	238	1457	291	930	260	0	0	0	0	0	0	0	0	0	2	291	930	260	1481	0	0	0
	ST. PAUL W-5 P-04	1190	11/4/2008 20:49	1566	Precinct Tabulator	442	856	97	0	0	1302	2008	953	273	797	200	1270	273	797	231	0	0	0	0	0	0	0	0	0	0	273	797	231	1301	0	0	0
	ST. PAUL W-5 P-05	1200	11/4/2008 21:29	1181	Precinct Tabulator	236	742	67	2	0	982	1417	811	238	579	142	959	238	579	165	0	0	0	0	0	0	0	0	0	0	238	579	165	982	0	0	0
	ST. PAUL W-5 P-06	1210	11/4/2008 23:09	1755	Precinct Tabulator	376	1033	78	1	0	1412	2131	1112	350	852	188	1390	349	854	211	1	1	0	0	0	0	1	1	-1	2	349	854	213	1416	0	4	0
	ST. PAUL W-5 P-07	1220	11/4/2008 20:49	1020	Precinct Tabulator	218	479	39	0	0	697	1238	518	131	474	81	686	132	474	82	0	0	0	0	0	0	0	0	1	0	132	474	82	688	0	0	0
	ST. PAUL W-5 P-08	1230	11/4/2008 20:33	1380	Precinct Tabulator	298	647	32	1	0	975	1678	680	188	621	92	901	187	614	164	1	1	1	0	1	0	0	0	0	-6	188	615	164	967	0	0	0
	ST. PAUL W-5 P-09	1240	11/4/2008 20:41	1154	Precinct Tabulator	193	582	42	3	0	818	1347	627	185	486	129	800	186	487	145	0	0	0	0	0	0	0	0	1	1	186	487	145	818	0	0	0
	ST. PAUL W-5 P-10	1250	11/4/2008 21:29	1761	Precinct Tabulator	438	830	77	2	0	1347	2199	909	308	807	192	1307	309	808	228	0	0	0	0	0	0	0	0	1	1	309	808	228	1345	0	0	0
	ST. PAUL W-5 P-11	1260	11/4/2008 21:29	1271	Precinct Tabulator	259	703	39	0	0	963	1530	742	236	605	101	942	234	605	122	1	0	1	0	0	0	0	0	-1	0	235	605	122	962	0	0	0
	ST. PAUL W-5 P-12	1270	11/4/2008 21:16	1610	Precinct Tabulator	355	785	54	0	0	1140	1965	839	292	702	121	1115	292	702	146	0	0	0	0	0	0	0	0	0	0	292	702	146	1140	0	0	0
	ST. PAUL W-5 P-13	1280	11/4/2008 21:03	1513	Precinct Tabulator	387	730	22	1	0	1119	1900	753	232	721	147	1100	231	721	165	1	0	0	0	0	0	0	1	-1	0	231	721	166	1118	0	0	0
	ST. PAUL W-6 P-01	1290	11/4/2008 20:41	1647	Precinct Tabulator	311	1114	90	6	0	1431	1958	1210	413	788	208	1409	412	789	217	1	0	1	0	0	0	0	0	0	1	413	789	217	1419	0	0	0
	ST. PAUL W-6 P-02	1300	11/4/2008 20:49	1398	Precinct Tabulator	291	689	32	0	0	1012	1689	721	237	611	136	984	238	611	159	0	0	0	0	0	0	0	0	1	0	238	611	159	1008	0	0	0
	ST. PAUL W-6 P-03	1310	11/4/2008 21:50	1282	Precinct Tabulator	283	544	40	0	2	829	1565	586	153	546	102	801	153	546	130	0	0	0	0	0	0	0	0	0	0	153	546	130	829	0	0	0
	ST. PAUL W-6 P-04	1320	11/4/2008 20:26	1338	Precinct Tabulator	190	973	84	3	0	1175	1528	1060	322	657	174	1153	321	658	195	1	0	1	0	0	0	0	0	0	1	322	658	195	1175	0	0	0
	ST. PAUL W-6 P-05	1330	11/4/2008 20:26	1393	Precinct Tabulator	362	714	50	1	0	1078	1755	765	226	678	151	1055	224	680	173	1	0	1	0	0	0	0	0	0	0	225	680	173	1078	0	0	0
	ST. PAUL W-6 P-06	1340	11/5/2008 0:58	1150	Precinct Tabulator	252	628	41	5	0	926	1402	674	246	528	140	914	247	528	150	0	0	0	0	0	0	0	0	1	0	247	528	150	925	0	0	0
	ST. PAUL W-6 P-07	1350	11/4/2008 20:49	1403	Precinct Tabulator	263	966	74	0	0	1229	1666	1040	357	670	175	1202	357	671	200	1	0	0	0	0	0	0	1	0	1	357	671	201	1229	0	0	0
	ST. PAUL W-6 P-08	1360	11/4/2008 20:26	1997	Precinct Tabulator	450	1147	91	1	0	1600	2447	1239	382	951	228	1561	382	954	265	0	0	0	0	0	0	0	0	0	3	382	954	265	1601	0	1	0
	ST. PAUL W-6 P-09	1370	11/4/2008 20:26	1573	Precinct Tabulator	385	803	92	0	0	1193	1958	895	256	763	139	1158	255	758	173	1	6	1	0	5	1	0	0	0	1	256	764	173	1193	0	0	0
	ST. PAUL W-6 P-10	1380	11/4/2008 20:26	1795	Precinct Tabulator	434	869	47	1	0	1305	2229	917	283	832	159	1274	283	832	190	0	0	0	0	0	0	0	0	0	0	283	832	190	1305	0	0	0
	ST. PAUL W-6 P-11	1390	11/4/2008 20:26	1011	Precinct Tabulator	195	691	43	2	0	888	1206	736	231	475	163	869	231	476	181	0	0	0	0	0	0	0	0	0	1	231	476	181	888	0	0	0
	ST. PAUL W-6 P-12	1400	11/4/2008 22:36	1687	Precinct Tabulator	302	1181	76	1	1	1489	1989	1259	470	763	242	1475	470	763	256	0	0	0	0	0	0	0	0	0	0	470	763	256	1489	0	0	0
	ST. PAUL W-6 P-13	1410	11/4/2008 21:03	1119	Precinct Tabulator	229	718	57	0	0	949	1348	775	307	490	141	938	307	490	152	0	0	0	0	0	0	0	0	0	0	307	490	152	949	0	0	0
	ST. PAUL W-6 P-14	1420	11/4/2008 20:33	1339	Precinct Tabulator	219	831	54	0	0	1050	1558	885	272	593	172	1037	273	592	184	0	1	0	0	0	0	0	1	1	-1	273	592	185	1050	0	0	0
	ST. PAUL W-7 P-01	1430	11/4/2008 20:49	1119	Precinct Tabulator	208	595	73	0	3	806	1327	671	184	493	108	785	183	494	128	0	0	0	0	0	0	0	0	-1	1	183	494	128	805	0	0	0
	ST. PAUL W-7 P-02	1440	11/4/2008 21:16	1147	Precinct Tabulator	302	558	43	0	0	860	1449	601	179	548	118	845	180	548	133	0	0	0	0	0	0	0	0	1	0	180	548	133	861	0	1	0
	ST. PAUL W-7 P-03	1450	11/4/2008 20:26	1423	Precinct Tabulator	326	750	50	5	0	1081	1749	805	232	692	139	1063	232	692	157	0	0	0	0	0	0	0	0	0	0	232	692	157	1081	0	0	0
	ST. PAUL W-7 P-04	1460	11/4/2008 20:41	1506	Precinct Tabulator	305	937	59	5	0	1247	1811	1001	303	728	193	1224	303	729	215	0	0	0	0	0	0	0	0	0	1	303	729	215	1247	0	0	0
	ST. PAUL W-7 P-05	1470	11/4/2008 20:26	1502	Precinct Tabulator	287	882	95	3	2	1269	1789	982	335	741	169	1245	332	734	196	6	7	6	0	2	5	0	0	3	0	338	741	196	1275	0	6	0
	ST. PAUL W-7 P-06	1480	11/4/2008 20:26	872	Precinct Tabulator	171	517	28	0	0	689	1043	545	157	418	106	681	157	418	114	0	0	0	0	0	0	0	0	0	0	157	418	114	689	0	0	0
	ST. PAUL W-7 P-07	1490	11/4/2008 20:49	1276	Precinct Tabulator	279	745	68	0	0	1092	1555	813	299	596	179	1074	299	596	197	0	0	0	0	0	0	0	0	0	0	299	596	197	1092	0	0	0
	ST. PAUL W-7 P-08	1500	11/4/2008 21:16	1243	Precinct Tabulator	267	773	69	0	0	1040	1510	842	254	631	137	1022	255	629	155	0	0	0	0	0	0	0	0	1	-2	255	629	155	1039	0	0	0
	ST. PAUL W-7 P-09	1510	11/4/2008 21:16	1624	Precinct Tabulator	327	949	78	1	0	1355	1951	1028	331	770	235	1336	331	771	254	0	0	0	0	0	0	0	0	0	1	331	771	254	1356	0	1	0
	ST. PAUL W-7 P-10	1520	11/4/2008 21:16	1442	Precinct Tabulator	269	979	80	2	0	1253	1711	1061	407	625	208	1240	407	625	221	0	0	0	0	0	0	0	0	0	0	407	625	221	1253	0	0	0
	ST. PAUL W-7 P-11	1530	11/4/2008 20:41	1374	Precinct Tabulator	393	676	65	0	0	1140	1767	741	240	707	170	1117	238	708	194	0	0	0	0	0	0	0	0	-2	1	238	708	194	1140	0	0	0
	ST. PAUL W-7 P-12	1540	11/4/2008 20:49	1581	Precinct Tabulator	294	994	91	0	0	1290	1875	1085	333	773	156	1262	333	773	180	1	2	1	0	1	1	0	0	1	2	334	775	180	1289	0	0	0
	ST. PAUL W-7 P-13	1550	11/4/2008 22:18	1432	Precinct Tabulator	320	967	146	0	0	1289	1752	1113	369	728	174	1271	369	728	191	0	0	0	0	0	0	0	0	0	0	369	728	191	1288	0	0	0
	ST. PAUL W-7 P-14	1560	11/4/2008 20:41	1526	Precinct Tabulator	340	994	84	5	0	1341	1866	1083	408	728	185	1321	400	724	203	8	6	8	0	5	1	0	0	0	2	408	730	203	1341	0	0	0
	ST. PAUL W-7 P-15	1570	11/4/2008 20:49	1892	Precinct Tabulator	310	1197	114	7	0	1628	2202	1318	512	880	219	1611	513	880	238	0	0	0	0	0	0	0	0	1	0	513	880	238	1631	0	3	0
	SHOREVIEW P-1	1580	11/4/2008 22:18	1410	Precinct Tabulator	109	1169	179	0	0	1292	1519	1348	528	563	193	1284	528	563	199	0	1	0	0	0	0	1	0	0	0	528	563	200	1291	0	0	0
	SHOREVIEW P-2	1590	11/4/2008 21:16	2511	Precinct Tabulator	405	1565	209	4	3	2186	2916	1781	920	909	342	2171	919	907	357	0	1	0	0	1	0	0	0	-1	-1	919	908	357	2184	0	0	0
	SHOREVIEW P-3	1600	11/4/2008 22:36	1965	Precinct Tabulator	241	1624	265	5	2	1875	2206	1896	832	752	267	1851	830	751	291	2	1	2	0	0	0	0	1	0	-1	832	751	292	1875	0	0	0
	SHOREVIEW P-4	1610	11/4/2008 21:16	2620	Precinct Tabulator	296	2058	390	0	6	2365	2916	2454	1048	996	307	2351	1044	994	322	4	3	4	0	3	0	0	0	0	1	1048	997	322	2367	0	2	0
	SHOREVIEW P-5	1620	11/4/2008 22:52	2562	Precinct Tabulator	271	2121	342	2	9	2405	2833	2474	1199	805	378	2382	1199	806	398	1	1	0	1	0	0	0	1	1	1	1200	806	399	2405	0	0	0
	SHOREVIEW P-6	1630	11/4/2008 21:50	4183	Precinct Tabulator	369	3455	560	0	0	3825	4552	4015	1901	1334	551	3786	1914	1345	591	1	3	1	0	0	1	0	2	14	12	1915	1346	593	3854	0	29	0
	SHOREVIEW P-7	1640	11/4/2008 22:18	2850	Precinct Tabulator	381	2251	402	4	0	2643	3231	2657	1254	952	415	2621	1251	947	434	5	4	3	0	4	0	2	0	0	-1	1254	951	436	2641	0	0	0
	SPRING LAKE PARK P-1R	1650	11/4/2008 20:26	105	Precinct Tabulator	25	75	6	0	0	106	130	81	37	55	14	106	37	55	14	0	0	0	0	0	0	0	0	0	0	37	55	14	106	0	0	0
	VADNAIS HEIGHTS P-1	1660	11/4/2008 21:39	1693	Precinct Tabulator	156	1434	207	1	0	1591	1849	1641	895	444	235	1574	891	443	251	2	0	1	1	0	0	0	0	-2	-1	893	443	251	1587	0	0	0
	VADNAIS HEIGHTS P-2	1670	11/4/2008 22:03	2545	Precinct Tabulator	283	2057	275	11	0	2353	2828	2343	1063	843	428	2334	1057	837	452	6	6	5	1	6	0	0	0	0	0	1063	843	452	2358	0	5	0
	VADNAIS HEIGHTS P-3	1680	11/4/2008 21:29	2134	Precinct Tabulator	190	1743	266	1	0	1941	2324	2010	956	674	286	1916	957	675	309	0	0	0	0	0	0	0	0	1	1	957	675	309	1941	0	0	0
	VADNAIS HEIGHTS P-4	1690	11/4/2008 21:50	2118	Precinct Tabulator	439	1450	190	2	0	1896	2557	1642	714	840	317	1871	711	837	340	5	4	5	0	4	0	0	0	2	1	716	841	340	1897	0	1	0
	WHITE BEAR TWP P-1	1700	11/4/2008 21:39	3493	Precinct Tabulator	390	2839	399	0	0	3246	3883	3238	1531	1096	583	3210	1529	1091	619	2	3	2	0	3	0	0	0	0	-2	1531	1094	619	3244	0	0	0
	WHITE BEAR TWP P-2	1710	11/4/2008 22:36	2399	Precinct Tabulator	231	1956	202	0	0	2208	2630	2158	1114	755	352	2221	1114	756	367	0	1	0	0	1	0	0	0	0	2	1114	757	367	2238	13	30	0
	WHITE BEAR TWP P-3	1720	11/4/2008 21:16	898	Precinct Tabulator	76	747	87	0	0	826	974	834	392	316	114	822	392	316	118	0	0	0	0	0	0	0	0	0	0	392	316	118	826	0	0	0
	WHITE BEAR TWP P-4	1730	11/4/2008 21:39	1323	Precinct Tabulator	145	1096	160	0	0	1244	1468	1256	640	398	197	1235	631	392	207	9	6	9	0	5	1	0	0	0	0	640	398	207	1245	0	1	0
	WHITE BEAR LAKE W-1 P-1	1740	11/4/2008 21:16	3003	Precinct Tabulator	672	2057	425	2	0	2733	3675	2484	1125	1097	482	2704	1125	1097	509	2	1	2	0	1	0	0	0	2	1	1127	1098	509	2734	0	1	0
	WHITE BEAR LAKE W-2 P-1	1750	11/4/2008 22:36	3283	Precinct Tabulator	441	2553	454	3	0	3013	3724	3010	1231	1246	508	2985	1222	1238	538	10	7	8	2	3	4	0	0	1	-1	1232	1245	538	3015	0	2	0
	WHITE BEAR LAKE W-3 P-1	1760	11/4/2008 21:16	2787	Precinct Tabulator	437	2134	268	5	0	2583	3224	2407	1097	1004	447	2548	1096	1005	471	0	0	0	0	0	0	0	0	-1	1	1096	1005	471	2572	0	0	0
	WHITE BEAR LAKE W-4 P-1	1770	11/4/2008 23:43	3096	Precinct Tabulator	367	2503	429	4	0	2880	3463	2936	1227	1155	475	2857	1226	1156	497	1	1	1	0	0	1	0	0	0	2	1227	1157	497	2881	0	1	0
	WHITE BEAR LAKE W-5 P-1	1780	11/4/2008 21:39	3238	Precinct Tabulator	523	2506	325	3	0	3032	3761	2834	1254	1231	521	3006	1250	1230	542	7	3	6	1	1	2	0	0	3	2	1257	1233	542	3032	0	0	0
	TOTAL	178		317028		55847	215553	30133	520	144	278169	372875	246350	92862	142080	39162	274104	92767	142056	43030	204	209	171	14	150	45	9	24	91	172	92952	142251	43063	278266	13	350	0
RED LAKE	BROOKS	0005	11/4/2008 23:09	81	Precinct Tabulator	16	76	4	0	1	81	97	81	42	18	21	81	42	18	21	0	0	0	0	0	0	0	0	0	0	42	18	21	81	0	0	0
	BROWNS CREEK TWP.	0010	11/4/2008 22:52	36	Precinct Tabulator	5	32	0	0	0	37	41	32	16	8	13	37	16	8	13	0	0	0	0	0	0	0	0	0	0	16	8	13	37	0	0	0
	EMARDVILLE TWP.	0015	11/4/2008 23:38	111	Precinct Tabulator	16	100	5	0	0	105	127	105	53	33	18	104	53	33	18	0	0	0	0	0	0	0	0	0	0	53	33	18	104	0	0	0
	EQUALITY TWP.	0020	11/4/2008 22:52	75	Precinct Tabulator	13	63	7	0	0	70	88	70	24	33	10	67	24	33	13	0	0	0	0	0	0	0	0	0	0	24	33	13	70	0	0	0
	GARNES TWP.	0025	11/4/2008 23:09	100	Precinct Tabulator	7	75	7	0	0	82	107	82	20	46	14	80	20	46	16	0	0	0	0	0	0	0	0	0	0	20	46	16	82	0	0	0
	GERVAIS TWP.	0030	11/4/2008 22:18	137	Precinct Tabulator	19	126	7	0	0	133	156	133	58	49	24	131	58	49	26	0	0	0	0	0	0	0	0	0	0	58	49	26	133	0	0	0
	LAKE PLEASANT TWP.	0035	11/4/2008 23:28	75	Precinct Tabulator	5	69	1	0	0	70	80	70	41	20	6	67	41	20	9	0	0	0	0	0	0	0	0	0	0	41	20	9	70	0	0	0
	LAMBERT TWP.	0040	11/4/2008 22:52	91	Precinct Tabulator	13	67	9	0	0	76	104	76	34	30	11	75	34	30	12	0	0	0	0	0	0	0	0	0	0	34	30	12	76	0	0	0
	LOUISVILLE TWP.	0045	11/5/2008 0:18	125	Precinct Tabulator	10	100	17	0	0	117	135	117	47	57	11	115	47	57	13	0	0	0	0	0	0	0	0	0	0	47	57	13	117	0	0	0

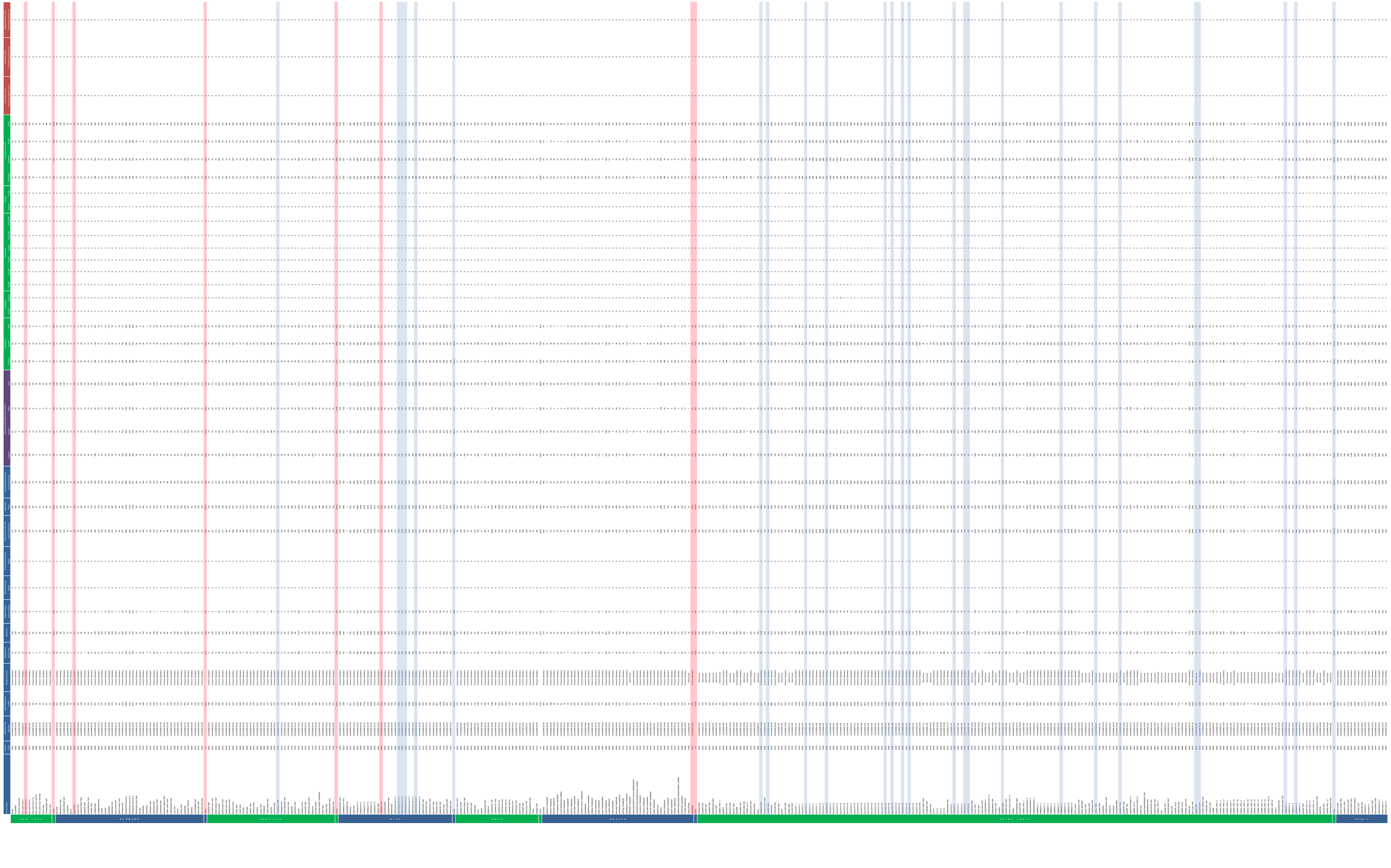

County	Precinct Name	Precinct Code	Date/Time First Reported	Voters Registered at 7AM	Voting Equipment	Registered on Election Day	Signatures	Regular Military Overseas Ballots	Federal Absentee Ballots	Presidential Absentee Ballots	Total Voters on Nov 4th Lawful or Otherwise	Registered Voters	Acknowledged Attempts On November 4th	November 17th 2008 7:18:47 AM CT Coleman	November 17th 2008 Franken	November 17th 2008 Other	November 17th 2008 Total	Recounted Coleman	Recounted Franken	Recounted Other	Challenges Franken	Challenges Coleman	Disposition Col [W]	Disposition Col [CB]	Disposition Fra [W]	Disposition Fra [CB]	Disposition Other [W]	Disposition Other [CB]	Change Coleman	Change Franken	Final Recount Totals COLEMAN	Final Recount Totals FRANKEN	Final Recount Totals OTHER	Final Recount Totals TOTAL	Total Voters 11/4 - Pre-Recount Results 11/17	Total Voters 11/4 - Final Recount Results 1/5	Registered Voters 11/4 - Final Recount Results 1/5
SCOTT	PRIOR LAKE P-3	0090	11/4/2008 23:09	2315	Precinct Tabulator	468	1902	208	0	0	2110	2783	2110	1054	693	338	2085	1053	693	362	2	0	2	0	0	0	0	0	1	0	1055	693	362	2110	0	0	0
	PRIOR LAKE P-4	0091	11/4/2008 21:39	2187	Precinct Tabulator	325	1757	261	2	0	2020	2512	2020	956	684	368	2008	955	681	381	1	3	1	0	3	0	0	0	0	0	956	684	381	2021	0	1	0
	PRIOR LAKE P-5	0092	11/4/2008 23:28	1818	Precinct Tabulator	387	1613	223	0	0	1836	2205	1836	1110	488	226	1824	1106	483	238	5	5	4	1	5	0	0	0	2	0	1111	488	238	1837	0	1	0
	PRIOR LAKE P-6A	0093	11/4/2008 23:09	1613	Precinct Tabulator	155	1298	169	0	0	1467	1768	1467	850	368	235	1453	850	366	248	0	3	0	0	3	0	0	0	0	1	850	369	248	1467	0	0	0
	PRIOR LAKE P-6B	0094	11/4/2008 21:39	1260	Precinct Tabulator	167	1089	111	1	1	1202	1427	1202	621	351	220	1192	620	351	230	1	0	0	1	0	0	0	0	0	0	621	351	230	1202	0	0	0
	PRIOR LAKE P-7	0097	11/4/2008 23:28	1515	Precinct Tabulator	200	1190	234	0	0	1425	1715	1424	734	469	212	1415	732	469	222	2	0	1	1	0	0	0	0	0	0	734	469	222	1425	0	0	0
	ST. LAWRENCE TWP.	0099	11/4/2008 21:39	344	Precinct Tabulator	37	299	16	0	0	315	381	315	161	72	80	313	161	72	82	0	0	0	0	0	0	0	0	0	0	161	72	82	315	0	0	0
	SAND CREEK TWP.	0100	11/4/2008 21:03	960	Precinct Tabulator	92	802	68	0	0	870	1052	870	450	219	195	864	450	219	201	0	0	0	0	0	0	0	0	0	0	450	219	201	870	0	0	0
	SAVAGE P-1	0105	11/4/2008 22:52	710	Precinct Tabulator	163	588	61	0	0	649	873	649	241	265	133	639	240	265	142	2	0	1	1	0	0	0	0	1	0	242	265	142	649	0	0	0
	SAVAGE P-2	0110	11/4/2008 22:18	2555	Precinct Tabulator	484	2212	155	0	0	2367	3039	2367	1031	870	431	2332	1027	869	466	3	1	2	1	0	1	0	0	0	0	1030	870	466	2366	0	0	0
	SAVAGE P-3	0111	11/4/2008 23:09	2386	Precinct Tabulator	372	1990	208	0	0	2198	2758	2198	1052	723	390	2165	1051	720	423	1	3	1	0	2	1	0	0	0	0	1052	723	423	2198	0	0	0
	SAVAGE P-4	0112	11/4/2008 23:28	2600	Precinct Tabulator	291	2102	287	1	0	2390	2891	2390	1248	731	389	2368	1246	728	409	4	3	3	0	3	0	1	0	1	0	1249	731	410	2390	0	0	0
	SAVAGE P-5	0113	11/4/2008 23:58	1390	Precinct Tabulator	176	1119	153	0	0	1272	1566	1272	741	349	168	1258	742	349	182	0	0	0	0	0	0	0	0	1	0	742	349	182	1273	0	1	0
	SAVAGE P-6	0114	11/4/2008 23:58	2110	Precinct Tabulator	470	1915	205	2	0	2122	2580	2122	1058	656	382	2096	1058	656	408	0	0	0	0	0	0	0	0	0	0	1058	656	408	2122	0	0	0
	SAVAGE P-7	0116	11/4/2008 23:09	2626	Precinct Tabulator	298	2092	273	0	0	2365	2924	2365	1284	703	352	2339	1279	698	377	9	7	6	3	6	1	0	0	4	2	1288	705	377	2370	0	5	0
	SAVAGE P-8	0117	11/4/2008 22:52	1176	Precinct Tabulator	148	835	242	0	2	1079	1324	1079	567	339	157	1063	563	339	174	3	0	3	0	0	0	0	0	-1	0	566	339	174	1079	0	0	0
	SHAKOPEE P-1	0119	11/4/2008 22:18	1021	Precinct Tabulator	175	858	70	0	0	928	1196	928	380	358	177	915	372	357	190	8	1	8	0	0	1	0	0	0	0	380	358	190	928	0	0	0
	SHAKOPEE P-2	0120	11/4/2008 22:18	1182	Precinct Tabulator	247	1025	85	0	0	1110	1429	1110	425	438	242	1105	424	436	246	2	2	0	2	2	0	0	0	1	0	426	438	246	1110	0	0	0
	SHAKOPEE P-3	0125	11/4/2008 23:09	1412	Precinct Tabulator	291	1185	77	0	0	1262	1703	1262	483	508	257	1248	481	505	271	2	3	2	0	3	0	0	0	0	0	483	508	271	1262	0	0	0
	SHAKOPEE P-4	0130	11/4/2008 22:18	1410	Precinct Tabulator	454	1279	95	0	0	1374	1864	1374	580	537	241	1358	579	536	257	1	1	1	0	1	0	0	0	0	0	580	537	257	1374	0	0	0
	SHAKOPEE P-5	0135	11/4/2008 23:58	1383	Precinct Tabulator	210	1147	87	0	0	1234	1593	1234	530	441	250	1221	529	440	261	1	1	1	0	1	0	0	0	0	0	530	441	261	1232	0	0	0
	SHAKOPEE P-6	0136	11/4/2008 22:52	1440	Precinct Tabulator	317	1242	87	0	0	1329	1757	1329	622	459	240	1321	620	458	247	3	1	2	0	1	0	1	0	0	0	622	459	248	1329	0	0	0
	SHAKOPEE P-7	0137	11/4/2008 21:39	1008	Precinct Tabulator	194	956	74	2	0	1032	1202	1032	606	247	169	1022	604	245	181	1	1	0	0	1	0	0	1	-2	-1	604	246	182	1032	0	0	0
	SHAKOPEE P-8	0138	11/4/2008 21:03	1500	Precinct Tabulator	271	1333	83	2	0	1418	1771	1418	622	478	305	1405	618	476	318	4	2	3	1	1	1	0	0	0	0	622	478	318	1418	0	0	0
	SHAKOPEE P-9	0145	11/4/2008 20:33	1028	Precinct Tabulator	264	1032	69	0	0	1101	1292	1101	546	344	200	1090	544	342	212	2	2	1	1	2	0	0	0	0	0	546	344	212	1102	0	1	0
	SHAKOPEE P-10	0150	11/5/2008 0:33	2824	Precinct Tabulator	740	2645	185	0	1	2831	3564	2831	1403	965	428	2796	1399	961	461	4	5	4	0	3	0	1	1	0	-1	1403	964	463	2830	0	0	0
	SHAKOPEE P-11	0153	11/4/2008 22:18	2286	Precinct Tabulator	500	2124	140	0	0	2264	2786	2264	1103	723	401	2227	1100	720	438	3	3	3	0	1	2	0	0	0	0	1103	723	438	2264	0	0	0
	SHAKOPEE P-12	0156	11/4/2008 22:18	1142	Precinct Tabulator	291	1008	68	0	2	1078	1433	1078	459	392	212	1063	459	391	225	2	1	1	0	1	0	1	0	1	0	460	392	226	1078	0	0	0
	SPRING LAKE TWP	0160	11/5/2008 0:08	2468	Precinct Tabulator	258	1988	292	2	0	2282	2726	2282	1327	517	423	2267	1327	517	439	2	1	2	0	1	0	0	0	2	1	1329	518	439	2286	0	4	0
	TOTAL	44		71722		11921	61394	5887	29	10	67321	83643	67320	33829	20687	12146	66662	33755	20632	12785	91	65	69	15	51	10	6	5	12	6	33839	20693	12796	67328	0	13	0
SHERBURNE	BALDWIN TWP P2	0005	11/5/2008 0:28	1826	Precinct Tabulator	301	1618	96	0	0	1714	2127	1714	895	488	318	1701	895	488	331	0	0	0	0	0	0	0	0	0	0	895	488	331	1714	0	0	0
	BECKER CITY	0010	11/5/2008 0:28	2140	Precinct Tabulator	611	2022	118	0	0	2140	2751	2140	1136	607	374	2117	1136	607	397	0	0	0	0	0	0	0	0	0	0	1136	607	397	2140	0	0	0
	BECKER TWP	0015	11/4/2008 23:09	2637	Precinct Tabulator	440	2279	241	0	0	2520	3077	2520	1405	645	452	2502	1406	647	469	0	1	0	0	1	0	0	0	1	3	1406	648	469	2523	0	3	0
	BIG LAKE CITY P-01	0020	11/4/2008 23:28	1212	Precinct Tabulator	330	1068	125	0	0	1193	1542	1193	477	439	269	1185	464	428	277	13	11	13	0	10	1	0	0	0	0	477	439	277	1193	0	0	0
	BIG LAKE CITY P-02	0022	11/4/2008 23:28	986	Precinct Tabulator	332	934	66	0	0	1000	1318	1000	428	333	227	988	427	328	240	1	4	1	0	2	2	0	0	0	-1	428	332	240	1000	0	0	0
	BIG LAKE CITY P-03	0024	11/4/2008 23:28	2338	Precinct Tabulator	564	2083	126	0	0	2209	2902	2209	1098	682	409	2189	1094	669	429	5	13	5	0	11	2	0	0	1	0	1099	682	429	2210	0	1	0
	BIG LAKE TWP P1	0025	11/4/2008 22:52	1635	Precinct Tabulator	230	1437	127	0	0	1564	1865	1564	837	425	293	1555	828	424	302	9	1	9	0	1	0	0	0	0	0	837	425	302	1564	0	0	0
	BLUE HILL TWP	0030	11/4/2008 22:36	1062	Precinct Tabulator	237	990	38	0	0	1028	1299	1028	538	289	187	1014	514	288	199	25	2	24	0	1	0	1	1	0	0	538	289	201	1028	0	0	0
	CLEAR LAKE CITY	0035	11/4/2008 22:36	289	Precinct Tabulator	72	258	9	0	0	267	361	267	121	74	72	267	119	73	72	2	1	2	0	1	0	0	0	0	0	121	74	72	267	0	0	0
	CLEAR LAKE TWP	0040	11/4/2008 22:36	1173	Precinct Tabulator	127	944	150	0	0	1094	1300	1094	555	297	227	1079	444	203	241	111	95	110	0	88	7	1	0	-1	0	554	298	242	1094	0	0	0
	ELK RIVER W1 P1A	0045	11/4/2008 22:36	1509	Precinct Tabulator	227	1306	125	0	0	1431	1736	1431	707	450	258	1415	706	449	271	2	3	2	0	0	3	0	0	1	2	708	452	271	1431	0	0	0
	ELK RIVER W2 P2A	0050	11/4/2008 22:36	1179	Precinct Tabulator	207	1050	106	0	0	1156	1386	1156	652	283	212	1147	650	283	221	2	0	2	0	0	0	0	0	0	0	652	283	221	1156	0	0	0
	ELK RIVER W3 P3A	0055	11/4/2008 22:36	1170	Precinct Tabulator	177	1013	72	0	0	1085	1347	1085	563	319	197	1079	552	310	202	11	9	10	0	6	3	1	0	-1	0	562	319	203	1084	0	0	0
	ELK RIVER W4 P4A	0060	11/4/2008 22:36	1183	Precinct Tabulator	216	1062	72	0	0	1134	1399	1134	574	345	206	1125	569	343	215	5	2	5	0	2	0	0	0	0	0	574	345	215	1134	0	0	0
	HAVEN TWP	0065	11/4/2008 22:36	1408	Precinct Tabulator	140	1242	86	0	1	1329	1548	1329	644	377	303	1324	642	377	308	2	0	2	0	0	0	0	0	0	0	644	377	308	1329	0	0	0
	LIVONIA TWP P1	0070	11/4/2008 22:36	1406	Precinct Tabulator	168	1162	132	0	0	1294	1574	1294	716	336	232	1284	715	335	243	0	1	0	0	1	0	0	0	-1	0	715	336	243	1294	0	0	0
	ORROCK TWP	0075	11/5/2008 0:28	1806	Precinct Tabulator	321	1615	131	0	0	1746	2127	1746	951	454	331	1736	949	453	341	2	1	2	0	1	0	0	0	0	0	951	454	341	1746	0	0	0
	PALMER TWP	0080	11/4/2008 22:36	1544	Precinct Tabulator	197	1398	74	0	0	1472	1741	1472	714	395	346	1455	702	381	364	12	13	10	1	12	1	0	1	-1	-1	713	394	365	1472	0	0	0
	PRINCETON CITY P2	0085	11/4/2008 22:36	53	Precinct Tabulator	0	44	6	0	0	50	53	50	22	19	9	50	21	19	9	1	0	1	0	0	0	0	0	0	0	22	19	9	50	0	0	0
	ST CLOUD W2 P5	0090	11/5/2008 2:28	798	Precinct Tabulator	161	672	52	1	0	725	959	725	274	346	101	721	207	222	103	68	125	67	0	122	2	2	0	0	0	274	346	105	725	0	0	0
	ST CLOUD W2 P6	0095	11/5/2008 2:28	865	Precinct Tabulator	186	727	36	1	0	764	1051	764	260	351	143	754	259	350	153	1	1	1	0	1	0	0	0	0	0	260	351	153	764	0	0	0
	ST CLOUD W2 P7	0100	11/5/2008 2:28	1489	Precinct Tabulator	384	1155	119	0	0	1274	1873	1274	508	554	168	1230	506	549	212	2	5	2	0	5	0	0	0	0	0	508	554	212	1274	0	0	0
	SANTIAGO TWP	0105	11/4/2008 22:36	1019	Precinct Tabulator	122	866	36	0	0	902	1141	902	491	209	193	893	482	205	201	9	4	8	1	4	0	0	0	0	0	491	209	201	901	0	0	0
	ZIMMERMAN P-1	0110	11/4/2008 22:36	1281	Precinct Tabulator	374	1183	68	0	0	1251	1655	1251	625	381	237	1243	625	372	244	1	9	1	0	7	2	0	0	1	0	626	381	244	1251	0	0	0
	ZIMMERMAN P-2	0111	11/4/2008 22:36	1129	Precinct Tabulator	392	1093	39	0	0	1132	1521	1132	610	317	192	1119	577	297	202	35	21	33	0	19	2	2	0	0	1	610	318	204	1132	0	0	0
	BIG LAKE TWP P2	0120	11/4/2008 22:36	2068	Precinct Tabulator	310	1774	165	0	0	1939	2378	1939	1044	499	378	1921	1041	493	395	3	6	3	0	6	0	0	0	0	0	1044	499	395	1938	0	0	0
	BIG LAKE TWP P3	0121	11/4/2008 22:36	820	Precinct Tabulator	73	669	65	0	0	734	893	734	414	192	127	733	404	172	128	10	20	10	0	19	1	0	0	0	0	414	192	128	734	0	0	0
	BALDWIN TWP P1	0125	11/4/2008 23:28	1924	Precinct Tabulator	363	1725	121	0	0	1846	2287	1846	991	546	301	1838	991	546	309	0	0	0	0	0	0	0	0	0	0	991	546	309	1846	0	0	0
	ELK RIVER W1 P1B	0130	11/4/2008 23:48	1304	Precinct Tabulator	178	1056	129	0	0	1185	1482	1185	587	376	211	1174	513	324	224	71	53	71	0	50	3	0	0	-3	1	584	377	224	1185	0	0	0
	ELK RIVER W2 P2B	0135	11/4/2008 22:36	1842	Precinct Tabulator	232	1583	189	0	0	1772	2074	1772	961	464	321	1746	971	461	333	3	1	1	2	1	0	0	0	2	0	974	462	333	1769	0	0	0
	ELK RIVER W3 P3B	0140	11/4/2008 22:52	1635	Precinct Tabulator	334	1316	151	0	0	1467	1969	1467	713	496	247	1456	713	496	258	0	0	0	0	0	0	0	0	0	0	713	496	258	1467	0	0	0
	ELK RIVER W4 P4B	0145	11/4/2008 23:48	2803	Precinct Tabulator	817	2559	328	1	0	2888	3620	2888	1413	923	520	2856	1411	920	550	4	3	3	1	2	1	0	0	2	0	1415	923	550	2888	0	0	0
	LIVONIA TWP P2	0150	11/4/2008 22:36	1864	Precinct Tabulator	380	1660	156	0	0	1816	2244	1816	951	489	362	1802	921	461	375	30	29	30	0	28	1	0	0	0	1	951	490	375	1816	0	0	0
	TOTAL	33		47397		9203	41563	3554	3	1	45121	56600	45121	22875	13400	8423	44698	22454	12973	8818	440	434	428	5	401	31	7	2	1	6	22887	13405	8827	45119	0	4	0
SIBLEY	ALFSBORG TWP.	0005	11/4/2008 21:16	195	Precinct Tabulator	21	158	16	0	0	174	216	174	77	49	48	174	76	49	48	1	0	1	0	0	0	0	0	0	0	77	49	48	174	0	0	0
	ARLINGTON	0010	11/5/2008 0:18	1127	Precinct Tabulator	174	989	78	0	0	1067	1301	1067	454	294	310	1058	454	293	319	0	1	0	0	1	0	0	0	0	0	454	294	319	1067	0	0	0
	ARLINGTON TWP.	0015	11/5/2008 0:18	355	Precinct Tabulator	24	292	15	0	0	307	379	307	129	85	92	306	129	85	93	0	0	0	0	0	0	0	0	0	0	129	85	93	307	0	0	0
	BISMARCK TWP.	0020	11/4/2008 22:03	176	Precinct Tabulator	28	138	6	0	0	144	204	144	70	35	37	142	70	35	39	0	0	0	0	0	0	0	0	0	0	70	35	39	144	0	0	0
	CORNISH TWP.	0025	11/4/2008 21:16	156	Precinct Tabulator	26	147	12	0	0	159	182	159	74	40	43	157	74	40	45	0	0	0	0	0	0	0	0	0	0	74	40	45	159	0	0	0
	DRYDEN TWP.	0030	11/4/2008 22:18	174	Precinct Tabulator	19	160	9	0	0	169	193	169	67	38	60	165	68	37	64	0	0	0	0	0	0	0	0	1	-1	68	37	64	169	0	0	0
	FAXON TWP.	0035	11/4/2008 23:28	403	Precinct Tabulator	44	343	10	0	0	353	447	353	169	92	90	351	169	92	92	0	0	0	0	0	0	0	0	0	0	169	92	92	353	0	0	0
	GAYLORD	0040	11/5/2008 0:38	1160	Precinct Tabulator	139	912	88	0	0	1000	1299	1000	406	333	249	988	406	334	260	0	0	0	0	0	0	0	0	0	1	406	334	260	1000	0	0	0
	GIBBON	0045	11/4/2008 23:28	469	Precinct Tabulator	63	404	18	0	0	422	532	422	179	135	106	420	179	135	108	0	0	0	0	0	0	0	0	0	0	179	135	108	422	0	0	0
	GRAFTON TWP.	0050	11/4/2008 23:28	176	Precinct Tabulator	8	134	10	0	0	144	184	144	71	34	37	142	71	34	39	0	0	0	0	0	0	0	0	0	0	71	34	39	144	0	0	0
	GREEN ISLE	0055	11/4/2008 23:48	269	Precinct Tabulator	65	259	13	0	0	272	334	272	128	70	71	269	128	70	74	0	0	0	0	0	0	0	0	0	0	128	70	74	272	0	0	0
	GREEN ISLE TWP.	0060	11/4/2008 21:39	327	Precinct Tabulator	43	292	8	0	0	300	370	300	155	69	76	300	155	69	76	0	0	0	0	0	0	0	0	0	0	155	69	76	300	0	0	0
	HENDERSON	0065	11/4/2008 23:09	533	Precinct Tabulator	68	444	26	0	0	470	601	470	184	164	122	470	184	163	122	0	1	0	0	1	0	0	0	0	0	184	164	122	470	0	0	0
	HENDERSON TWP.	0070	11/4/2008 23:09	403	Precinct Tabulator	49	339	14	0	0	353	452	353	179	79	90	348	179	79	95	0	0	0	0	0	0	0	0	0	0	179	79	95	353	0	0	0
	JESSENLAND TWP.	0075	11/4/2008 22:36	304	Precinct Tabulator	39	265	23	0	0	288	343	288	137	78	72	287	137	78	73	0	0	0	0	0	0	0	0	0	0	137	78	73	288	0	0	0
	KELSO TWP.	0080	11/4/2008 21:39	190	Precinct Tabulator	15	155	7	0	0	162	205	162	74	34	54	162	74	34	54	0	0	0	0	0	0	0	0	0	0	74	34	54	162	0	0	0
	MOLTKE TWP.	0085	11/4/2008 21:29	171	Precinct Tabulator	26	165	8	0	0	173	197	173	83	34	54	171	83	34	56	0	0	0	0	0	0	0	0	0	0	83	34	56	173	0	0	0
	NEW AUBURN CITY	0090	11/4/2008 22:18	230	Precinct Tabulator	35	173	9	0	0	182	265	182	79	50	53	182	79	50	53	0	0	0	0	0	0	0	0	0	0	79	50	53	182	0	0	0
	NEW AUBURN TWP.	0095	11/4/2008 22:36	268	Precinct Tabulator	22	210	11	0	0	222	290	221	128	46	48	222	128	46	48	0	0	0	0	0	0	0	0	0	0	128	46	48	222	0	0	0
	SEVERANCE TWP.	0100	11/4/2008 23:28	152	Precinct Tabulator	5	112	1	0	0	113	157	113	53	37	23	113	53	37	23	0	0	0	0	0	0	0	0	0	0	53	37	23	113	0	0	0
	SIBLEY TWP.	0105	11/4/2008 20:49	204	Precinct Tabulator	8	156	13	0	0	169	212	169	79	41	48	168	79	41	49	0	0	0	0	0	0	0	0	0	0	79	41	49	169	0	0	0
	TRANSIT TWP.	0110	11/4/2008 21:50	184	Precinct Tabulator	14	152	3	0	0	155	198	155	66	38	48	152	66	38	51	0	0	0	0	0	0	0	0	0	0	66	38	51	155	0	0	0
	WASHINGTON LAKE TWP.	0115	11/4/2008 22:36	307	Precinct Tabulator	51	284	12	0	0	296	358	296	167	58	71	296	167	58	71	0	0	0	0	0	0	0	0	0	0	167	58	71	296	0	0	0
	WINTHROP CITY	0120	11/5/2008 0:03	777	Precinct Tabulator	102	629	42	0	0	671	879	671	290	225	151	666	290	225	156	0	0	0	0	0	0	0	0	0	0	290	225	156	671	0	0	0
	TOTAL	24		8710		1088	7312	452	0	0	7765	9798	7764	3498	2158	2053	7709	3498	2156	2108	1	2	0	1	2	0	0	0	1	0	3499	2158	2108	7765	0	0	0
STEARNS	ALBANY	0005	11/4/2008 23:09	1265	Precinct Tabulator	248	1060	109	2	0	1171	1513	1171	607	311	234	1152	606	311	253	1	0	1	0	0	0	0	0	0	0	607	311	253	1171	0	0	0
	ALBANY TWP	0010	11/4/2008 22:52	559	Precinct Tabulator	62	475	16	0	0	491	621	491	261	89	136	486	260	89	141	0	0	0	0	0	0	0	0	-1	0	260	89	141	490	0	0	0
	ASHLEY TWP	0015	11/4/2008 22:36	161	Precinct Tabulator	10	105	13	1	0	119	171	119	69	21	28	118	69	21	29	0	0	0	0	0	0	0	0	0	0	69	21	29	119	0	0	0
	AVON	0020	11/4/2008 21:50	821	Precinct Tabulator	125	706	42	0	0	748	946	748	347	223	174	744	347	223	178	0	0	0	0	0	0	0	0	0	0	347	223	178	748	0	0	0
	AVON TWP	0025	11/5/2008 1:18	1360	Precinct Tabulator	158	1191	61	0	0	1252	1518	1252	603	351	292	1246	603	351	297	0	0	0	0	0	0	0	0	0	0	603	351	297	1251	0	0	0
	BELGRADE	0030	11/5/2008 0:08	421	Precinct Tabulator	76	317	36	0	0	353	497	353	123	158	66	347	123	159	71	0	0	0	0	0	0	0	0	0	1	123	159	71	353	0	0	0
	BROCKWAY TWP	0035	11/5/2008 0:08	1640	Precinct Tabulator	221	1434	96	2	0	1532	1861	1532	746	452	326	1524	746	452	333	1	0	0	0	0	0	1	0	0	1	746	453	333	1532	0	0	0
	BROOTEN	0040	11/5/2008 0:08	381	Precinct Tabulator	57	320	10	0	0	330	438	330	111	153	63	327	110	153	61	1	0	1	0	0	0	0	0	0	0	111	153	61	325	0	0	0
	COLD SPRING	0045	11/4/2008 23:28	2304	Precinct Tabulator	361	1861	200	0	1	2062	2665	2062	1005	617	422	2044	1004	617	439	0	1	0	0	0	1	0	0	-1	1	1004	618	439	2061	0	0	0
	COLLEGEVILLE TWP P1	0050	11/4/2008 22:36	1266	Precinct Tabulator	119	1067	107	2	0	1176	1385	1176	560	374	236	1170	560	375	242	0	0	0	0	0	0	0	0	0	1	560	375	242	1177	0	1	0
	COLLEGEVILLE TWP P2	0055	11/4/2008 22:52	1233	Precinct Tabulator	891	1099	31	10	0	1140	2124	1140	523	470	100	1093	523	470	140	0	0	0	0	0	0	0	0	0	0	523	470	140	1133	0	0	0
	CROW LAKE TWP	0060	11/4/2008 23:09	188	Precinct Tabulator	26	156	9	0	0	165	214	165	63	63	38	164	63	63	39	0	0	0	0	0	0	0	0	0	0	63	63	39	165	0	0	0
	CROW RIVER TWP	0065	11/4/2008 23:09	183	Precinct Tabulator	20	155	7	0	0	162	203	162	46	66	49	161	46	66	50	0	0	0	0	0	0	0	0	0	0	46	66	50	162	0	0	0
	EDEN LAKE TWP	0070	11/4/2008 23:28	904	Precinct Tabulator	125	771	52	0	0	823	1029	823	412	222	185	819	412	222	189	0	0	0	0	0	0	0	0	0	0	412	222	189	823	0	0	0
	EDEN VALLEY	0075	11/4/2008 23:09	244	Precinct Tabulator	57	210	10	0	0	220	301	220	89	84	45	218	89	84	47	0	0	0	0	0	0	0	0	0	0	89	84	47	220	0	0	0
	ELROSA	0080	11/4/2008 23:28	118	Precinct Tabulator	18	113	2	0	0	115	136	115	57	32	26	115	57	32	26	0	0	0	0	0	0	0	0	0	0	57	32	26	115	0	0	0
	FAIR HAVEN TWP	0085	11/4/2008 23:28	908	Precinct Tabulator	148	782	52	1	0	835	1056	835	354	236	240	830	352	235	245	2	1	2	0	1	0	0	0	0	0	354	236	245	835	0	0	0
	FARMING TWP	0090	11/4/2008 22:18	562	Precinct Tabulator	61	487	17	0	0	504	623	504	274	105	122	501	274	105	125	0	0	0	0	0	0	0	0	0	0	274	105	125	504	0	0	0
	FREEPORT	0095	11/4/2008 22:52	382	Precinct Tabulator	62	330	17	0	0	347	444	347	178	85	79	342	171	77	84	7	8	7	0	8	0	0	0	0	0	178	85	84	347	0	0	0
	GETTY TWP	0100	11/5/2008 0:08	177	Precinct Tabulator	26	164	0	0	0	164	203	164	114	25	24	163	114	25	25	0	0	0	0	0	0	0	0	0	0	114	25	25	164	0	0	0
	GREENWALD	0105	11/4/2008 22:36	139	Precinct Tabulator	16	128	6	1	0	135	155	135	80	25	29	134	80	25	30	0	0	0	0	0	0	0	0	0	0	80	25	30	135	0	0	0
	GROVE TWP	0110	11/4/2008 22:52	272	Precinct Tabulator	25	238	16	0	0	254	297	254	153	32	67	252	153	32	69	0	0	0	0	0	0	0	0	0	0	153	32	69	254	0	0	0
	HOLDING TWP	0115	11/4/2008 22:36	683	Precinct Tabulator	98	612	22	0	0	634	781	634	298	170	155	623	300	169	164	0	1	0	0	1	0	0	0	2	0	300	170	164	634	0	0	0
	HOLDINGFORD	0120	11/5/2008 1:18	450	Precinct Tabulator	60	346	27	0	0	373	510	373	165	97	106	368	162	91	111	3	6	3	0	6	0	0	0	0	0	165	97	111	373	0	0	0
	KIMBALL	0125	11/4/2008 22:36	410	Precinct Tabulator	83	352	13	0	0	365	493	365	146	131	85	362	145	131	88	1	0	1	0	0	0	0	0	0	0	146	131	88	365	0	0	0
	KRAIN TWP	0130	11/5/2008 1:18	538	Precinct Tabulator	56	427	16	0	0	443	594	443	261	74	104	439	261	74	107	0	0	0	0	0	0	0	0	0	0	261	74	107	442	0	0	0
	LAKE GEORGE TWP	0135	11/4/2008 23:43	188	Precinct Tabulator	12	136	3	0	0	139	200	139	81	37	21	139	81	37	21	0	0	0	0	0	0	0	0	0	0	81	37	21	139	0	0	0
	LAKE HENRY	0137	11/4/2008 22:36	53	Precinct Tabulator	8	48	0	0	0	48	61	48	26	4	16	46	25	4	17	0	0	0	0	0	0	0	0	-1	0	25	4	17	46	0	0	0
	LAKE HENRY TWP	0140	11/4/2008 22:36	176	Precinct Tabulator	13	138	1	0	0	139	189	139	74	26	38	138	75	26	40	0	0	0	0	0	0	0	0	1	0	75	26	40	141	0	2	0
	LE SAUK TWP	0145	11/4/2008 23:43	1062	Precinct Tabulator	103	888	87	1	0	976	1165	976	513	289	164	966	513	289	174	0	0	0	0	0	0	0	0	0	0	513	289	174	976	0	0	0
	LUXEMBURG TWP	0150	11/4/2008 21:29	403	Precinct Tabulator	34	322	8	0	0	330	437	330	193	60	73	326	194	61	75	0	0	0	0	0	0	0	0	1	1	194	61	75	330	0	0	0
	LYNDEN TWP	0155	11/5/2008 1:18	1155	Precinct Tabulator	167	1026	66	0	0	1092	1322	1092	473	323	292	1088	473	323	296	0	0	0	0	0	0	0	0	0	0	473	323	296	1092	0	0	0
	MAINE PRAIRIE TWP	0160	11/5/2008 0:08	1107	Precinct Tabulator	124	938	49	0	0	987	1231	987	480	257	244	981	480	256	250	0	1	0	0	1	0	0	0	0	0	480	257	250	987	0	0	0
	MEIRE GROVE	0165	11/4/2008 22:52	94	Precinct Tabulator	13	75	1	0	0	76	107	76	48	15	13	76	48	15	13	0	0	0	0	0	0	0	0	0	0	48	15	13	76	0	0	0
	MELROSE	0170	11/5/2008 0:33	1496	Precinct Tabulator	259	1313	73	1	0	1387	1755	1387	674	402	292	1368	674	402	310	0	1	0	1	0	0	0	0	1	0	675	402	310	1387	0	0	0
	MELROSE TWP	0180	11/4/2008 21:50	414	Precinct Tabulator	43	352	24	0	0	376	457	376	196	102	75	373	196	102	78	0	0	0	0	0	0	0	0	0	0	196	102	78	376	0	0	0
	MILLWOOD TWP	0185	11/4/2008 23:09	561	Precinct Tabulator	66	500	31	0	0	531	627	531	322	99	107	528	322	99	111	0	0	0	0	0	0	0	0	0	0	322	99	111	532	0	1	0
	MUNSON TWP	0190	11/4/2008 23:43	931	Precinct Tabulator	76	757	70	0	0	827	1007	827	387	237	196	820	388	237	204	0	0	0	0	0	0	0	0	1	0	388	237	204	829	0	2	0
	NEW MUNICH	0195	11/4/2008 22:36	171	Precinct Tabulator	34	169	6	0	0	175	205	175	96	47	27	170	96	47	31	0	1	0	0	0	0	1	0	0	0	96	47	32	175	0	0	0
	NORTH FORK TWP	0200	11/4/2008 22:18	129	Precinct Tabulator	11	96	2	0	0	98	140	98	43	32	23	98	43	32	23	0	0	0	0	0	0	0	0	0	0	43	32	23	98	0	0	0
	OAK TWP	0205	11/4/2008 22:52	321	Precinct Tabulator	42	278	13	0	0	291	363	291	165	53	71	289	165	53	72	0	1	0	0	0	0	1	0	0	0	165	53	73	291	0	0	0
	PAYNESVILLE	0210	11/4/2008 22:36	1447	Precinct Tabulator	209	1089	127	2	0	1218	1656	1218	565	366	275	1206	565	366	286	1	0	0	0	1	0	0	0	0	1	565	367	286	1218	0	0	0
	PAYNESVILLE TWP	0215	11/4/2008 23:43	953	Precinct Tabulator	75	781	56	0	0	837	1028	837	407	238	188	833	407	238	192	0	0	0	0	0	0	0	0	0	0	407	238	192	837	0	0	0
	RAYMOND TWP	0225	11/4/2008 22:18	104	Precinct Tabulator	12	90	4	0	0	94	116	94	53	20	21	94	53	20	21	0	0	0	0	0	0	0	0	0	0	53	20	21	94	0	0	0
	RICHMOND	0230	11/4/2008 22:52	861	Precinct Tabulator	129	754	40	0	0	794	990	794	398	200	187	785	398	200	196	0	0	0	0	0	0	0	0	0	0	398	200	196	794	0	0	0
	ROCKVILLE P1	0235	11/4/2008 23:43	339	Precinct Tabulator	51	303	21	0	0	324	390	324	157	86	78	321	156	84	81	1	2	1	0	2	0	0	0	0	0	157	86	81	324	0	0	0
	ROCKVILLE P2	0237	11/4/2008 23:43	1233	Precinct Tabulator	197	1093	85	0	0	1178	1430	1178	613	301	252	1166	613	301	264	0	0	0	0	0	0	0	0	0	0	613	301	264	1178	0	0	0
	ROSCOE	0245	11/5/2008 1:18	72	Hand Count	4	53	0	0	0	53	76	53	26	9	15	50	20	4	18	6	5	6	0	5	0	0	0	0	0	26	9	18	53	0	0	0
	ST ANTHONY	0250	11/5/2008 1:18	52	Hand Count	6	38	1	0	0	39	58	39	19	7	11	37	19	7	13	0	0	0	0	0	0	0	0	0	0	19	7	13	39	0	0	0
	ST AUGUSTA	0255	11/5/2008 1:18	1912	Precinct Tabulator	304	1759	109	1	1	1870	2216	1870	1014	415	428	1857	1013	414	440	1	1	0	1	1	0	0	0	0	0	1014	415	440	1869	0	0	0
	ST CLOUD W1 P1	0260	11/4/2008 23:28	2526	Precinct Tabulator	703	1598	2	0	0	1600	3229	1600	614	727	173	1514	614	727	259	0	0	0	0	0	0	0	0	0	0	614	727	259	1600	0	0	0
	ST CLOUD W1 P2	0265	11/5/2008 2:33	1879	Precinct Tabulator	749	1435	37	2	0	1474	2628	1474	531	696	206	1433	527	694	245	0	0	0	0	0	0	0	0	-4	-2	527	694	245	1466	0	0	0
	ST CLOUD W1 P3	0270	11/5/2008 2:33	1040	Precinct Tabulator	419	825	36	2	0	863	1459	863	282	430	132	844	282	430	151	0	0	0	0	0	0	0	0	0	0	282	430	151	863	0	0	0
	ST CLOUD W1 P4	0275	11/4/2008 22:18	779	Precinct Tabulator	193	613	48	0	0	661	972	661	261	264	129	654	261	264	136	0	0	0	0	0	0	0	0	0	0	261	264	136	661	0	0	0
	ST CLOUD W1 P5	0280	11/5/2008 2:33	1049	Precinct Tabulator	230	858	63	1	0	922	1279	922	290	428	188	906	290	427	204	0	0	0	0	0	0	0	0	0	-1	290	427	204	921	0	0	0
	ST CLOUD W1 P6	0285	11/4/2008 21:29	270	Precinct Tabulator	60	172	20	0	0	192	330	192	63	80	40	183	62	80	49	1	0	1	0	0	0	0	0	0	0	63	80	49	192	0	0	0
	ST CLOUD W1 P7	0290	11/4/2008 22:36	1025	Precinct Tabulator	276	697	46	2	0	745	1301	745	240	393	95	728	240	393	112	0	0	0	0	0	0	0	0	0	0	240	393	112	745	0	0	0
	ST CLOUD W1 P8	0295	11/4/2008 23:09	1138	Precinct Tabulator	165	906	110	2	0	1018	1303	1018	494	355	160	1009	492	354	169	2	1	2	0	1	0	0	0	0	0	494	355	169	1018	0	0	0
	ST CLOUD W2 P9	0300	11/5/2008 0:08	1456	Precinct Tabulator	255	1156	122	3	0	1281	1711	1281	513	553	205	1271	513	553	215	0	0	0	0	0	0	0	0	0	0	513	553	215	1281	0	0	0
	ST CLOUD W3 P1	0305	11/5/2008 0:33	1298	Precinct Tabulator	172	1155	110	1	0	1259	1470	1266	605	387	247	1239	604	384	265	1	0	0	0	0	0	1	0	-1	-3	604	384	266	1254	0	0	0
	ST CLOUD W3 P2	0307	11/4/2008 23:28	1438	Precinct Tabulator	419	1313	62	0	1	1376	1857	1376	555	519	275	1349	555	519	302	0	0	0	0	0	0	0	0	0	0	555	519	302	1376	0	0	0
	ST CLOUD W3 P3	0310	11/5/2008 2:33	1637	Precinct Tabulator	300	1520	91	0	0	1611	1937	1611	758	490	345	1593	758	490	363	0	0	0	0	0	0	0	0	0	0	758	490	363	1611	0	0	0
	ST CLOUD W3 P4	0312	11/4/2008 23:09	1069	Precinct Tabulator	269	884	98	2	0	984	1338	984	397	402	175	974	397	403	183	0	1	0	0	0	1	0	0	0	2	397	404	183	984	0	0	0
	ST CLOUD W3 P5	0315	11/5/2008 2:33	1143	Precinct Tabulator	216	942	78	0	0	1020	1359	1020	424	386	196	1006	424	386	210	0	0	0	0	0	0	0	0	0	0	424	386	210	1020	0	0	0
	ST CLOUD W3 P6	0317	11/4/2008 21:50	212	Precinct Tabulator	47	213	26	0	0	239	259	239	101	93	43	237	101	93	45	0	0	0	0	0	0	0	0	0	0	101	93	45	239	0	0	0
	ST CLOUD W3 P7	0320	11/4/2008 23:43	1479	Precinct Tabulator	335	1207	112	1	0	1320	1814	1320	525	568	212	1305	525	568	227	0	0	0	0	0	0	0	0	0	0	525	568	227	1320	0	0	0
	ST CLOUD W3 P8	0322	11/4/2008 22:18	1022	Precinct Tabulator	158	880	77	1	0	958	1180	958	406	365	177	948	405	363	187	2	2	2	0	2	0	0	0	1	0	407	365	187	959	0	1	0
	ST CLOUD W3 P9	0325	11/5/2008 2:33	899	Precinct Tabulator	210	788	50	0	0	838	1109	838	323	337	171	831	323	337	178	0	0	0	0	0	0	0	0	0	0	323	337	178	838	0	0	0
	ST CLOUD W4 P1	0330	11/5/2008 1:18	1093	Precinct Tabulator	227	879	100	2	0	981	1320	981	375	387	205	967	374	386	216	2	3	2	0	1	2	0	0	1	2	376	389	216	981	0	0	0
	ST CLOUD W4 P2	0335	11/4/2008 22:36	567	Precinct Tabulator	103	479	24	0	0	503	670	503	200	204	92	496	200	204	99	0	0	0	0	0	0	0	0	0	0	200	204	99	503	0	0	0
	ST CLOUD W4 P3	0340	11/4/2008 23:43	594	Precinct Tabulator	170	551	29	2	0	582	764	582	204	241	130	575	197	233	137	7	8	7	0	7	1	0	0	0	0	204	241	137	582	0	0	0
	ST CLOUD W4 P4	0345	11/4/2008 21:50	572	Precinct Tabulator	128	451	21	0	0	472	700	472	163	228	77	468	160	227	81	3	1	3	0	0	1	0	0	0	0	163	228	81	472	0	0	0
	ST CLOUD W4 P5	0350	11/5/2008 0:08	596	Precinct Tabulator	124	510	51	1	0	562	720	562	232	202	124	558	231	202	128	1	0	1	0	0	0	0	0	0	0	232	202	128	562	0	0	0
	ST CLOUD W4 P6	0355	11/5/2008 2:33	1773	Precinct Tabulator	564	1435	89	2	0	1526	2337	1526	539	684	280	1503	539	684	301	1	1	0	0	1	0	1	0	0	1	539	685	302	1526	0	0	0
	ST CLOUD W4 P7	0360	11/4/2008 22:36	1034	Precinct Tabulator	78	829	110	4	0	943	1112	943	445	319	170	934	445	319	179	0	0	0	0	0	0	0	0	0	0	445	319	179	943	0	0	0
	ST CLOUD W4 P8	0365	11/5/2008 0:33	1880	Precinct Tabulator	298	1669	148	3	3	1823	2178	1823	943	558	305	1806	942	557	322	1	1	1	0	0	1	0	0	0	0	943	558	322	1823	0	0	0
	ST CLOUD W4 P9	0370	11/5/2008 1:18	1950	Precinct Tabulator	349	1705	157	5	0	1867	2299	1867	903	580	362	1845	904	581	384	0	0	0	0	0	0	0	0	1	1	904	581	384	1869	0	2	0
	ST JOSEPH P1	0380	11/5/2008 0:33	1798	Precinct Tabulator	1156	1662	43	1	0	1706	2954	1706	687	692	249	1628	687	692	326	1	0	1	0	0	0	0	0	1	0	688	692	326	1706	0	0	0
	ST JOSEPH P2	0385	11/5/2008 1:18	2068	Precinct Tabulator	2068	1963	88	3	0	2054	4136	2054	875	713	439	2027	876	713	465	0	0	0	0	0	0	0	0	1	0	876	713	465	2054	0	0	0
	ST JOSEPH TWP	0390	11/4/2008 22:52	1056	Precinct Tabulator	141	910	45	3	0	958	1197	958	444	318	180	942	444	318	195	0	0	0	0	0	0	0	0	0	0	444	318	195	957	0	0	0
	ST MARTIN	0399	11/5/2008 2:33	159	Precinct Tabulator	30	149	1	0	0	150	189	150	89	28	30	147	86	25	32	4	3	4	0	3	0	0	0	1	0	90	28	32	150	0	0	0
	ST MARTIN TWP	0400	11/5/2008 2:33	251	Precinct Tabulator	28	221	7	0	0	228	279	228	137	48	41	226	135	48	41	2	0	2	0	0	0	0	0	0	0	137	48	41	226	0	0	0
	ST ROSA	0404	11/4/2008 23:09	51	Precinct Tabulator	2	43	1	0	0	44	53	44	21	15	9	45	21	15	9	0	0	0	0	0	0	0	0	0	0	21	15	9	45	1	1	0
	ST STEPHEN	0405	11/5/2008 0:08	504	Precinct Tabulator	81	473	14	0	0	487	585	487	265	111	110	486	265	111	111	0	0	0	0	0	0	0	0	0	0	265	111	111	487	0	0	0
	ST WENDEL TWP P-1	0410	11/5/2008 1:18	573	Precinct Tabulator	65	518	26	0	0	544	638	544	237	163	137	537	237	163	137	0	0	0	0	0	0	0	0	0	0	237	163	137	537	0	0	0
	ST WENDEL TWP P-2	0411	11/5/2008 1:18	892	Precinct Tabulator	84	767	61	1	0	829	976	829	399	246	169	814	350	202	176	49	45	49	1	43	0	1	0	1	-1	400	245	177	822	0	0	0
	SARTELL P-5	0415	11/4/2008 23:28	1209	Precinct Tabulator	196	996	85	3	0	1084	1405	1084	489	361	227	1077	487	361	234	1	0	1	0	0	0	0	0	-1	0	488	361	234	1083	0	0	0
	SARTELL P-1	0416	11/4/2008 22:52	1310	Precinct Tabulator	461	1344	59	0	0	1403	1771	1403	654	449	278	1381	654	449	395	0	0	0	0	0	0	0	0	0	0	654	449	395	1498	0	95	0
	SARTELL P-6	0417	11/4/2008 23:09	844	Precinct Tabulator	134	757	63	1	0	821	978	821	424	251	142	817	424	251	146	0	0	0	0	0	0	0	0	0	0	424	251	146	821	0	0	0
	SARTELL P-3	0418	11/5/2008 3:13	1309	Precinct Tabulator	187	1135	90	0	0	1225	1496	1225	575	420	223	1218	575	420	230	0	0	0	0	0	0	0	0	0	0	575	420	230	1225	0	0	0
	SARTELL P-4	0419	11/5/2008 2:33	2085	Precinct Tabulator	742	2120	146	0	0	2266	2827	2266	1143	672	433	2248	1143	672	451	0	0	0	0	0	0	0	0	0	0	1143	672	451	2266	0	0	0
	SAUK CENTRE	0420	11/4/2008 23:28	2318	Precinct Tabulator	364	1870	185	0	0	2055	2682	2055	1074	601	353	2028	1074	601	379	0	1	0	1	0	0	0	0	1	0	1075	601	379	2055	0	0	0
	SAUK CENTRE TWP	0430	11/4/2008 23:09	626	Precinct Tabulator	57	516	30	0	0	546	683	546	323	116	105	544	323	116	107	0	0	0	0	0	0	0	0	0	0	323	116	107	546	0	0	0
	SPRING HILL	0434	11/4/2008 22:36	50	Precinct Tabulator	6	38	1	0	0	39	56	39	19	6	14	39	19	6	14	0	0	0	0	0	0	0	0	0	0	19	6	14	39	0	0	0
	SPRING HILL TWP	0435	11/4/2008 22:36	199	Precinct Tabulator	15	159	4	0	0	163	214	163	80	31	52	163	80	31	52	0	0	0	0	0	0	0	0	0	0	80	31	52	163	0	0	0
	WAITE PARK P1	0440	11/4/2008 22:52	1197	Precinct Tabulator	257	967	92	1	1	1061	1454	1061	410	398	239	1047	410	399	252	0	0	0	0	0	0	0	0	0	1	410	399	252	1061	0	0	0
	WAITE PARK P2	0441	11/4/2008 23:43	2115	Precinct Tabulator	583	1685	105	2	0	1790	2698	1790	695	745	329	1769	678	728	351	16	17	16	0	16	1	0	0	-1	0	694	745	351	1790	0	0	0
	WAITE PARK P3	0442	11/4/2008 22:52	410	Precinct Tabulator	22	331	50	0	0	381	432	381	185	121	73	379	183	121	75	2	0	1	1	0	0	0	0	0	0	185	121	75	381	0	0	0
	WAITE PARK P4	0443	11/5/2008 0:43	0	Precinct Tabulator	0	0	0	0	0	0	0	0	0	0	0	0	0	0	0	0	0	0	0	0	0	0	0	0	0	0	0	0	0	0	0	0
	WAKEFIELD TWP	0445	11/5/2008 0:33	1823	Precinct Tabulator	167	1552	127	2	0	1681	1990	1681	865	441	367	1673	865	441	379	1	0	0	1	0	0	0	0	1	0	866	441	379	1686	0	5	0
	ZION TWP P-1	0450	11/4/2008 22:52	125	Precinct Tabulator	14	48	1	1	0	50	139	50	53	28	26	107	53	28	26	0	0	0	0	0	0	0	0	0	0	53	28	26	107	57	57	0
	ZION TWP P-2	0455	11/4/2008 22:52	56	Precinct Tabulator	5	50	1	0	0	51	51	51	22	14	14	50	16	14	14	6	0	6	0	0	0	0	0	0	0	22	14	14	50	0	0	0
	TOTAL	102		87249		19283	73846	5106	76	7	79028	106532	79035	36219	26155	15691	78065	36097	26052	16753	128	113	121	6	97	12	1	4	5	6	36224	26161	16758	79143	58	167	0
STEELE	AURORA TWP.	0005	11/4/2008 20:56	362	Precinct Tabulator	30	307	10	0	0	317	392	317	146	94	75	315	146	94	77	0	0	0	0	0	0	0	0	0	0	146	94	77	317	0	0	0
	BERLIN TWP.	0010	11/4/2008 21:39	279	Precinct Tabulator	42	271	8	1	0	280	321	280	114	97	65	276	114	96	68	0	0	0	0	0	0	0	0	0	-1	114	96	68	278	0	0	0
	BLOOMING PRAIRIE	0015	11/4/2008 22:18	1196	Precinct Tabulator	175	989	79	0	0	1068	1371	1068	360	465	226	1051	360	464	243	0	1	0	0	1	0	0	0	0	0	360	465	243	1068	0	0	0
	BLOOMING PRAIRIE TWP.	0020	11/4/2008 21:16	315	Precinct Tabulator	33	277	13	0	0	290	348	290	132	95	59	286	132	95	63	0	0	0	0	0	0	0	0	0	0	132	95	63	290	0	0	0
	CLINTON FALLS TWP.	0025	11/4/2008 20:56	261	Precinct Tabulator	26	233	19	0	0	252	287	252	127	61	63	251	127	61	64	0	0	0	0	0	0	0	0	0	0	127	61	64	252	0	0	0
	DEERFIELD TWP.	0030	11/4/2008 21:16	350	Precinct Tabulator	30	294	18	0	0	312	380	312	140	83	85	308	140	83	89	0	0	0	0	0	0	0	0	0	0	140	83	89	312	0	0	0
	ELLENDALE	0035	11/4/2008 21:16	388	Precinct Tabulator	83	350	37	0	0	387	471	387	168	131	83	382	168	131	88	0	0	0	0	0	0	0	0	0	0	168	131	88	387	0	0	0
	HAVANA TWP.	0040	11/4/2008 21:29	389	Precinct Tabulator	34	333	32	1	0	366	423	366	185	87	89	361	185	87	94	0	0	0	0	0	0	0	0	0	0	185	87	94	366	0	0	0
	LEMOND TWP.	0045	11/4/2008 21:16	312	Precinct Tabulator	37	283	11	0	0	294	349	294	147	78	66	291	146	78	69	1	0	1	0	0	0	0	0	0	0	147	78	69	294	0	0	0
	MEDFORD	0050	11/4/2008 21:29	675	Precinct Tabulator	128	620	29	0	0	649	803	649	272	211	155	638	273	211	165	0	0	0	0	0	0	0	0	1	0	273	211	165	649	0	0	0
	MEDFORD TWP.	0055	11/4/2008 20:56	357	Precinct Tabulator	79	332	14	0	0	346	436	346	147	108	87	342	147	108	91	0	0	0	0	0	0	0	0	0	0	147	108	91	346	0	0	0
	MERIDEN TWP.	0060	11/4/2008 20:56	386	Precinct Tabulator	18	333	18	0	0	351	404	351	155	101	87	343	155	101	95	0	0	0	0	0	0	0	0	0	0	155	101	95	351	0	0	0
	MERTON TWP.	0065	11/4/2008 20:56	225	Precinct Tabulator	27	220	7	0	0	227	252	227	87	53	82	222	87	53	86	0	1	0	0	0	0	1	0	0	0	87	53	87	227	0	0	0
	OWATONNA W-1 P-1	0070	11/4/2008 21:50	1344	Precinct Tabulator	246	1109	127	0	0	1236	1590	1236	517	467	238	1222	517	467	252	0	0	0	0	0	0	0	0	0	0	517	467	252	1236	0	0	0
	OWATONNA W-1 P-2	0075	11/4/2008 22:03	1949	Precinct Tabulator	249	1705	131	3	0	1839	2198	1839	848	590	389	1827	849	590	404	0	1	0	0	0	0	0	1	1	0	849	590	405	1844	0	5	0
	OWATONNA W-2 P-1	0085	11/4/2008 22:03	1162	Precinct Tabulator	166	958	76	0	0	1034	1328	1034	423	372	228	1023	422	369	238	1	4	1	0	4	0	0	0	0	1	423	373	238	1034	0	0	0
	OWATONNA W-2 P-2	0090	11/4/2008 21:50	1876	Precinct Tabulator	190	1544	220	0	0	1764	2066	1764	920	503	328	1751	920	503	341	0	0	0	0	0	0	0	0	0	0	920	503	341	1764	0	0	0
	OWATONNA W-3 P-1	0100	11/4/2008 21:39	909	Precinct Tabulator	285	754	45	0	0	799	1194	799	259	357	173	789	259	357	183	0	0	0	0	0	0	0	0	0	0	259	357	183	799	0	0	0
	OWATONNA W-3 P-2	0105	11/4/2008 21:16	1096	Precinct Tabulator	158	855	108	0	0	963	1254	963	404	333	216	953	404	333	226	0	0	0	0	0	0	0	0	0	0	404	333	226	963	0	0	0
	OWATONNA W-4 P-1	0115	11/4/2008 20:56	1356	Precinct Tabulator	209	1162	102	1	0	1265	1565	1265	550	425	281	1256	550	425	290	0	0	0	0	0	0	0	0	0	0	550	425	290	1265	0	0	0
	OWATONNA W-4 P-2	0120	11/4/2008 21:50	1761	Precinct Tabulator	183	1281	306	0	0	1587	1944	1587	675	556	329	1560	676	556	355	0	0	0	0	0	0	0	0	1	0	676	556	355	1587	0	0	0
	OWATONNA W-5 P-1	0130	11/4/2008 22:18	1506	Precinct Tabulator	302	1231	152	0	0	1383	1808	1383	654	433	280	1367	654	432	296	0	1	0	0	1	0	0	0	0	0	654	433	296	1383	0	0	0
	OWATONNA W-5 P-2	0135	11/4/2008 21:39	1720	Precinct Tabulator	253	1528	101	0	0	1629	1973	1629	742	526	355	1623	742	524	361	0	2	0	0	1	1	0	0	0	0	742	526	361	1629	0	0	0
	OWATONNA TWP.	0145	11/4/2008 21:16	441	Precinct Tabulator	32	366	30	0	0	396	473	396	183	99	109	391	183	99	114	0	0	0	0	0	0	0	0	0	0	183	99	114	396	0	0	0
	SOMERSET TWP.	0150	11/4/2008 20:56	493	Precinct Tabulator	60	438	25	0	0	463	553	463	184	145	130	459	184	145	134	0	0	0	0	0	0	0	0	0	0	184	145	134	463	0	0	0
	SUMMIT TWP.	0155	11/4/2008 20:56	289	Precinct Tabulator	29	247	16	0	0	263	318	263	105	82	74	261	105	82	76	0	0	0	0	0	0	0	0	0	0	105	82	76	263	0	0	0
	TOTAL	26		21397		3104	18020	1734	6	0	19760	24501	19760	8644	6552	4352	19548	8645	6544	4562	2	10	2	0	7	1	1	1	3	0	8647	6552	4564	19763	0	5	0
STEVENS	ALBERTA	0005	11/4/2008 23:09	71	Precinct Tabulator	9	60	1	0	0	61	80	61	30	22	9	61	30	22	9	0	0	0	0	0	0	0	0	0	0	30	22	9	61	0	0	0
	BAKER TWP.	0010	11/4/2008 21:29	87	Precinct Tabulator	6	69	11	0	0	80	93	80	49	23	8	80	49	23	8	0	0	0	0	0	0	0	0	0	0	49	23	8	80	0	0	0
	CHOKIO	0015	11/4/2008 23:28	300	Precinct Tabulator	24	234	17	0	0	251	324	251	116	90	39	245	116	90	44	1	0	0	1	0	0	0	0	1	0	117	90	44	251	0	0	0
	DARNEN TWP.	0020	11/5/2008 0:28	168	Precinct Tabulator	19	145	4	0	0	149	187	149	89	32	28	149	88	32	28	1	0	1	0	0	0	0	0	0	0	89	32	28	149	0	0	0
	DONNELLY	0025	11/4/2008 23:28	177	Precinct Tabulator	25	148	10	0	0	158	202	158	73	49	35	157	73	49	36	0	0	0	0	0	0	0	0	0	0	73	49	36	158	0	0	0
	DONNELLY TWP.	0030	11/4/2008 23:09	76	Precinct Tabulator	4	59	9	0	0	68	80	68	33	25	9	67	33	25	10	0	0	0	0	0	0	0	0	0	0	33	25	10	68	0	0	0
	ELDORADO TWP.	0035	11/4/2008 21:50	71	Precinct Tabulator	2	57	3	0	0	60	73	60	27	18	14	59	27	18	15	0	0	0	0	0	0	0	0	0	0	27	18	15	60	0	0	0
	EVERGLADE TWP.	0040	11/4/2008 22:36	70	Precinct Tabulator	4	60	2	0	0	62	74	62	27	21	14	62	27	21	14	0	0	0	0	0	0	0	0	0	0	27	21	14	62	0	0	0
	FRAMNAS TWP.	0045	11/4/2008 22:36	209	Precinct Tabulator	25	172	18	0	0	190	234	190	94	62	31	187	94	62	37	0	1	0	0	0	1	0	0	0	1	94	63	37	194	0	4	0
	HANCOCK	0050	11/4/2008 23:38	377	Precinct Tabulator	82	346	17	0	0	363	459	363	171	134	55	360	171	134	58	0	0	0	0	0	0	0	0	0	0	171	134	58	363	0	0	0
	HODGES TWP.	0055	11/4/2008 23:33	165	Precinct Tabulator	27	142	18	0	0	160	192	160	117	26	17	160	116	26	17	1	0	1	0	0	0	0	0	0	0	117	26	17	160	0	0	0
	HORTON TWP.	0060	11/4/2008 23:28	114	Precinct Tabulator	18	103	7	0	0	110	132	110	97	3	10	110	97	3	10	0	0	0	0	0	0	0	0	0	0	97	3	10	110	0	0	0
	MOORE TWP.	0065	11/4/2008 23:28	147	Precinct Tabulator	26	124	8	0	0	132	173	132	107	11	13	131	107	11	14	0	0	0	0	0	0	0	0	0	0	107	11	14	132	0	0	0
	MORRIS W-1 P-A	0072	11/4/2008 23:38	511	Precinct Tabulator	95	392	26	0	0	418	606	418	129	207	76	412	129	208	82	0	0	0	0	0	0	0	0	0	1	129	208	82	419	0	1	0
	MORRIS W-1 P-B	0073	11/5/2008 0:13	639	Precinct Tabulator	120	471	63	0	0	534	759	534	225	237	65	527	225	237	72	0	0	0	0	0	0	0	0	0	0	225	237	72	534	0	0	0
	MORRIS W-2 P-A	0075	11/4/2008 21:50	660	Precinct Tabulator	213	569	27	0	0	596	873	596	193	320	79	592	193	320	83	0	0	0	0	0	0	0	0	0	0	193	320	83	596	0	0	0
	MORRIS W-2 P-B	0076	11/4/2008 23:09	818	Precinct Tabulator	152	484	18	0	0	502	970	502	133	295	68	496	133	295	74	0	0	0	0	0	0	0	0	0	0	133	295	74	502	0	0	0
	MORRIS W-3 P-A	0080	11/5/2008 0:28	686	Precinct Tabulator	147	582	36	0	0	618	833	618	214	316	84	614	214	316	87	1	0	0	0	0	0	1	0	0	0	214	316	88	618	0	0	0
	MORRIS W-3 P-B	0081	11/4/2008 22:52	503	Precinct Tabulator	53	390	42	0	0	432	556	432	214	158	56	428	213	157	60	1	1	1	0	1	0	0	0	0	0	214	158	60	432	0	0	0
	MORRIS TWP.	0085	11/4/2008 22:18	251	Precinct Tabulator	27	207	18	0	0	225	278	225	139	49	36	224	139	49	37	0	1	0	1	0	0	0	0	1	0	140	49	37	226	0	1	0
	PEPPERTON TWP.	0090	11/4/2008 23:09	100	Precinct Tabulator	14	80	7	0	0	87	114	87	42	23	21	86	42	23	22	0	0	0	0	0	0	0	0	0	0	42	23	22	87	0	0	0
	RENDSVILLE TWP.	0095	11/4/2008 22:03	100	Precinct Tabulator	7	85	7	0	0	92	107	92	50	29	13	92	50	29	13	0	0	0	0	0	0	0	0	0	0	50	29	13	92	0	0	0
	SCOTT TOWNSHIP	0100	11/4/2008 23:43	89	Precinct Tabulator	8	69	2	0	0	71	97	71	24	32	15	71	24	32	15	0	0	0	0	0	0	0	0	0	0	24	32	15	71	0	0	0
	STEVENS TWP.	0105	11/4/2008 22:18	54	Precinct Tabulator	3	43	0	0	0	43	48	43	17	14	12	43	17	14	12	0	0	0	0	0	0	0	0	0	0	17	14	12	43	0	0	0
	SWAN LAKE TWP.	0110	11/4/2008 23:33	155	Precinct Tabulator	14	140	9	0	0	149	169	149	95	36	18	149	94	35	19	1	2	1	0	0	2	0	0	1	0	95	37	19	151	0	2	0
	SYNNES TWP.	0115	11/5/2008 0:03	49	Precinct Tabulator	7	44	4	0	0	48	56	48	19	15	12	46	19	15	14	0	0	0	0	0	0	0	0	0	0	19	15	14	48	0	0	0
	TOTAL	26		6647		1131	5275	384	0	0	5659	7778	5659	2524	2247	837	5608	2520	2246	890	6	5	4	2	0	4	0	1	3	2	2526	2250	891	5667	0	8	0
SWIFT	APPLETON P-1	0005	11/4/2008 22:18	478	Precinct Tabulator	79	395	66	0	0	461	557	461	133	227	95	455	133	228	100	0	0	0	0	0	0	0	0	0	1	133	228	100	461	0	0	0
	APPLETON P-2	0007	11/4/2008 22:36	316	Precinct Tabulator	74	290	14	0	0	304	390	304	80	159	63	302	81	158	64	1	0	0	0	0	1	0	0	1	1	81	159	64	304	0	0	0
	APPLETON TWP.	0010	11/4/2008 20:49	131	Precinct Tabulator	11	118	0	0	0	118	142	118	44	46	26	116	44	46	28	0	0	0	0	0	0	0	0	0	0	44	46	28	118	0	0	0
	BENSON W-1	0015	11/4/2008 22:36	923	Precinct Tabulator	176	745	92	0	0	837	1099	837	310	356	164	830	310	357	170	0	0	0	0	0	0	0	0	0	1	310	357	170	837	0	0	0
	BENSON W-2	0020	11/4/2008 22:36	951	Precinct Tabulator	129	757	77	0	0	834	1080	834	304	356	163	823	305	356	174	0	0	0	0	0	0	0	0	1	0	305	356	174	835	0	1	0
	BENSON TWP.	0025	11/4/2008 22:18	205	Precinct Tabulator	13	151	19	0	0	170	218	170	69	74	25	168	69	74	27	0	0	0	0	0	0	0	0	0	0	69	74	27	170	0	0	0
	CAMP LAKE TWP.	0030	11/4/2008 21:03	155	Precinct Tabulator	16	145	0	0	0	145	171	145	25	77	42	144	25	77	43	0	0	0	0	0	0	0	0	0	0	25	77	43	145	0	0	0
	CASHEL TWP.	0035	11/4/2008 20:33	85	Precinct Tabulator	5	70	0	0	0	70	90	70	33	29	8	70	33	29	8	0	0	0	0	0	0	0	0	0	0	33	29	8	70	0	0	0
	CLONTARF	0040	11/4/2008 20:41	89	Precinct Tabulator	6	84	0	0	0	84	95	84	28	39	16	83	28	39	17	0	0	0	0	0	0	0	0	0	0	28	39	17	84	0	0	0
	CLONTARF TWP.	0045	11/4/2008 20:56	55	Precinct Tabulator	6	49	0	0	0	49	61	49	17	21	11	49	17	21	11	0	0	0	0	0	0	0	0	0	0	17	21	11	49	0	0	0
	DANVERS	0050	11/4/2008 20:56	57	Precinct Tabulator	10	62	0	0	0	62	67	62	18	31	13	62	18	31	13	0	0	0	0	0	0	0	0	0	0	18	31	13	62	0	0	0
	DEGRAFF	0055	11/4/2008 21:50	73	Precinct Tabulator	7	61	3	0	0	64	80	64	17	32	15	64	17	32	15	0	0	0	0	0	0	0	0	0	0	17	32	15	64	0	0	0
	DUBLIN TWP.	0060	11/4/2008 21:29	102	Precinct Tabulator	9	73	9	0	0	82	111	82	41	31	10	82	41	31	10	0	0	0	0	0	0	0	0	0	0	41	31	10	82	0	0	0
	EDISON TWP.	0065	11/4/2008 21:16	75	Precinct Tabulator	4	63	0	0	0	63	79	63	14	32	17	63	14	32	17	0	0	0	0	0	0	0	0	0	0	14	32	17	63	0	0	0
	FAIRFIELD TWP.	0070	11/4/2008 22:52	75	Precinct Tabulator	9	71	0	0	0	71	84	71	27	20	23	70	27	20	24	0	0	0	0	0	0	0	0	0	0	27	20	24	71	0	0	0
	HAYES TWP.	0075	11/4/2008 22:18	128	Precinct Tabulator	4	109	0	0	0	109	132	109	41	40	27	108	41	40	28	0	0	0	0	0	0	0	0	0	0	41	40	28	109	0	0	0
	HEGBERT TWP.	0080	11/4/2008 21:39	69	Precinct Tabulator	2	58	0	0	0	58	71	58	21	24	13	58	21	24	13	0	0	0	0	0	0	0	0	0	0	21	24	13	58	0	0	0
	HOLLOWAY	0085	11/4/2008 21:50	66	Precinct Tabulator	3	51	0	0	0	51	69	51	13	29	8	50	13	29	9	0	0	0	0	0	0	0	0	0	0	13	29	9	51	0	0	0
	KERKHOVEN	0090	11/4/2008 22:03	445	Precinct Tabulator	59	378	32	0	0	410	504	410	205	139	64	408	205	139	66	0	0	0	0	0	0	0	0	0	0	205	139	66	410	0	0	0
	KERKHOVEN TWP.	0095	11/4/2008 22:52	179	Precinct Tabulator	6	149	0	0	0	149	185	149	50	59	36	145	50	59	40	0	0	0	0	0	0	0	0	0	0	50	59	40	149	0	0	0
	KILDARE TWP.	0100	11/4/2008 22:03	85	Precinct Tabulator	3	71	4	0	0	75	88	75	28	37	10	75	28	37	10	0	0	0	0	0	0	0	0	0	0	28	37	10	75	0	0	0
	MARYSLAND TWP.	0105	11/4/2008 21:39	56	Precinct Tabulator	0	43	0	0	0	43	56	43	11	16	16	43	11	16	16	0	0	0	0	0	0	0	0	0	0	11	16	16	43	0	0	0
	MOYER TWP.	0110	11/4/2008 21:39	59	Precinct Tabulator	3	52	0	0	0	52	62	52	7	33	12	52	8	33	13	0	0	0	0	0	0	0	0	1	0	8	33	13	54	0	2	0
	MURDOCK	0115	11/4/2008 21:29	139	Precinct Tabulator	41	146	9	0	0	155	180	155	42	81	29	152	42	82	34	0	0	0	0	0	0	0	0	0	1	42	82	34	158	0	3	0
	PILLSBURY TWP.	0120	11/4/2008 21:50	161	Precinct Tabulator	13	144	8	0	0	152	174	152	90	39	21	150	90	39	23	0	0	0	0	0	0	0	0	0	0	90	39	23	152	0	0	0
	SHIBLE TWP.	0125	11/4/2008 22:36	70	Precinct Tabulator	3	66	0	0	0	66	73	66	27	23	16	66	27	23	16	0	0	0	0	0	0	0	0	0	0	27	23	16	66	0	0	0
	SIX MILE GROVE TWP.	0130	11/4/2008 22:52	101	Precinct Tabulator	12	93	0	0	0	93	113	93	26	49	17	92	26	49	18	0	0	0	0	0	0	0	0	0	0	26	49	18	93	0	0	0
	SWENODA TWP.	0135	11/4/2008 22:52	76	Precinct Tabulator	6	72	0	0	0	72	82	72	25	25	22	72	25	25	22	0	0	0	0	0	0	0	0	0	0	25	25	22	72	0	0	0
	TARA TWP.	0140	11/4/2008 21:16	56	Precinct Tabulator	2	54	0	0	0	54	58	54	14	27	12	53	13	27	12	0	0	0	0	0	0	0	0	-1	0	13	27	12	52	0	0	0
	TORNING TWP.	0145	11/4/2008 22:18	243	Precinct Tabulator	27	208	20	0	0	228	270	228	91	85	51	227	90	85	52	0	0	0	0	0	0	0	0	-1	0	90	85	52	227	0	0	0
	WEST BANK TWP.	0150	11/4/2008 21:16	107	Precinct Tabulator	6	87	6	0	0	93	113	93	27	55	11	93	27	55	11	0	0	0	0	0	0	0	0	0	0	27	55	11	93	0	0	0
	TOTAL	31		5810		744	4915	359	0	0	5274	6554	5274	1878	2291	1056	5225	1879	2293	1104	1	0	0	0	0	1	0	0	1	3	1879	2294	1104	5277	0	6	0
TODD	BARTLETT TWP	0005	11/4/2008 21:50	234		28	198	7	0	0	205	262	205	107	60	36	203	107	60	38	0	0	0	0	0	0	0	0	0	0	107	60	38	205	0	0	0
	BERTHA	0010	11/5/2008 0:03	285		34	229	7	0	0	236	319	236	114	80	38	232	114	80	42	0	0	0	0	0	0	0	0	0	0	114	80	42	236	0	0	0
	BERTHA TWP	0015	11/5/2008 0:18	223		33	193	12	0	0	205	256	205	92	65	47	204	91	64	48	1	1	1	0	0	1	0	0	0	0	92	65	48	205	0	0	0
	BIRCHDALE TWP	0020	11/4/2008 22:36	539		62	445	45	1	0	491	601	491	231	158	94	483	231	158	102	0	0	0	0	0	0	0	0	0	0	231	158	102	491	0	0	0
	BROWERVILLE	0025	11/4/2008 23:09	444		57	332	24	0	0	356	501	356	134	149	65	348	134	148	73	0	1	0	0	1	0	0	0	0	0	134	149	73	356	0	0	0
	BRUCE TWP	0030	11/4/2008 21:29	325		37	275	18	0	0	293	362	293	119	117	56	292	119	116	57	0	1	0	0	0	1	0	0	0	0	119	117	57	293	0	0	0
	BURLEENE TWP	0035	11/4/2008 23:28	224		21	189	9	0	0	198	245	198	69	86	42	197	69	84	43	0	2	0	0	2	0	0	0	0	0	69	86	43	198	0	0	0
	BURNHAMVILLE TWP	0040	11/4/2008 22:52	480		48	382	28	0	0	410	528	410	173	128	103	404	172	127	109	1	1	1	0	0	1	0	0	0	0	173	128	109	410	0	0	0
	BURTRUM	0045	11/4/2008 23:09	79		10	65	4	0	0	69	89	69	22	23	22	67	21	23	23	2	0	1	0	0	1	0	0	0	1	22	24	23	69	0	0	0
	CLARISSA	0050	11/4/2008 23:53	410		57	318	42	0	0	360	467	360	133	156	62	351	131	154	71	2	2	1	1	2	0	0	0	0	0	133	156	71	360	0	0	0
	EAGLE BEND	0055	11/5/2008 0:23	319		47	276	13	0	0	289	366	289	112	131	41	284	111	131	46	1	0	1	0	0	0	0	0	0	0	112	131	46	289	0	0	0
	EAGLE VALLEY TWP	0060	11/5/2008 0:18	282		32	235	15	0	0	250	314	250	98	88	63	249	98	86	64	0	2	0	0	1	1	0	0	0	0	98	88	64	250	0	0	0
	FAWN LAKE TWP	0065	11/4/2008 21:50	292		50	256	18	0	0	274	342	274	134	88	51	273	133	87	52	1	1	1	0	1	0	0	0	0	0	134	88	52	274	0	0	0
	GERMANIA TWP	0070	11/4/2008 23:28	215		21	179	13	0	0	192	236	192	100	54	38	192	99	52	37	2	2	1	0	2	0	1	0	0	0	100	54	38	192	0	0	0
	GORDON TWP	0075	11/4/2008 22:18	385		43	337	26	0	0	363	428	363	202	102	57	361	202	102	59	0	0	0	0	0	0	0	0	0	0	202	102	59	363	0	0	0
	GREY EAGLE	0080	11/4/2008 22:03	203		21	163	13	1	0	177	224	177	81	60	34	175	79	58	36	2	2	2	0	2	0	0	0	0	0	81	60	36	177	0	0	0
	GREY EAGLE TWP	0085	11/4/2008 23:38	455		34	348	51	0	0	399	489	399	190	126	75	391	189	124	82	1	3	1	0	2	1	0	0	0	1	190	127	82	399	0	0	0
	HARTFORD TWP	0090	11/4/2008 22:03	370		47	312	20	0	0	332	417	332	135	138	55	328	133	136	59	2	2	2	0	0	2	0	0	0	0	135	138	59	332	0	0	0
	HEWITT	0095	11/4/2008 22:52	153		26	139	5	0	0	144	179	144	55	60	26	141	54	60	28	2	0	2	0	0	0	0	0	1	0	56	60	28	144	0	0	0
	IONA TWP	0100	11/4/2008 23:28	200		13	163	9	0	0	172	213	172	57	67	44	168	57	67	48	0	0	0	0	0	0	0	0	0	0	57	67	48	172	0	0	0
	KANDOTA TWP	0105	11/4/2008 22:03	455		45	368	29	1	0	398	500	398	197	115	82	394	197	115	86	0	0	0	0	0	0	0	0	0	0	197	115	86	398	0	0	0
	LESLIE TWP	0110	11/4/2008 23:28	429		33	355	37	0	0	392	462	392	177	139	75	391	176	138	76	1	1	1	0	1	0	0	0	0	0	177	139	76	392	0	0	0
	LITTLE ELK TWP	0115	11/4/2008 23:48	189		19	149	14	0	0	163	208	163	72	57	34	163	72	56	34	0	1	0	0	1	0	0	0	0	0	72	57	34	163	0	0	0
	LITTLE SAUK TWP	0120	11/4/2008 21:29	457		70	406	27	1	0	434	527	434	206	133	92	431	206	133	95	0	0	0	0	0	0	0	0	0	0	206	133	95	434	0	0	0
	LONG PRAIRIE	0126	11/4/2008 22:18	1477		237	1131	152	0	0	1283	1714	1283	553	456	252	1261	551	450	271	3	8	2	1	5	2	0	1	1	1	554	457	272	1283	0	0	0
	LONG PRAIRIE TWP	0135	11/5/2008 0:23	544		43	449	54	0	0	503	587	503	273	120	108	501	268	116	110	5	4	5	0	3	1	0	0	0	0	273	120	110	503	0	0	0
	MORAN TWP	0140	11/4/2008 23:33	310		30	259	17	0	0	276	340	276	142	71	62	275	142	71	63	0	0	0	0	0	0	0	0	0	0	142	71	63	276	0	0	0
	OSAKIS	0145	11/4/2008 23:09	104		10	90	3	0	0	93	114	93	35	40	18	93	35	39	18	0	1	0	0	1	0	0	0	0	0	35	40	18	93	0	0	0
	REYNOLDS TWP	0150	11/4/2008 21:39	354		50	290	22	0	0	312	404	312	128	92	88	308	127	92	92	1	0	1	0	0	0	0	0	0	0	128	92	92	312	0	0	0
	ROUND PRAIRIE TWP	0155	11/5/2008 0:48	382		43	315	25	0	0	340	425	340	164	98	76	338	165	98	78	0	1	0	0	1	0	0	0	1	1	165	99	78	342	0	2	0
	STAPLES	0160	11/5/2008 1:03	1153		238	863	72	0	0	935	1391	935	403	349	170	922	402	349	180	1	3	1	2	0	1	0	0	2	1	405	350	180	935	0	0	0
	STAPLES TWP	0165	11/4/2008 23:38	359		63	302	17	0	0	319	422	319	158	85	67	310	158	85	76	0	0	0	0	0	0	0	0	0	0	158	85	76	319	0	0	0
	STOWE PRAIRIE TWP	0170	11/5/2008 0:13	297		39	241	11	0	0	252	336	252	129	79	42	250	127	77	44	2	2	2	0	1	1	0	0	0	0	129	79	44	252	0	0	0
	TURTLE CREEK TWP	0175	11/4/2008 21:50	200		13	157	14	0	0	171	213	171	69	76	25	170	68	75	26	1	1	1	0	0	1	0	0	0	0	69	76	26	171	0	0	0
	VILLARD TWP	0180	11/4/2008 23:09	381		52	313	26	0	0	339	433	339	167	105	63	335	166	105	66	2	0	2	0	0	0	0	0	1	0	168	105	66	339	0	0	0
	WARD TWP	0185	11/4/2008 23:09	318		33	281	19	0	0	300	351	300	123	105	70	298	123	103	71	0	2	0	0	2	0	0	0	0	0	123	105	71	299	0	0	0
	WEST UNION	0188	11/4/2008 22:36	51		7	45	3	0	0	48	58	48	20	19	9	48	20	19	9	0	0	0	0	0	0	0	0	0	0	20	19	9	48	0	0	0
	WEST UNION TWP	0190	11/5/2008 0:03	169		9	143	4	0	0	147	178	147	72	26	46	144	72	26	49	0	0	0	0	0	0	0	0	0	0	72	26	49	147	0	0	0
	WYKEHAM TWP	0195	11/4/2008 22:36	217		31	184	9	0	0	193	248	193	84	71	34	189	84	71	38	0	0	0	0	0	0	0	0	0	0	84	71	38	193	0	0	0
	TOTAL	39		13963		1786	11375	934	4	0	12313	15749	12313	5530	4172	2462	12164	5503	4135	2599	33	44	29	4	26	16	1	1	6	5	5536	4177	2601	12314	0	2	0
TRAVERSE	ARTHUR TWP.	0005	11/5/2008 0:53	52	Precinct Tabulator	1	49	1	0	0	50	53	50	21	25	4	50	21	25	4	0	0	0	0	0	0	0	0	0	0	21	25	4	50	0	0	0
	BROWNS VALLEY	0010	11/5/2008 1:18	339	Precinct Tabulator	35	235	37	0	0	272	374	272	102	124	39	265	103	124	44	1	0	0	0	0	0	1	0	1	0	103	124	45	272	0	0	0
	CLIFTON TWP.	0015	11/5/2008 1:33	62	Precinct Tabulator	1	50	2	0	0	52	63	52	16	27	9	52	16	27	9	0	0	0	0	0	0	0	0	0	0	16	27	9	52	0	0	0
	CROKE TWP	0020	11/5/2008 0:58	43	Precinct Tabulator	5	36	5	0	0	41	48	41	21	13	6	40	21	13	7	0	0	0	0	0	0	0	0	0	0	21	13	7	41	0	0	0
	DOLLYMOUNT TWP.	0025	11/4/2008 22:18	52	Precinct Tabulator	2	42	4	0	0	46	54	46	27	15	3	45	27	15	4	0	0	0	0	0	0	0	0	0	0	27	15	4	46	0	0	0
	DUMONT	0027	11/4/2008 23:53	74	Precinct Tabulator	12	70	4	0	0	74	86	74	20	38	15	73	20	38	16	0	0	0	0	0	0	0	0	0	0	20	38	16	74	0	0	0
	FOLSOM TWP.	0030	11/5/2008 1:38	84	Precinct Tabulator	2	65	5	0	0	70	86	70	30	27	9	66	31	27	12	0	0	0	0	0	0	0	0	1	0	31	27	12	70	0	0	0
	LAKE VALLEY TWP.	0035	11/5/2008 0:13	174	Precinct Tabulator	21	140	15	0	0	155	195	155	63	54	38	155	63	54	38	0	0	0	0	0	0	0	0	0	0	63	54	38	155	0	0	0
	LEONARDSVILLE TWP.	0040	11/5/2008 0:38	93	Precinct Tabulator	3	75	4	0	0	79	96	79	47	17	13	77	47	17	15	0	0	0	0	0	0	0	0	0	0	47	17	15	79	0	0	0
	MONSON TWP.	0045	11/5/2008 1:13	87	Precinct Tabulator	3	68	6	0	0	74	90	74	36	25	10	71	36	25	13	0	0	0	0	0	0	0	0	0	0	36	25	13	74	0	0	0
	PARNELL TWP.	0050	11/5/2008 0:43	44	Precinct Tabulator	1	39	1	0	0	40	45	40	17	15	8	40	17	15	8	0	0	0	0	0	0	0	0	0	0	17	15	8	40	0	0	0
	REDPATH TWP.	0055	11/4/2008 23:43	20	Precinct Tabulator	2	17	2	0	0	19	22	19	4	13	2	19	4	13	2	0	0	0	0	0	0	0	0	0	0	4	13	2	19	0	0	0
	TARA TWP.	0060	11/5/2008 1:43	82	Precinct Tabulator	4	63	4	0	0	67	86	67	22	24	21	67	22	24	21	0	0	0	0	0	0	0	0	0	0	22	24	21	67	0	0	0
	TAYLOR TWP.	0065	11/4/2008 23:28	67	Precinct Tabulator	3	57	3	0	0	60	70	60	39	7	14	60	39	7	14	0	0	0	0	0	0	0	0	0	0	39	7	14	60	0	0	0
	TINTAH	0070	11/5/2008 0:33	43	Precinct Tabulator	8	37	3	0	0	40	51	40	30	6	4	40	30	6	4	0	0	0	0	0	0	0	0	0	0	30	6	4	40	0	0	0
	TINTAH TWP.	0075	11/5/2008 0:23	30	Precinct Tabulator	2	20	4	0	0	24	32	24	14	6	4	24	14	6	5	0	0	0	0	0	0	0	0	0	0	14	6	5	25	0	1	0
	WALLS TWP.	0080	11/4/2008 23:33	53	Precinct Tabulator	2	47	2	0	0	49	55	49	15	24	10	49	15	24	10	0	0	0	0	0	0	0	0	0	0	15	24	10	49	0	0	0
	WHEATON P-1	0085	11/5/2008 2:08	471	Precinct Tabulator	31	327	72	1	2	402	502	402	141	157	92	390	141	160	101	0	0	0	0	0	0	0	0	0	3	141	160	101	402	0	0	0
	WHEATON P-2	0090	11/5/2008 2:23	468	Precinct Tabulator	41	385	22	0	0	407	509	407	151	165	87	403	151	166	90	0	0	0	0	0	0	0	0	0	0	151	166	90	407	0	0	0
	WINDSOR TWP.	0095	11/4/2008 23:09	40	Precinct Tabulator	1	34	1	0	0	35	41	35	19	8	8	35	19	8	8	0	0	0	0	0	0	0	0	0	0	19	8	8	35	0	0	0
	TOTAL	20		2378		180	1856	197	1	2	2056	2558	2056	835	790	396	2021	837	794	425	1	0	0	0	0	0	1	0	2	3	837	794	426	2057	0	1	0
WABASHA	BELLECHESTER	0005	11/4/2008 22:18	29	Precinct Tabulator	3	24	0	1	0	25	32	25	13	7	5	25	13	6	5	0	1	0	0	1	0	0	0	0	0	13	7	5	25	0	0	0
	CHESTER TWP	0010	11/4/2008 22:18	264	Precinct Tabulator	31	216	9	0	0	225	295	225	109	64	52	225	109	64	52	0	0	0	0	0	0	0	0	0	0	109	64	52	225	0	0	0
	ELGIN CITY	0015	11/4/2008 22:18	585	Precinct Tabulator	106	503	22	0	0	525	691	525	222	186	114	522	222	186	117	0	0	0	0	0	0	0	0	0	0	222	186	117	525	0	0	0
	ELGIN TWP.	0020	11/4/2008 22:18	476	Precinct Tabulator	45	401	23	0	0	424	521	424	199	129	90	418	199	129	96	0	0	0	0	0	0	0	0	0	0	199	129	96	424	0	0	0
	GILLFORD TWP.	0025	11/4/2008 22:52	366	Precinct Tabulator	35	299	19	0	0	318	401	318	147	79	86	312	147	79	92	0	0	0	0	0	0	0	0	0	0	147	79	92	318	0	0	0
	GLASGOW TWP.	0030	11/4/2008 22:03	161	Precinct Tabulator	17	140	4	0	0	144	178	144	52	51	41	144	50	51	41	1	0	1	0	0	0	0	0	-1	0	51	51	41	143	0	0	0
	GREENFIELD TWP.	0035	11/4/2008 22:03	911	Precinct Tabulator	109	778	49	0	0	827	1020	827	324	344	150	818	324	344	159	1	0	0	0	0	0	0	0	0	0	324	344	159	827	0	0	0
	HAMMOND	0040	11/4/2008 22:36	100	Precinct Tabulator	22	88	2	0	0	90	122	90	16	53	21	90	16	53	21	0	0	0	0	0	0	0	0	0	0	16	53	21	90	0	0	0
	HIGHLAND TWP.	0045	11/4/2008 21:50	275	Precinct Tabulator	26	233	9	0	0	242	301	242	94	85	62	241	94	85	63	0	0	0	0	0	0	0	0	0	0	94	85	63	242	0	0	0
	HYDE PARK TWP.	0050	11/4/2008 22:03	161	Precinct Tabulator	23	137	10	0	0	147	184	147	68	49	27	144	68	48	30	0	1	0	0	0	1	0	0	0	0	68	49	30	147	0	0	0
	KELLOGG	0055	11/4/2008 22:03	296	Precinct Tabulator	33	242	11	0	0	253	329	253	84	123	45	252	82	122	45	2	2	1	1	2	0	0	0	0	1	84	124	45	253	0	0	0
	LAKE TWP.	0060	11/4/2008 21:39	307	Precinct Tabulator	24	260	14	0	0	274	331	274	93	104	77	274	93	104	77	0	0	0	0	0	0	0	0	0	0	93	104	77	274	0	0	0
	LAKE CITY P-1	0065	11/4/2008 23:28	898	Precinct Tabulator	110	736	50	0	0	786	1008	786	312	314	153	779	311	314	159	0	1	1	0	0	0	0	0	0	0	312	314	159	785	0	0	0
	LAKE CITY P-2	0070	11/4/2008 23:28	818	Precinct Tabulator	98	656	63	2	0	721	916	721	268	313	133	714	269	311	140	0	2	0	0	1	1	0	0	1	0	269	313	140	722	0	1	0
	LAKE CITY P-3	0075	11/4/2008 23:28	1025	Precinct Tabulator	131	816	71	1	0	888	1156	888	333	388	161	882	333	386	167	0	2	0	0	2	0	0	0	0	0	333	388	167	888	0	0	0
	MAZEPPA CITY	0080	11/4/2008 22:52	465	Precinct Tabulator	82	396	17	0	0	413	547	413	164	165	78	407	164	165	84	0	0	0	0	0	0	0	0	0	0	164	165	84	413	0	0	0
	MAZEPPA TWP.	0085	11/4/2008 22:18	453	Precinct Tabulator	58	393	25	3	0	421	511	421	220	119	79	418	220	119	82	0	0	0	0	0	0	0	0	0	0	220	119	82	421	0	0	0
	MILLVILLE	0090	11/4/2008 22:03	107	Precinct Tabulator	21	93	1	0	0	94	128	94	34	28	31	93	34	28	32	0	0	0	0	0	0	0	0	0	0	34	28	32	94	0	0	0
	MINNEISKA CITY	0095	11/4/2008 21:39	40	Precinct Tabulator	7	39	2	0	0	41	47	41	20	14	7	41	20	14	7	0	0	0	0	0	0	0	0	0	0	20	14	7	41	0	0	0
	MINNEISKA TWP.	0100	11/4/2008 21:39	115	Precinct Tabulator	9	89	12	0	0	101	124	101	41	44	15	100	41	44	16	0	0	0	0	0	0	0	0	0	0	41	44	16	101	0	0	0
	MOUNT PLEASANT TWP.	0105	11/4/2008 21:16	263	Precinct Tabulator	34	224	11	0	0	235	297	235	107	69	55	231	107	69	59	0	0	0	0	0	0	0	0	0	0	107	69	59	235	0	0	0
	OAKWOOD TWP.	0110	11/4/2008 22:03	250	Precinct Tabulator	35	204	12	0	0	216	285	216	90	73	51	214	90	73	53	0	0	0	0	0	0	0	0	0	0	90	73	53	216	0	0	0
	PEPIN TWP.	0115	11/4/2008 21:16	250	Precinct Tabulator	33	226	19	0	0	245	283	245	69	124	50	243	69	124	52	0	0	0	0	0	0	0	0	0	0	69	124	52	245	0	0	0
	PLAINVIEW P-1	0120	11/4/2008 23:09	971	Precinct Tabulator	185	816	61	2	0	879	1156	879	418	291	153	862	418	290	170	0	1	0	0	1	0	0	0	0	0	418	291	170	879	0	0	0
	PLAINVIEW P-2	0125	11/4/2008 23:09	834	Precinct Tabulator	133	726	37	2	2	767	967	767	376	251	129	756	377	251	139	0	0	0	0	0	0	0	0	1	0	377	251	139	767	0	0	0
	PLAINVIEW TWP.	0130	11/4/2008 21:29	297	Precinct Tabulator	29	261	12	0	0	273	326	273	133	69	69	271	133	69	71	0	0	0	0	0	0	0	0	0	0	133	69	71	273	0	0	0
	WABASHA W-1	0140	11/4/2008 22:18	567	Precinct Tabulator	52	387	89	1	0	477	619	477	166	210	86	462	164	208	99	3	3	2	0	0	3	1	0	0	1	166	211	100	477	0	0	0
	WABASHA W-2	0145	11/4/2008 22:52	608	Precinct Tabulator	77	503	62	0	0	565	685	565	215	249	100	564	215	248	101	0	1	0	0	1	0	0	0	0	0	215	249	101	565	0	0	0
	WABASHA W-3	0150	11/4/2008 22:52	499	Precinct Tabulator	74	387	60	0	0	447	573	447	138	207	87	432	135	207	98	4	3	3	0	0	2	0	1	0	2	138	209	99	446	0	0	0
	WATOPA TWP.	0155	11/4/2008 21:39	163	Precinct Tabulator	25	149	10	1	0	160	188	160	65	65	27	157	65	65	29	0	1	0	0	0	0	0	1	0	0	65	65	30	160	0	0	0
	WEST ALBANY TWP.	0160	11/4/2008 21:39	253	Precinct Tabulator	25	185	15	0	0	200	278	200	116	43	39	198	116	43	41	0	0	0	0	0	0	0	0	0	0	116	43	41	200	0	0	0
	ZUMBRO TWP.	0165	11/4/2008 22:36	485	Precinct Tabulator	30	428	16	0	0	444	515	444	213	123	104	440	213	123	108	0	0	0	0	0	0	0	0	0	0	213	123	108	444	0	0	0
	ZUMBRO FALLS	0170	11/4/2008 22:52	98	Precinct Tabulator	20	95	1	0	0	96	118	96	39	29	28	96	39	29	28	0	0	0	0	0	0	0	0	0	0	39	29	28	96	0	0	0
	TOTAL	33		13390		1742	11130	818	13	2	11963	15132	11963	4958	4462	2405	11825	4950	4451	2533	10	18	8	1	8	7	1	2	1	4	4959	4466	2536	11961	0	1	0
WADENA	ALDRICH CITY	0005	11/5/2008 1:28	35	Central Count	4	25	4	0	0	29	39	29	14	10	4	28	14	10	5	0	0	0	0	0	1	0	0	0	1	14	11	5	30	0	1	0
	ALDRICH TWP	0010	11/4/2008 23:38	281	Central Count	36	253	9	0	0	262	317	262	167	55	38	260	165	54	39	3	1	2	0	0	0	1	0	0	-1	167	54	40	261	0	0	0
	BLUEBERRY TWP.	0015	11/5/2008 0:53	429	Precinct Tabulator	69	365	32	0	0	397	498	397	196	141	57	394	196	141	60	0	0	0	0	0	0	0	0	0	0	196	141	60	397	0	0	0
	BULLARD TWP.	0020	11/4/2008 23:09	126	Central Count	5	99	11	0	0	110	131	110	58	28	20	106	58	28	23	0	1	0	0	0	0	0	1	0	0	58	28	24	110	0	0	0
	HUNTERSVILLE TWP	0025	11/4/2008 21:50	67	Precinct Tabulator	10	50	4	0	0	54	77	54	24	18	12	54	24	18	12	0	0	0	0	0	0	0	0	0	0	24	18	12	54	0	0	0
	LEAF RIVER TWP.	0030	11/4/2008 21:29	262	Precinct Tabulator	30	220	22	1	1	244	292	244	141	71	31	243	141	71	32	0	0	0	0	0	0	0	0	0	0	141	71	32	244	0	0	0
	LYONS TWP.	0035	11/4/2008 22:52	120	Precinct Tabulator	6	90	6	0	0	96	126	96	54	25	17	96	54	25	17	0	0	0	0	0	0	0	0	0	0	54	25	17	96	0	0	0
	MEADOW TWP.	0040	11/4/2008 21:39	123	Central Count	17	119	4	0	0	123	140	123	57	40	23	120	57	40	26	0	0	0	0	0	0	0	0	0	0	57	40	26	123	0	0	0
	MENAHGA	0045	11/4/2008 23:09	733	Precinct Tabulator	129	631	79	0	0	710	862	710	352	264	79	695	352	264	93	0	0	0	0	0	0	0	0	0	0	352	264	93	709	0	0	0
	NIMROD	0050	11/4/2008 22:18	48	Precinct Tabulator	6	40	3	0	0	43	54	43	11	22	10	43	11	22	10	0	0	0	0	0	0	0	0	0	0	11	22	10	43	0	0	0
	NORTH GERMANY TWP.	0055	11/4/2008 23:43	200	Precinct Tabulator	20	145	15	0	0	160	220	160	94	47	18	159	94	47	19	0	0	0	0	0	0	0	0	0	0	94	47	19	160	0	0	0
	ORTON TWP.	0060	11/4/2008 22:36	132	Precinct Tabulator	14	119	10	0	0	129	146	129	38	63	27	128	38	63	28	0	0	0	0	0	0	0	0	0	0	38	63	28	129	0	0	0
	RED EYE TWP.	0065	11/4/2008 22:18	256	Precinct Tabulator	46	224	20	0	0	244	302	244	118	68	58	244	118	68	58	0	0	0	0	0	0	0	0	0	0	118	68	58	244	0	0	0
	ROCKWOOD TWP.	0070	11/4/2008 22:36	256	Precinct Tabulator	21	221	16	0	0	237	277	237	87	79	69	235	86	78	71	1	1	0	1	1	0	0	0	0	0	87	79	71	237	0	0	0
	SEBEKA	0075	11/5/2008 1:13	394	Precinct Tabulator	66	333	30	0	0	363	460	363	130	148	82	360	131	148	84	0	0	0	0	0	0	0	0	1	0	131	148	84	363	0	0	0
	SHELL RIVER TWP.	0080	11/5/2008 0:08	140	Central Count	25	140	5	0	0	145	165	145	36	69	39	144	36	69	40	0	0	0	0	0	0	0	0	0	0	36	69	40	145	0	0	0
	STAPLES	0085	11/5/2008 1:48	398	Central Count	67	324	46	0	0	370	465	370	177	127	63	367	177	127	66	1	0	1	0	0	0	0	0	1	0	178	127	66	371	0	1	0
	THOMASTOWN TWP.	0090	11/5/2008 0:58	499	Central Count	59	428	48	0	0	476	558	476	256	135	83	474	256	135	85	0	0	0	0	0	0	0	0	0	0	256	135	85	476	0	0	0
	VERNDALE	0095	11/4/2008 22:18	305	Precinct Tabulator	41	247	20	0	0	267	346	267	149	79	37	265	149	79	39	0	0	0	0	0	0	0	0	0	0	149	79	39	267	0	0	0
	WADENA P-1	0100	11/5/2008 0:48	743	Precinct Tabulator	166	548	153	0	1	702	909	702	360	224	98	682	358	222	115	2	5	2	0	1	1	3	0	0	0	360	224	118	702	0	0	0
	WADENA P-2	0105	11/5/2008 0:33	583	Precinct Tabulator	97	465	39	0	0	504	680	504	255	148	94	497	254	148	100	2	0	1	0	0	1	0	0	0	1	255	149	100	504	0	0	0
	WADENA P-3	0110	11/5/2008 1:23	863	Precinct Tabulator	125	730	69	0	0	799	988	799	396	280	116	792	396	280	123	0	1	0	0	1	0	0	0	0	1	396	281	123	800	0	1	0
	WADENA TWP.	0120	11/5/2008 0:18	582	Precinct Tabulator	47	480	48	0	0	528	629	528	340	116	69	525	339	115	72	1	1	1	0	1	0	0	0	0	0	340	116	72	528	0	0	0
	WING RIVER TWP.	0125	11/4/2008 22:36	265	Central Count	35	219	21	0	0	240	300	240	171	35	31	237	171	35	34	0	0	0	0	0	0	0	0	0	0	171	35	34	240	0	0	0
	TOTAL	24		7840		1141	6515	714	1	2	7232	8981	7232	3681	2292	1175	7148	3675	2287	1251	10	10	7	1	4	3	4	1	2	2	3683	2294	1256	7233	0	3	0

County	Precinct Name	Precinct Code	Date/Time First Reported	Voters Registered at 7AM	Voting Equipment	Registered on Election Day	Signatures	Regular Military Overseas Ballots	Federal Absentee Ballots	Presidential Absentee Ballots	Total Voters on Nov 4th Lawful or Otherwise	Registered Voters	Acknowledged Attempts On November 4th	November 17th 2008 7:18:47 AM CT				Recounted			Challenges		Disposition						Change		Final Recount Totals				Total Voters 11/4 - Pre-Recount Results 11/17	Total Voters 11/4 - Final Recount Results 1/5	Registered Voters 11/4 - Final Recount Results 1/5
														Coleman	Franken	Other	Total	Coleman	Franken	Other	Franken	Coleman	Col [W]	Col [CB]	Fra [W]	Fra [CB]	Other [W]	Other [CB]	Coleman	Franken	COLEMAN	FRANKEN	OTHER	TOTAL			
WASECA	ALTON TWP.	0005	11/4/2008 21:29	274	Precinct Tabulator	32	188	13	0	0	201	306	201	107	59	65	231	107	59	67	0	0	0	0	0	0	0	0	0	0	107	59	67	233	30	32	0
	BLOOMING GROVE TWP.	0010	11/4/2008 21:16	374	Precinct Tabulator	44	335	31	0	0	366	418	366	160	108	94	362	160	108	98	0	0	0	0	0	0	0	0	0	0	160	108	98	366	0	0	0
	BYRON TWP.	0015	11/4/2008 22:36	146	Precinct Tabulator	10	118	6	0	0	124	156	124	58	35	31	124	58	35	31	0	0	0	0	0	0	0	0	0	0	58	35	31	124	0	0	0
	ELYSIAN	0020	11/4/2008 20:33	5	Precinct Tabulator	0	4	1	0	0	5	5	5	0	5	0	5	0	5	0	0	0	0	0	0	0	0	0	0	0	0	5	0	5	0	0	0
	FREEDOM TWP.	0025	11/4/2008 21:50	245	Precinct Tabulator	18	205	18	0	0	223	263	223	105	60	48	213	105	60	48	0	0	0	0	0	0	0	0	0	0	105	60	48	213	0	0	0
	IOSCO TWP.	0030	11/4/2008 21:50	395	Precinct Tabulator	31	328	29	0	0	357	426	357	174	97	84	355	174	97	86	0	0	0	0	0	0	0	0	0	0	174	97	86	357	0	0	0
	JANESVILLE CITY	0035	11/4/2008 22:18	1358	Precinct Tabulator	208	1102	78	0	0	1180	1566	1180	463	427	284	1174	463	426	289	0	0	0	0	0	0	0	0	0	-1	463	426	289	1178	0	0	0
	JANESVILLE TWP.	0045	11/4/2008 22:18	356	Precinct Tabulator	38	301	17	0	0	318	394	318	136	92	88	316	136	92	89	0	0	0	0	0	0	0	0	0	0	136	92	89	317	0	0	0
	NEW RICHLAND CITY	0050	11/4/2008 22:18	620	Precinct Tabulator	116	525	57	2	0	584	736	584	221	222	130	573	221	222	140	0	0	0	0	0	0	0	0	0	0	221	222	140	583	0	0	0
	NEW RICHLAND TWP.	0055	11/4/2008 22:36	308	Precinct Tabulator	29	258	14	0	0	272	337	272	128	89	52	269	128	89	55	0	0	0	0	0	0	0	0	0	0	128	89	55	272	0	0	0
	OTISCO TWP.	0060	11/4/2008 21:16	357	Precinct Tabulator	52	342	9	0	0	351	409	351	163	87	99	349	163	87	101	0	0	0	0	0	0	0	0	0	0	163	87	101	351	0	0	0
	ST. MARY TWP.	0065	11/4/2008 21:29	281	Precinct Tabulator	38	250	18	0	0	268	319	268	111	87	64	262	112	86	70	0	0	0	0	0	0	0	0	1	-1	112	86	70	268	0	0	0
	VIVIAN TWP.	0070	11/4/2008 21:50	161	Precinct Tabulator	20	142	1	0	8	151	181	151	75	36	40	151	75	36	40	0	0	0	0	0	0	0	0	0	0	75	36	40	151	0	0	0
	WALDORF	0075	11/4/2008 21:50	163	Precinct Tabulator	18	126	9	0	0	135	181	135	47	54	34	135	47	54	34	0	0	0	0	0	0	0	0	0	0	47	54	34	135	0	0	0
	WASECA W-1 P-A	0080	11/4/2008 21:50	1099	Precinct Tabulator	184	898	88	2	0	988	1283	988	363	362	248	973	363	362	262	1	0	0	0	0	0	1	0	0	0	363	362	263	988	0	0	0
	WASECA W-1 P-B	0085	11/4/2008 22:18	492	Precinct Tabulator	165	420	57	1	0	478	657	478	163	195	111	469	163	195	120	0	0	0	0	0	0	0	0	0	0	163	195	120	478	0	0	0
	WASECA W-2 P-A	0090	11/4/2008 22:18	1343	Precinct Tabulator	209	1194	90	4	3	1291	1552	1291	593	406	280	1279	593	406	292	0	0	0	0	0	0	0	0	0	0	593	406	292	1291	0	0	0
	WASECA W-2 P-B	0095	11/4/2008 22:18	501	Precinct Tabulator	116	429	28	1	0	458	617	458	167	190	98	455	167	190	100	0	0	0	0	0	0	0	0	0	0	167	190	100	457	0	0	0
	WASECA W-3 P-A	0100	11/4/2008 21:50	393	Precinct Tabulator	79	329	18	0	0	347	472	347	117	138	91	346	116	138	92	1	0	1	0	0	0	0	0	0	0	117	138	92	347	0	0	0
	WASECA W-3 P-B	0105	11/4/2008 22:36	758	Precinct Tabulator	154	739	0	0	0	739	912	739	309	240	183	732	309	240	190	0	0	0	0	0	0	0	0	0	0	309	240	190	739	0	0	0
	WILTON TWP.	0110	11/4/2008 21:16	228	Precinct Tabulator	37	216	9	0	0	225	265	225	99	59	65	223	99	59	67	0	0	0	0	0	0	0	0	0	0	99	59	67	225	0	0	0
	WOODVILLE TWP.	0115	11/4/2008 20:49	903	Precinct Tabulator	118	807	63	2	0	872	1021	872	469	215	183	867	469	215	188	0	0	0	0	0	0	0	0	0	0	469	215	188	872	0	0	0
	TOTAL	22		10760		1716	9256	654	12	11	9933	12476	9933	4228	3263	2372	9863	4228	3261	2459	2	0	1	0	0	0	1	0	1	-2	4229	3261	2460	9950	30	32	0
WASHINGTON	AFTON W-1 P-1	0006	11/5/2008 0:43	614	Precinct Tabulator	41	478	77	1	0	556	655	556	239	248	64	551	240	248	68	1	0	1	0	0	0	0	0	2	0	241	248	68	557	0	1	0
	AFTON W-2 P-1	0011	11/5/2008 0:43	578	Precinct Tabulator	52	449	84	2	0	535	630	535	242	208	82	532	242	207	85	1	0	0	0	0	1	0	0	0	0	242	208	85	535	0	0	0
	AFTON W-3 P-1	0016	11/4/2008 23:58	524	Precinct Tabulator	33	426	62	0	1	489	557	489	220	175	90	485	220	175	94	0	0	0	0	0	0	0	0	0	0	220	175	94	489	0	0	0
	AFTON W-4 P-1	0021	11/4/2008 23:58	497	Precinct Tabulator	48	426	43	2	0	471	545	471	218	182	69	469	218	182	71	0	0	0	0	0	0	0	0	0	0	218	182	71	471	0	0	0
	BAYPORT	0035	11/4/2008 21:16	1301	Precinct Tabulator	182	1032	144	0	0	1176	1483	1176	478	449	238	1165	478	449	249	0	0	0	0	0	0	0	0	0	0	478	449	249	1176	0	0	0
	BAYTOWN TWP.	0045	11/4/2008 22:36	1207	Precinct Tabulator	128	970	148	1	0	1119	1335	1119	596	349	172	1117	596	348	175	0	1	0	0	1	0	0	0	0	0	596	349	175	1120	0	1	0
	BIRCHWOOD VILLAGE CITY	0050	11/4/2008 20:41	688	Precinct Tabulator	77	609	46	1	0	656	765	656	287	269	93	649	287	269	100	0	0	0	0	0	0	0	0	0	0	287	269	100	656	0	0	0
	COTTAGE GROVE P-01	0055	11/4/2008 21:39	857	Precinct Tabulator	93	737	60	1	0	798	950	798	375	268	149	792	375	268	155	0	0	0	0	0	0	0	0	0	0	375	268	155	798	0	0	0
	COTTAGE GROVE P-02	0060	11/4/2008 21:39	1895	Precinct Tabulator	316	1613	156	0	0	1769	2211	1769	691	746	313	1750	691	746	331	0	1	0	0	0	1	0	0	0	1	691	747	331	1769	0	0	0
	COTTAGE GROVE P-03	0065	11/4/2008 23:09	1881	Precinct Tabulator	348	1604	200	1	0	1805	2229	1805	651	790	333	1774	651	788	361	0	1	0	0	0	0	0	0	0	0	651	788	361	1800	0	0	0
	COTTAGE GROVE P-04	0070	11/4/2008 22:03	1568	Precinct Tabulator	509	1607	150	1	0	1758	2077	1758	855	609	269	1733	854	608	295	0	0	0	0	0	0	0	0	-1	-1	854	608	295	1757	0	0	0
	COTTAGE GROVE P-05	0075	11/4/2008 22:03	1685	Precinct Tabulator	363	1383	174	1	0	1558	2048	1558	644	644	251	1539	644	641	269	0	4	0	0	3	1	0	0	0	0	644	645	269	1558	0	0	0
	COTTAGE GROVE P-06	0080	11/4/2008 22:36	1935	Precinct Tabulator	247	1598	149	0	0	1747	2182	1747	718	709	309	1736	718	709	320	0	0	0	0	0	0	0	0	0	0	718	709	320	1747	0	0	0
	COTTAGE GROVE P-07	0085	11/4/2008 22:18	1643	Precinct Tabulator	213	1343	131	1	0	1475	1856	1475	563	628	278	1469	562	628	285	0	0	0	0	0	0	0	0	-1	0	562	628	285	1475	0	0	0
	COTTAGE GROVE P-08	0090	11/4/2008 21:39	1551	Precinct Tabulator	267	1296	121	1	0	1418	1818	1418	626	555	226	1407	626	555	236	0	0	0	0	0	0	0	0	0	0	626	555	236	1417	0	0	0
	COTTAGE GROVE P-09	0095	11/4/2008 22:03	1704	Precinct Tabulator	229	1448	92	1	0	1541	1933	1541	635	606	282	1523	635	601	299	0	1	0	1	0	0	0	0	1	-5	636	601	299	1536	0	0	0
	COTTAGE GROVE P-10	0100	11/5/2008 0:13	1968	Precinct Tabulator	273	1652	128	0	0	1780	2241	1780	793	680	291	1764	793	680	309	0	0	0	0	0	0	0	0	0	0	793	680	309	1782	0	2	0
	COTTAGE GROVE P-11	0105	11/4/2008 22:03	1669	Precinct Tabulator	224	1419	116	0	0	1535	1893	1535	732	525	264	1521	732	525	278	0	0	0	0	0	0	0	0	0	0	732	525	278	1535	0	0	0
	COTTAGE GROVE P-12	0110	11/4/2008 22:03	2003	Precinct Tabulator	299	1712	151	0	1	1864	2302	1864	864	653	338	1855	862	650	347	1	3	1	0	3	0	0	0	-1	0	863	653	347	1863	0	0	0
	DELLWOOD	0115	11/4/2008 21:16	840	Precinct Tabulator	75	638	113	2	0	753	915	753	481	169	96	746	480	170	102	0	0	0	0	0	0	0	0	-1	1	480	170	102	752	0	0	0
	DENMARK TWP.	0120	11/4/2008 21:39	1215	Precinct Tabulator	105	1014	88	4	0	1106	1320	1106	586	323	189	1098	586	323	198	0	0	0	0	0	0	0	0	0	0	586	323	198	1107	0	1	0
	FOREST LAKE P-1	0125	11/4/2008 21:29	2086	Precinct Tabulator	538	1711	154	1	0	1866	2624	1866	852	689	311	1852	852	690	325	0	0	0	0	0	0	0	0	0	1	852	690	325	1867	0	1	0
	FOREST LAKE P-2	0130	11/4/2008 23:09	1978	Precinct Tabulator	275	1522	256	0	0	1778	2253	1778	826	612	321	1759	827	612	339	0	0	0	0	0	0	0	0	1	0	827	612	339	1778	0	0	0
	FOREST LAKE P-3	0135	11/5/2008 0:43	2491	Precinct Tabulator	279	1907	336	3	0	2246	2770	2246	1201	672	349	2222	1201	671	373	2	0	2	0	0	0	0	0	2	-1	1203	671	373	2247	0	1	0
	FOREST LAKE P-4	0137	11/4/2008 22:03	1955	Precinct Tabulator	222	1540	262	0	0	1802	2177	1802	897	585	311	1793	897	584	320	0	1	0	0	0	1	0	0	0	0	897	585	320	1802	0	0	0
	FOREST LAKE P-5	0138	11/4/2008 23:28	2578	Precinct Tabulator	512	2311	279	1	0	2591	3090	2591	1364	775	439	2578	1364	776	451	0	0	0	0	0	0	0	0	0	1	1364	776	451	2591	0	0	0
	GRANT	0140	11/4/2008 21:39	3029	Precinct Tabulator	295	2450	399	1	1	2851	3324	2851	1584	843	403	2830	1578	838	424	1	0	1	0	0	0	0	0	-5	-5	1579	838	424	2841	0	0	0
	GREY CLOUD ISLAND TWP.	0150	11/4/2008 20:26	199	Precinct Tabulator	31	183	5	0	0	188	230	188	65	92	29	186	65	92	31	0	0	0	0	0	0	0	0	0	0	65	92	31	188	0	0	0
	HASTINGS W-1 P-1	0155	11/4/2008 20:26	1	Precinct Tabulator	0	0	1	0	0	1	1	1	0	1	0	1	0	1	0	0	0	0	0	0	0	0	0	0	0	0	1	0	1	0	0	0
	HUGO W-1 P-1	0160	11/4/2008 22:03	2850	Precinct Tabulator	484	2480	254	1	1	2736	3334	2736	1471	802	445	2718	1470	801	463	0	0	0	0	0	0	0	0	-1	-1	1470	801	463	2734	0	0	0
	HUGO W-2 P-1	0165	11/4/2008 23:09	2706	Precinct Tabulator	823	2814	218	0	2	3034	3529	3034	1505	1002	496	3003	1505	1000	526	0	3	0	0	1	1	1	0	0	0	1505	1002	527	3034	0	0	0
	HUGO W-2 P-2	0167	11/4/2008 22:36	189	Precinct Tabulator	12	127	26	0	0	153	201	153	81	50	22	153	81	50	22	0	0	0	0	0	0	0	0	0	0	81	50	22	153	0	0	0
	HUGO W-3 P-1	0170	11/4/2008 23:09	1530	Precinct Tabulator	198	1310	124	0	0	1434	1728	1434	759	390	273	1422	759	390	285	0	0	0	0	0	0	0	0	0	0	759	390	285	1434	0	0	0
	LAKE ELMO P-1	0175	11/4/2008 20:56	2363	Precinct Tabulator	344	1924	212	1	0	2137	2707	2137	1018	763	336	2117	1017	761	356	1	1	0	0	1	0	1	0	-1	-1	1017	762	357	2136	0	0	0
	LAKE ELMO P-2	0180	11/4/2008 22:36	2930	Precinct Tabulator	273	2298	393	6	0	2697	3203	2697	1459	853	369	2681	1458	852	385	1	1	0	1	0	1	0	0	0	0	1459	853	385	2697	0	0	0
	LAKELAND	0185	11/4/2008 20:56	1345	Precinct Tabulator	170	1146	76	1	0	1223	1515	1223	542	461	216	1219	543	461	219	0	0	0	0	0	0	0	0	1	0	543	461	219	1223	0	0	0
	LAKELAND SHORES	0190	11/4/2008 20:41	270	Precinct Tabulator	17	210	18	0	0	228	287	228	123	70	33	226	123	70	35	0	0	0	0	0	0	0	0	0	0	123	70	35	228	0	0	0
	LAKE ST. CROIX BEACH	0195	11/4/2008 22:03	797	Precinct Tabulator	119	667	48	2	0	717	916	717	271	302	139	712	271	302	143	0	1	0	0	0	1	0	0	0	1	271	303	143	717	0	0	0
	LANDFALL	0200	11/4/2008 20:26	363	Precinct Tabulator	68	269	10	0	0	279	431	279	81	131	62	274	81	130	67	0	1	0	0	0	1	0	0	0	0	81	131	67	279	0	0	0
	MAHTOMEDI P-1	0205	11/4/2008 21:16	2458	Precinct Tabulator	268	1951	334	6	0	2291	2726	2291	1038	881	347	2266	1038	881	371	0	0	0	0	0	0	0	0	0	0	1038	881	371	2290	0	0	0
	MAHTOMEDI P-2	0206	11/4/2008 21:16	2837	Precinct Tabulator	430	2399	343	0	0	2742	3267	2742	1374	881	466	2721	1374	881	486	0	1	0	0	1	0	0	0	0	1	1374	882	486	2742	0	0	0
	MARINE ON ST. CROIX	0210	11/4/2008 20:41	521	Precinct Tabulator	32	443	48	0	0	491	553	491	170	253	65	488	170	253	68	0	0	0	0	0	0	0	0	0	0	170	253	68	491	0	0	0
	MAY TWP.	0215	11/4/2008 21:29	2192	Precinct Tabulator	188	1748	243	2	0	1993	2380	1993	944	708	328	1980	944	708	342	0	0	0	0	0	0	0	0	0	0	944	708	342	1994	0	1	0
	NEWPORT P-1	0220	11/4/2008 20:41	566	Precinct Tabulator	107	502	23	1	0	526	673	526	195	241	87	523	195	241	90	0	0	0	0	0	0	0	0	0	0	195	241	90	526	0	0	0
	NEWPORT P-2	0225	11/4/2008 21:39	1404	Precinct Tabulator	275	1193	68	4	0	1265	1679	1265	459	540	254	1253	460	540	265	0	1	0	0	0	1	0	0	1	1	460	541	265	1266	0	1	0
	OAKDALE P-1	0235	11/4/2008 22:52	1572	Precinct Tabulator	253	1264	156	0	0	1420	1825	1420	543	577	287	1407	542	578	300	0	1	0	0	1	0	0	0	-1	2	542	579	300	1421	0	1	0
	OAKDALE P-2	0240	11/4/2008 21:29	1813	Precinct Tabulator	413	1498	133	1	0	1632	2226	1632	545	777	280	1602	545	778	308	3	0	1	0	0	2	0	0	1	3	546	780	308	1634	0	2	0
	OAKDALE P-3	0245	11/4/2008 23:09	2873	Precinct Tabulator	521	2292	341	2	0	2635	3394	2635	988	1150	465	2603	988	1151	496	0	1	0	0	0	1	0	0	0	2	988	1152	496	2636	0	1	0
	OAKDALE P-4	0250	11/5/2008 3:08	2133	Precinct Tabulator	311	1690	226	1	0	1917	2444	1917	730	826	341	1897	730	826	358	0	0	0	0	0	0	0	0	0	0	730	826	358	1914	0	0	0
	OAKDALE P-5	0255	11/4/2008 22:36	2485	Precinct Tabulator	505	2066	179	0	2	2247	2990	2247	834	985	390	2209	835	985	428	1	0	1	0	0	0	0	0	2	0	836	985	428	2249	0	2	0
	OAKDALE P-6	0260	11/4/2008 23:58	1989	Precinct Tabulator	278	1671	140	0	0	1811	2267	1811	835	658	303	1796	835	658	318	0	0	0	0	0	0	0	0	0	0	835	658	318	1811	0	0	0
	OAKDALE P-7	0262	11/5/2008 3:08	2917	Precinct Tabulator	329	2309	277	0	0	2586	3246	2586	1184	953	429	2566	1184	953	449	0	0	0	0	0	0	0	0	0	0	1184	953	449	2586	0	0	0
	OAKDALE P-8	0263	11/4/2008 23:28	1493	Precinct Tabulator	234	1170	209	0	0	1379	1727	1379	668	509	186	1363	668	509	202	0	0	0	0	0	0	0	0	0	0	668	509	202	1379	0	0	0
	OAK PARK HEIGHTS P-1	0265	11/4/2008 21:16	1135	Precinct Tabulator	197	881	123	3	0	1007	1332	1007	379	451	170	1000	379	450	178	0	0	0	0	0	0	0	0	0	-1	379	450	178	1007	0	0	0
	OAK PARK HEIGHTS P-2	0266	11/4/2008 23:09	1632	Precinct Tabulator	166	1093	367	2	0	1462	1798	1462	673	543	229	1445	671	534	244	0	0	0	0	0	0	0	0	-2	-9	671	534	244	1449	0	0	0
	PINE SPRINGS	0270	11/4/2008 20:41	305	Precinct Tabulator	25	259	34	0	0	293	330	293	136	110	45	291	136	110	47	0	0	0	0	0	0	0	0	0	0	136	110	47	293	0	0	0
	ST. MARY'S POINT	0275	11/4/2008 21:16	284	Precinct Tabulator	21	236	22	0	0	258	305	258	111	110	36	257	111	110	37	0	0	0	0	0	0	0	0	0	0	111	110	37	258	0	0	0
	ST. PAUL PARK P-1	0280	11/4/2008 21:16	697	Precinct Tabulator	186	596	49	0	0	645	883	645	233	288	120	641	233	288	124	0	0	0	0	0	0	0	0	0	0	233	288	124	645	0	0	0
	ST. PAUL PARK P-2	0285	11/4/2008 20:56	1092	Precinct Tabulator	194	916	56	2	0	974	1286	974	339	431	194	964	339	431	204	0	0	0	0	0	0	0	0	0	0	339	431	204	974	0	0	0
	ST. PAUL PARK P-3	0290	11/4/2008 21:16	1203	Precinct Tabulator	172	1028	59	0	0	1087	1375	1087	404	455	225	1084	404	455	228	0	0	0	0	0	0	0	0	0	0	404	455	228	1087	0	0	0
	ST. PAUL PARK P-4	0291	11/4/2008 20:26	4	Precinct Tabulator	0	0	4	0	0	4	4	4	3	0	1	4	3	0	1	0	0	0	0	0	0	0	0	0	0	3	0	1	4	0	0	0
	SCANDIA	0293	11/4/2008 22:03	2790	Precinct Tabulator	317	2357	285	2	0	2644	3107	2644	1257	928	444	2629	1256	928	459	0	0	0	0	0	0	0	0	-1	0	1256	928	459	2643	0	0	0
	STILLWATER W-1 P-1	0296	11/4/2008 23:09	2084	Precinct Tabulator	276	1617	260	5	2	1884	2360	1884	647	929	297	1873	645	927	308	2	2	2	0	2	0	0	0	0	0	647	929	308	1884	0	0	0
	STILLWATER W-1 P-2	0298	11/4/2008 22:52	403	Precinct Tabulator	49	293	71	1	0	365	452	365	148	161	51	360	148	161	55	1	0	0	1	0	0	0	0	1	0	149	161	55	365	0	0	0
	STILLWATER W-2 P-3	0306	11/4/2008 22:36	1334	Precinct Tabulator	203	1039	182	1	0	1222	1537	1222	459	532	213	1204	458	531	230	1	2	1	0	0	1	0	1	0	0	459	532	231	1222	0	0	0
	STILLWATER W-2 P-4	0308	11/4/2008 22:52	368	Precinct Tabulator	80	267	58	6	0	331	448	331	121	157	47	325	121	157	53	0	0	0	0	0	0	0	0	0	0	121	157	53	331	0	0	0
	STILLWATER W-2 P-5	0310	11/4/2008 22:52	1091	Precinct Tabulator	170	863	210	9	0	1082	1261	1082	442	483	142	1067	442	483	156	2	0	2	0	0	0	0	0	2	0	444	483	156	1083	0	1	0
	STILLWATER W-3 P-6	0316	11/4/2008 23:09	1289	Precinct Tabulator	150	1014	209	3	0	1226	1439	1226	651	395	172	1218	650	395	180	1	0	1	0	0	0	0	0	0	0	651	395	180	1226	0	0	0
	STILLWATER W-3 P-7	0318	11/4/2008 21:29	1658	Precinct Tabulator	216	1421	186	0	0	1607	1874	1607	731	634	233	1598	732	633	242	1	0	0	0	0	1	0	0	1	0	732	634	242	1608	0	1	0
	STILLWATER W-4 P-8	0326	11/4/2008 23:09	1580	Precinct Tabulator	250	1230	174	2	0	1406	1830	1406	580	579	233	1392	578	579	246	2	1	2	0	1	0	0	0	0	1	580	580	246	1406	0	0	0
	STILLWATER W-4 P-9	0328	11/4/2008 22:18	1917	Precinct Tabulator	255	1609	248	3	0	1860	2172	1860	922	643	284	1849	922	638	294	1	5	0	0	3	2	1	0	0	0	922	643	295	1860	0	0	0
	STILLWATER TWP.	0340	11/4/2008 21:16	1793	Precinct Tabulator	144	1398	296	2	0	1696	1937	1696	868	551	266	1685	868	551	277	0	0	0	0	0	0	0	0	0	0	868	551	277	1696	0	0	0
	WEST LAKELAND TWP.	0350	11/4/2008 22:03	2743	Precinct Tabulator	219	2241	328	2	0	2571	2962	2571	1455	749	342	2546	1455	749	364	2	1	2	0	1	0	0	0	2	1	1457	750	364	2571	0	0	0
	WHITE BEAR LAKE W-4 P-2	0355	11/4/2008 21:29	253	Precinct Tabulator	42	200	55	0	0	255	295	255	119	87	46	252	118	87	49	0	1	0	1	0	0	0	0	0	0	119	87	49	255	0	0	0
	WILLERNIE	0360	11/4/2008 20:41	303	Precinct Tabulator	65	262	8	0	0	270	368	270	91	114	60	265	91	114	65	0	0	0	0	0	0	0	0	0	0	91	114	65	270	0	0	0
	WOODBURY P-01	0365	11/4/2008 23:38	2766	Precinct Tabulator	614	2307	285	0	0	2592	3380	2592	962	1231	379	2572	962	1231	398	0	2	0	0	2	0	0	0	0	2	962	1233	398	2593	0	1	0
	WOODBURY P-02	0370	11/4/2008 23:58	3081	Precinct Tabulator	437	2186	489	7	0	2682	3518	2682	1314	1006	330	2650	1314	1006	362	0	1	0	0	1	0	0	0	0	1	1314	1007	362	2683	0	1	0
	WOODBURY P-03	0375	11/5/2008 0:48	3061	Precinct Tabulator	665	2485	477	6	0	2968	3726	2968	1413	1080	438	2931	1411	1078	474	3	5	3	0	1	4	0	0	1	3	1414	1083	474	2971	0	3	0
	WOODBURY P-04	0380	11/4/2008 23:58	2118	Precinct Tabulator	214	1696	226	1	0	1923	2332	1923	975	664	275	1914	973	664	284	2	0	2	0	0	0	0	0	0	0	975	664	284	1923	0	0	0
	WOODBURY P-05	0385	11/4/2008 23:58	2429	Precinct Tabulator	242	1934	280	1	0	2215	2671	2215	1183	709	304	2196	1184	711	322	0	0	0	0	0	0	0	0	1	2	1184	711	322	2217	0	2	0
	WOODBURY P-06	0390	11/4/2008 23:28	3045	Precinct Tabulator	706	2414	388	3	0	2805	3751	2805	1107	1236	430	2773	1106	1236	462	1	0	0	1	0	0	0	0	0	0	1107	1236	462	2805	0	0	0
	WOODBURY P-07	0395	11/4/2008 23:09	2998	Precinct Tabulator	332	2231	508	1	0	2740	3330	2740	1203	1099	398	2700	1187	1085	428	6	5	6	0	2	2	0	1	-10	-10	1193	1089	429	2711	0	0	0
	WOODBURY P-08	0400	11/4/2008 22:03	2643	Precinct Tabulator	243	2035	364	3	0	2402	2886	2402	1192	839	345	2376	1194	841	371	0	0	0	0	0	0	0	0	2	2	1194	841	371	2406	0	4	0
	WOODBURY P-09	0405	11/4/2008 23:28	3382	Precinct Tabulator	537	2623	432	3	1	3059	3919	3059	1599	1008	418	3025	1599	1008	453	0	0	0	0	0	0	0	0	0	0	1599	1008	453	3060	0	1	0
	WOODBURY P-10	0410	11/4/2008 22:52	3098	Precinct Tabulator	368	2424	395	1	1	2821	3466	2821	1358	1090	341	2789	1354	1084	372	1	1	0	1	1	0	0	0	-3	-5	1355	1085	372	2812	0	0	0
	WOODBURY P-11	0415	11/4/2008 23:09	1330	Precinct Tabulator	104	928	259	0	0	1187	1434	1187	838	249	92	1179	834	249	99	5	1	5	0	0	1	0	0	1	1	839	250	99	1188	0	1	0
	WOODBURY P-12	0420	11/4/2008 22:03	3206	Precinct Tabulator	725	2652	467	3	2	3124	3931	3124	1669	1028	398	3095	1665	1028	425	5	2	5	0	2	0	0	0	1	2	1670	1030	425	3125	0	1	0
	WOODBURY P-13	0425	11/4/2008 22:03	1173	Precinct Tabulator	106	902	177	0	0	1079	1279	1079	544	359	163	1066	540	352	175	3	8	3	0	0	8	0	0	-1	1	543	360	175	1078	0	0	0
	WOODBURY P-14A	0430	11/4/2008 21:39	755	Precinct Tabulator	257	836	80	1	0	917	1012	917	566	230	114	910	565	230	122	0	0	0	0	0	0	0	0	-1	0	565	230	122	917	0	0	0
	WOODBURY P-14B	0435	11/4/2008 23:28	1658	Precinct Tabulator	417	1596	259	0	0	1855	2075	1855	1019	597	217	1833	1018	597	239	1	0	1	0	0	0	0	0	0	0	1019	597	239	1855	0	0	0
	TOTAL	90		147437		22290	120588	16594	127	14	137323	169727	137323	63811	50572	21670	136053	63756	50504	22899	52	59	42	6	27	31	3	2	-7	-9	63804	50562	22904	137270	0	31	0
WATONWAN	ADRIAN TWP	0005	11/4/2008 21:39	111	Precinct Tabulator	3	102	1	0	0	103	114	103	43	33	26	102	43	33	27	0	0	0	0	0	0	0	0	0	0	43	33	27	103	0	0	0
	ANTRIM TWP	0010	11/4/2008 21:03	163	Precinct Tabulator	6	131	2	0	0	134	169	134	77	31	25	133	78	31	25	0	0	0	0	0	0	0	0	1	0	78	31	25	134	0	0	0
	BUTTERFIELD	0015	11/4/2008 22:18	254	Precinct Tabulator	22	196	19	0	0	215	276	215	95	74	45	214	95	74	46	0	0	0	0	0	0	0	0	0	0	95	74	46	215	0	0	0
	BUTTERFIELD TWP	0020	11/4/2008 22:18	160	Precinct Tabulator	14	132	12	0	0	144	174	144	103	29	11	143	103	29	12	0	0	0	0	0	0	0	0	0	0	103	29	12	144	0	0	0
	DARFUR	0025	11/4/2008 20:56	51	Precinct Tabulator	0	36	0	0	0	36	51	36	16	13	5	34	16	13	7	0	0	0	0	0	0	0	0	0	0	16	13	7	36	0	0	0
	FIELDON TWP	0030	11/4/2008 22:36	129	Precinct Tabulator	10	102	3	0	0	105	139	105	48	28	27	103	48	28	29	0	0	0	0	0	0	0	0	0	0	48	28	29	105	0	0	0
	LA SALLE	0035	11/4/2008 21:16	49	Precinct Tabulator	4	41	1	0	0	42	53	42	9	25	8	42	9	25	8	0	0	0	0	0	0	0	0	0	0	9	25	8	42	0	0	0
	LEWISVILLE	0040	11/4/2008 22:36	133	Precinct Tabulator	17	100	8	0	0	108	150	108	33	43	32	108	33	43	32	0	0	0	0	0	0	0	0	0	0	33	43	32	108	0	0	0
	LONG LAKE TWP	0045	11/4/2008 22:36	226	Precinct Tabulator	13	210	2	0	0	212	239	212	85	83	43	211	85	83	44	0	1	0	0	1	0	0	0	0	1	85	84	44	213	0	1	0
	MADELIA	0050	11/4/2008 22:18	1139	Precinct Tabulator	168	889	94	0	0	983	1307	983	312	416	237	965	311	417	254	1	0	1	0	0	0	0	0	0	1	312	417	254	983	0	0	0
	MADELIA TWP	0060	11/4/2008 22:52	222	Precinct Tabulator	22	195	13	0	0	208	244	208	94	52	62	208	94	52	62	0	0	0	0	0	0	0	0	0	0	94	52	62	208	0	0	0
	NELSON TWP	0065	11/4/2008 23:09	185	Precinct Tabulator	5	159	6	0	0	165	190	165	69	71	25	165	69	71	25	0	0	0	0	0	0	0	0	0	0	69	71	25	165	0	0	0
	ODIN	0070	11/4/2008 22:52	63	Precinct Tabulator	3	62	0	0	0	62	66	62	30	22	9	61	30	22	10	0	0	0	0	0	0	0	0	0	0	30	22	10	62	0	0	0
	ODIN TWP	0075	11/4/2008 22:52	127	Precinct Tabulator	4	108	1	2	0	111	131	111	42	46	22	110	42	46	23	0	0	0	0	0	0	0	0	0	0	42	46	23	111	0	0	0
	ORMSBY	0080	11/4/2008 21:29	54	Precinct Tabulator	3	52	0	0	0	52	57	52	23	19	9	51	23	19	10	0	0	0	0	0	0	0	0	0	0	23	19	10	52	0	0	0
	RIVERDALE TWP	0085	11/4/2008 22:03	202	Precinct Tabulator	19	178	8	0	0	186	221	186	73	64	48	185	73	63	49	0	1	0	0	0	1	0	0	0	0	73	64	49	186	0	0	0
	ROSENDALE TWP	0090	11/4/2008 22:03	225	Precinct Tabulator	7	175	18	0	0	193	232	193	96	57	40	193	96	57	40	0	0	0	0	0	0	0	0	0	0	96	57	40	193	0	0	0
	ST JAMES CITY W-1	0095	11/4/2008 22:36	1084	Precinct Tabulator	163	838	132	0	0	970	1247	970	349	410	201	960	347	407	211	2	3	2	0	3	0	0	0	0	0	349	410	211	970	0	0	0
	ST JAMES CITY W-2	0110	11/4/2008 21:50	1090	Precinct Tabulator	110	858	76	2	0	936	1200	936	341	391	188	920	340	386	203	1	5	1	0	4	1	0	0	0	0	341	391	203	935	0	0	0
	ST JAMES TWP	0125	11/4/2008 21:29	195	Precinct Tabulator	7	150	16	0	0	166	202	166	73	61	31	165	73	61	32	0	0	0	0	0	0	0	0	0	0	73	61	32	166	0	0	0
	SOUTH BRANCH TWP	0135	11/4/2008 21:50	180	Precinct Tabulator	14	145	19	0	0	164	194	164	92	49	22	163	92	49	23	0	0	0	0	0	0	0	0	0	0	92	49	23	164	0	0	0
	TOTAL	21		6042		614	4859	431	5	0	5295	6656	5295	2103	2017	1116	5236	2100	2009	1172	4	10	4	0	8	2	0	0	1	2	2104	2019	1172	5295	0	1	0
WILKIN	AKRON TWP.	0005	11/4/2008 23:28	99	Precinct Tabulator	6	73	7	0	0	80	105	80	57	8	15	80	56	8	15	1	0	1	0	0	0	0	0	0	0	57	8	15	80	0	0	0
	ANDREA TWP.	0010	11/4/2008 23:28	49	Precinct Tabulator	2	31	1	0	0	32	51	32	19	8	5	32	19	8	5	0	0	0	0	0	0	0	0	0	0	19	8	5	32	0	0	0
	ATHERTON TWP.	0015	11/4/2008 23:28	75	Precinct Tabulator	9	69	0	0	0	69	84	69	25	29	14	68	25	29	15	0	0	0	0	0	0	0	0	0	0	25	29	15	69	0	0	0
	BRADFORD TWP.	0020	11/4/2008 23:28	56	Precinct Tabulator	13	51	0	1	0	52	69	52	35	12	5	52	34	12	5	1	0	1	0	0	0	0	0	0	0	35	12	5	52	0	0	0
	BRANDRUP TWP.	0025	11/4/2008 23:28	109	Precinct Tabulator	5	78	9	0	0	87	114	87	51	23	11	85	51	23	13	0	0	0	0	0	0	0	0	0	0	51	23	13	87	0	0	0
	BRECKENRIDGE P-1	0030	11/4/2008 23:28	766	Precinct Tabulator	103	546	78	0	0	624	869	624	334	210	76	620	332	208	80	2	2	1	1	1	1	0	0	0	0	334	210	80	624	0	0	0
	BRECKENRIDGE P-2	0035	11/4/2008 23:28	650	Precinct Tabulator	93	519	36	0	0	555	743	555	291	180	75	546	290	175	83	1	5	1	0	4	1	0	0	0	0	291	180	83	554	0	0	0
	BRECKENRIDGE P-3	0040	11/4/2008 23:28	532	Precinct Tabulator	47	374	67	2	0	443	579	443	214	149	63	426	214	146	80	0	3	0	0	2	1	0	0	0	0	214	149	80	443	0	0	0
	BRECKENRIDGE TWP.	0050	11/4/2008 23:28	131	Precinct Tabulator	16	112	12	0	0	124	147	124	69	26	12	107	68	26	17	1	0	0	1	0	0	0	0	0	0	69	26	17	112	0	0	0
	CAMPBELL CITY	0055	11/4/2008 23:28	127	Precinct Tabulator	16	104	8	0	0	112	143	112	46	49	14	109	46	49	17	0	0	0	0	0	0	0	0	0	0	46	49	17	112	0	0	0
	CAMPBELL TWP.	0060	11/4/2008 23:28	47	Precinct Tabulator	10	43	3	0	0	46	57	46	27	13	5	45	27	13	6	0	0	0	0	0	0	0	0	0	0	27	13	6	46	0	0	0
	CHAMPION TWP	0065	11/4/2008 23:28	46	Precinct Tabulator	6	37	4	0	0	41	52	41	26	12	3	41	26	12	3	0	0	0	0	0	0	0	0	0	0	26	12	3	41	0	0	0
	CONNELLY TWP.	0070	11/4/2008 23:28	85	Precinct Tabulator	5	59	12	0	0	71	90	71	44	9	16	69	44	9	18	0	0	0	0	0	0	0	0	0	0	44	9	18	71	0	0	0
	DORAN CITY	0072	11/4/2008 23:28	33	Precinct Tabulator	1	28	2	0	0	30	34	30	19	10	1	30	19	10	1	0	0	0	0	0	0	0	0	0	0	19	10	1	30	0	0	0
	DEERHORN TWP.	0075	11/4/2008 23:28	58	Precinct Tabulator	5	49	5	0	0	54	63	54	27	21	6	54	27	21	6	0	0	0	0	0	0	0	0	0	0	27	21	6	54	0	0	0
	FOXHOME CITY	0080	11/4/2008 23:28	91	Precinct Tabulator	15	75	1	0	0	76	106	76	32	29	14	75	32	29	14	0	1	0	0	0	0	1	0	0	0	32	29	15	76	0	0	0
	FOXHOME TWP.	0085	11/4/2008 23:28	76	Precinct Tabulator	5	62	0	0	0	62	81	62	33	18	10	61	33	18	11	0	0	0	0	0	0	0	0	0	0	33	18	11	62	0	0	0
	KENT CITY	0090	11/4/2008 23:28	62	Precinct Tabulator	8	57	1	0	0	58	70	58	34	10	11	55	34	10	14	0	0	0	0	0	0	0	0	0	0	34	10	14	58	0	0	0
	MCCAULEYVILLE TWP.	0095	11/4/2008 23:28	32	Precinct Tabulator	4	30	2	0	0	32	36	32	19	7	6	32	19	7	6	0	0	0	0	0	0	0	0	0	0	19	7	6	32	0	0	0
	MANSTON TWP.	0100	11/4/2008 23:28	37	Precinct Tabulator	2	33	1	0	0	34	39	34	13	12	9	34	13	12	9	0	0	0	0	0	0	0	0	0	0	13	12	9	34	0	0	0
	MEADOWS TWP.	0105	11/4/2008 23:28	34	Precinct Tabulator	1	23	3	0	0	26	35	26	14	6	6	26	14	6	6	0	0	0	0	0	0	0	0	0	0	14	6	6	26	0	0	0
	MITCHELL TWP.	0110	11/4/2008 23:28	55	Precinct Tabulator	5	40	7	0	0	47	60	47	21	16	10	47	21	16	10	0	0	0	0	0	0	0	0	0	0	21	16	10	47	0	0	0
	NASHUA	0113	11/4/2008 23:28	26	Precinct Tabulator	4	20	4	0	0	24	30	24	14	3	7	24	14	3	7	0	0	0	0	0	0	0	0	0	0	14	3	7	24	0	0	0
	NILSEN TWP.	0115	11/4/2008 23:28	41	Precinct Tabulator	2	27	2	0	0	29	43	29	18	6	4	28	18	6	5	0	0	0	0	0	0	0	0	0	0	18	6	5	29	0	0	0
	NORDICK TWP.	0120	11/4/2008 23:28	63	Precinct Tabulator	8	49	6	0	0	55	71	55	27	20	7	54	27	20	8	0	0	0	0	0	0	0	0	0	0	27	20	8	55	0	0	0
	PRAIRIE VIEW TWP.	0125	11/4/2008 23:28	110	Precinct Tabulator	16	90	5	0	0	95	126	95	57	25	12	94	57	25	13	0	0	0	0	0	0	0	0	0	0	57	25	13	95	0	0	0
	ROBERTS TWP.	0130	11/4/2008 23:28	63	Precinct Tabulator	4	52	0	0	0	52	67	52	31	14	7	52	31	14	7	0	0	0	0	0	0	0	0	0	0	31	14	7	52	0	0	0
	ROTHSAY CITY	0135	11/4/2008 23:28	164	Precinct Tabulator	31	143	1	1	0	145	195	145	63	58	21	142	62	58	24	1	0	1	0	0	0	0	0	0	0	63	58	24	145	0	0	0
	SUNNYSIDE TWP.	0140	11/4/2008 23:28	85	Precinct Tabulator	16	81	6	0	0	87	101	87	53	24	9	86	53	24	10	0	0	0	0	0	0	0	0	0	0	53	24	10	87	0	0	0
	TANBERG TWP.	0145	11/4/2008 23:28	47	Precinct Tabulator	6	40	1	0	0	41	53	41	14	13	14	41	14	13	14	0	0	0	0	0	0	0	0	0	0	14	13	14	41	0	0	0
	TENNEY	0147	11/4/2008 23:28	6	Precinct Tabulator	1	3	0	0	0	3	7	3	0	2	1	3	0	2	1	0	0	0	0	0	0	0	0	0	0	0	2	1	3	0	0	0
	WOLVERTON CITY	0150	11/4/2008 23:28	96	Precinct Tabulator	13	83	3	0	0	86	109	86	51	26	9	86	51	26	9	0	0	0	0	0	0	0	0	0	0	51	26	9	86	0	0	0
	WOLVERTON TWP.	0155	11/4/2008 23:28	87	Precinct Tabulator	3	71	3	0	0	74	90	74	36	26	10	72	36	26	12	0	0	0	0	0	0	0	0	0	0	36	26	12	74	0	0	0
	TOTAL	33		4038		481	3152	290	4	0	3446	4519	3446	1814	1074	488	3376	1807	1064	544	7	11	5	2	7	3	1	0	0	0	1814	1074	545	3433	0	0	0
WINONA	ALTURA	0005	11/4/2008 20:26	246	Precinct Tabulator	35	216	13	0	0	229	281	229	108	83	33	224	108	83	38	0	0	0	0	0	0	0	0	0	0	108	83	38	229	0	0	0
	DAKOTA	0010	11/4/2008 20:26	217	Precinct Tabulator	29	178	10	0	0	188	246	188	72	95	13	180	72	95	21	0	0	0	0	0	0	0	0	0	0	72	95	21	188	0	0	0
	DRESBACH TWP.	0015	11/4/2008 20:26	293	Precinct Tabulator	43	250	20	0	0	270	336	270	137	109	17	263	137	109	24	0	0	0	0	0	0	0	0	0	0	137	109	24	270	0	0	0
	ELBA	0020	11/4/2008 20:26	140	Precinct Tabulator	7	107	2	0	0	109	147	109	29	58	18	105	29	58	22	0	0	0	0	0	0	0	0	0	0	29	58	22	109	0	0	0
	ELBA TWP	0025	11/4/2008 20:26	198	Precinct Tabulator	18	172	8	1	0	181	216	181	78	72	29	179	78	72	31	0	0	0	0	0	0	0	0	0	0	78	72	31	181	0	0	0
	FREMONT TWP	0030	11/4/2008 20:26	207	Precinct Tabulator	35	197	11	0	0	208	242	208	107	63	38	208	107	63	38	0	0	0	0	0	0	0	0	0	0	107	63	38	208	0	0	0
	GOODVIEW P-1	0035	11/4/2008 20:26	968	Precinct Tabulator	182	877	53	2	0	932	1150	932	375	433	106	914	374	433	124	1	0	1	0	0	0	0	0	0	0	375	433	124	932	0	0	0
	GOODVIEW P-2	0040	11/4/2008 20:26	1092	Precinct Tabulator	253	950	54	0	0	1004	1345	1004	381	492	110	983	379	492	130	2	1	0	2	0	0	0	1	0	0	381	492	131	1004	0	0	0
	GOODVIEW P-3	0042	11/4/2008 20:26	170	Precinct Tabulator	24	145	10	0	0	155	194	155	72	66	13	151	72	66	17	0	0	0	0	0	0	0	0	0	0	72	66	17	155	0	0	0
	HART TWP	0045	11/4/2008 22:18	171	Precinct Tabulator	26	158	8	0	0	166	197	166	83	61	22	166	83	61	22	0	0	0	0	0	0	0	0	0	0	83	61	22	166	0	0	0
	HILLSDALE TWP	0050	11/4/2008 22:18	372	Precinct Tabulator	84	323	18	1	1	343	456	343	130	172	36	338	130	172	41	0	0	0	0	0	0	0	0	0	0	130	172	41	343	0	0	0
	HOMER TWP	0055	11/4/2008 20:26	951	Precinct Tabulator	97	771	90	0	0	861	1048	861	403	358	86	847	402	357	99	1	1	1	0	0	1	0	0	0	0	403	358	99	860	0	0	0
	LA CRESCENT	0058	11/4/2008 20:26	8	Precinct Tabulator	0	7	0	0	0	7	8	7	3	4	0	7	3	4	0	0	0	0	0	0	0	0	0	0	0	3	4	0	7	0	0	0
	LEWISTON	0060	11/4/2008 20:26	862	Precinct Tabulator	163	775	67	1	0	843	1025	843	345	340	144	829	346	340	158	0	0	0	0	0	0	0	0	1	0	346	340	158	844	0	1	0
	MINNEISKA	0065	11/4/2008 20:26	40	Precinct Tabulator	5	39	3	0	0	42	45	42	17	19	5	41	17	19	6	0	0	0	0	0	0	0	0	0	0	17	19	6	42	0	0	0
	MINNESOTA CITY	0070	11/4/2008 20:26	130	Precinct Tabulator	18	113	2	0	0	115	148	115	25	68	16	109	25	68	22	0	0	0	0	0	0	0	0	0	0	25	68	22	115	0	0	0
	MOUNT VERNON TWP	0075	11/4/2008 20:26	207	Precinct Tabulator	11	152	16	0	0	168	218	168	86	52	30	168	86	52	30	0	0	0	0	0	0	0	0	0	0	86	52	30	168	0	0	0
	NEW HARTFORD TWP	0080	11/4/2008 22:18	523	Precinct Tabulator	78	457	26	0	0	483	601	483	212	222	45	479	211	222	49	1	0	1	0	0	0	0	0	0	0	212	222	49	483	0	0	0
	NORTON TWP	0085	11/4/2008 20:26	317	Precinct Tabulator	28	262	12	0	0	274	345	274	136	102	32	270	136	102	36	0	0	0	0	0	0	0	0	0	0	136	102	36	274	0	0	0
	PLEASANT HILL TWP	0090	11/4/2008 20:26	359	Precinct Tabulator	51	301	20	0	0	321	410	321	160	124	34	318	159	124	37	1	0	1	0	0	0	0	0	0	0	160	124	37	321	0	0	0
	RICHMOND TWP	0095	11/4/2008 20:26	461	Precinct Tabulator	41	366	33	0	0	399	502	399	196	161	38	395	196	161	42	0	0	0	0	0	0	0	0	0	0	196	161	42	399	0	0	0
	ROLLINGSTONE	0100	11/4/2008 20:26	432	Precinct Tabulator	54	379	14	0	0	393	486	393	160	182	44	386	157	182	51	3	0	3	0	0	0	0	0	0	0	160	182	51	393	0	0	0
	ROLLINGSTONE TWP	0105	11/4/2008 20:26	521	Precinct Tabulator	56	442	22	0	0	464	577	464	213	177	71	461	213	177	73	1	0	0	0	0	1	0	0	0	1	213	178	73	464	0	0	0
	ST CHARLES	0110	11/4/2008 20:26	2018	Precinct Tabulator	373	1733	72	1	0	1806	2391	1806	820	673	296	1789	820	672	313	0	1	0	0	0	1	0	0	0	0	820	673	313	1806	0	0	0
	ST CHARLES TWP	0115	11/4/2008 20:26	324	Precinct Tabulator	28	269	6	1	0	276	352	276	131	97	44	272	131	97	48	0	0	0	0	0	0	0	0	0	0	131	97	48	276	0	0	0
	SARATOGA TWP	0120	11/4/2008 20:26	296	Precinct Tabulator	32	244	11	1	0	256	328	256	120	100	31	251	120	100	36	0	0	0	0	0	0	0	0	0	0	120	100	36	256	0	0	0
	STOCKTON	0125	11/4/2008 20:26	497	Precinct Tabulator	110	398	17	0	0	415	607	415	151	183	71	405	151	183	81	0	0	0	0	0	0	0	0	0	0	151	183	81	415	0	0	0
	UTICA	0130	11/4/2008 20:26	142	Precinct Tabulator	15	112	5	0	0	117	157	117	45	52	19	116	45	52	20	0	0	0	0	0	0	0	0	0	0	45	52	20	117	0	0	0
	UTICA TWP	0135	11/4/2008 20:26	360	Precinct Tabulator	33	298	21	1	0	320	393	320	163	111	41	315	163	110	45	2	0	0	0	0	1	0	1	0	0	163	111	46	320	0	0	0
	WARREN TWP	0140	11/4/2008 20:26	394	Precinct Tabulator	43	328	22	0	0	350	437	350	183	128	39	350	183	128	39	0	0	0	0	0	0	0	0	0	0	183	128	39	350	0	0	0
	WHITEWATER TWP	0145	11/4/2008 20:26	110	Precinct Tabulator	14	89	4	0	0	93	124	93	41	32	19	92	41	32	20	0	0	0	0	0	0	0	0	0	0	41	32	20	93	0	0	0
	WILSON TWP	0150	11/4/2008 22:18	796	Precinct Tabulator	73	640	60	1	0	701	869	701	353	289	50	692	353	290	59	0	0	0	0	0	0	0	0	0	1	353	290	59	702	0	1	0
	WINONA W-1 P-1	0155	11/4/2008 22:18	766	Precinct Tabulator	167	660	49	1	1	711	933	711	245	372	78	695	245	372	94	0	0	0	0	0	0	0	0	0	0	245	372	94	711	0	0	0
	WINONA W-1 P-2	0160	11/4/2008 23:09	1494	Precinct Tabulator	468	1308	82	1	0	1391	1962	1391	613	558	152	1323	612	557	220	1	1	0	1	0	1	0	0	0	0	613	558	220	1391	0	0	0
	WINONA W-1 P-3	0165	11/4/2008 22:18	801	Precinct Tabulator	158	682	80	0	0	762	959	762	285	368	82	735	285	368	109	0	0	0	0	0	0	0	0	0	0	285	368	109	762	0	0	0
	WINONA W-1 P-4	0170	11/4/2008 22:18	970	Precinct Tabulator	121	820	102	3	0	925	1091	925	460	356	98	914	459	356	109	1	0	0	1	0	0	0	0	0	0	460	356	109	925	0	0	0
	WINONA W-2 P-1	0175	11/5/2008 0:28	1336	Precinct Tabulator	566	1071	108	0	0	1179	1902	1179	413	603	88	1104	413	603	163	0	0	0	0	0	0	0	0	0	0	413	603	163	1179	0	0	0
	WINONA W-2 P-2	0180	11/4/2008 22:18	953	Precinct Tabulator	275	837	54	1	1	893	1228	893	296	468	105	869	296	468	129	0	0	0	0	0	0	0	0	0	0	296	468	129	893	0	0	0
	WINONA W-2 P-3	0185	11/4/2008 22:36	1032	Precinct Tabulator	314	889	78	3	0	970	1346	970	319	529	99	947	319	527	122	0	2	0	0	1	1	0	0	0	0	319	529	122	970	0	0	0
	WINONA W-2 P-4	0190	11/4/2008 22:36	917	Precinct Tabulator	401	771	43	0	0	814	1318	814	278	417	82	777	278	415	119	0	2	0	0	2	0	0	0	0	0	278	417	119	814	0	0	0
	WINONA W-3 P-1	0195	11/4/2008 22:18	1613	Precinct Tabulator	767	1196	32	0	0	1228	2380	1228	497	513	91	1101	497	513	217	1	0	0	0	0	1	0	0	0	1	497	514	217	1228	0	0	0
	WINONA W-3 P-2	0200	11/4/2008 22:18	1073	Precinct Tabulator	509	904	70	1	0	975	1582	975	368	471	97	936	368	471	135	1	0	1	0	0	0	0	0	1	0	369	471	135	975	0	0	0
	WINONA W-3 P-3	0205	11/4/2008 22:36	1172	Precinct Tabulator	463	1018	67	1	0	1086	1635	1086	373	571	105	1049	373	570	140	2	1	0	0	0	3	0	0	0	2	373	573	140	1086	0	0	0
	WINONA W-3 P-4	0210	11/4/2008 22:18	855	Precinct Tabulator	331	690	93	0	1	784	1186	784	228	428	86	742	228	429	128	0	0	0	0	0	0	0	0	0	1	228	429	128	785	0	1	0
	WINONA W-4 P-1	0215	11/4/2008 22:18	912	Precinct Tabulator	234	788	44	1	0	833	1146	833	257	471	88	816	257	471	103	0	2	0	0	1	0	1	0	0	1	257	472	104	833	0	0	0
	WINONA W-4 P-2	0220	11/4/2008 22:18	829	Precinct Tabulator	221	740	32	2	0	774	1050	774	210	449	100	759	206	442	114	5	7	4	0	5	1	1	1	0	-1	210	448	116	774	0	0	0
	WINONA W-4 P-3	0225	11/4/2008 22:18	847	Precinct Tabulator	223	637	95	1	0	733	1070	733	262	366	84	712	262	366	105	0	0	0	0	0	0	0	0	0	0	262	366	105	733	0	0	0
	WINONA W-4 P-4	0230	11/4/2008 22:18	1327	Precinct Tabulator	180	1109	170	1	0	1280	1507	1280	602	524	121	1247	602	520	154	0	4	0	0	1	3	0	0	0	0	602	524	154	1280	0	0	0
	WISCOY TWP.	0240	11/4/2008 20:26	213	Precinct Tabulator	40	187	23	0	1	211	253	211	75	113	18	206	75	113	23	0	0	0	0	0	0	0	0	0	0	75	113	23	211	0	0	0
	TOTAL	49		30932		7497	26055	1952	26	5	28038	38429	28038	11316	12755	3164	27235	11302	12737	3956	23	22	12	4	10	14	2	3	1	6	11318	12761	3961	28040	0	3	0
WRIGHT	ALBERTVILLE	0005	11/4/2008 22:36	3461	Precinct Tabulator	798	3297	131	8	4	3440	4259	3440	1787	1003	611	3401	1780	999	640	8	4	7	0	4	0	1	0	0	0	1787	1003	641	3431	0	0	0
	ALBION TWP	0010	11/4/2008 21:29	801	Precinct Tabulator	99	691	42	0	0	733	900	733	347	186	198	731	345	186	201	2	0	2	0	0	0	0	0	0	0	347	186	201	734	0	1	0
	ANNANDALE	0015	11/4/2008 20:33	1653	Precinct Tabulator	381	1488	132	7	0	1627	2034	1627	550	458	601	1609	548	454	619	3	0	1	1	0	0	0	1	0	-4	550	454	620	1624	0	0	0
	BUFFALO P-1	0020	11/4/2008 21:29	1627	Precinct Tabulator	529	1409	144	0	1	1554	2156	1554	744	509	289	1542	735	502	299	11	7	7	1	4	3	2	1	-1	1	743	509	302	1554	0	0	0
	BUFFALO P-2	0025	11/4/2008 22:52	2350	Precinct Tabulator	465	2105	190	7	0	2302	2815	2302	1126	736	425	2287	1115	731	444	11	6	11	0	1	5	0	0	0	1	1126	737	444	2307	0	5	0
	BUFFALO P-3	0030	11/5/2008 0:58	1740	Precinct Tabulator	484	1545	258	0	0	1803	2224	1803	811	621	348	1780	806	616	370	6	5	5	0	2	3	1	0	0	0	811	621	371	1803	0	0	0
	BUFFALO P-4	0031	11/4/2008 23:28	2290	Precinct Tabulator	464	2050	165	0	0	2215	2754	2215	1155	626	411	2192	1145	617	433	10	10	10	0	8	1	1	0	0	0	1155	626	434	2215	0	0	0
	BUFFALO TWP	0035	11/4/2008 22:18	1186	Precinct Tabulator	129	1050	87	2	0	1139	1315	1139	627	276	228	1131	616	274	237	11	2	11	0	0	2	0	0	0	0	627	276	237	1140	0	1	0
	CHATHAM TWP	0040	11/4/2008 20:56	833	Precinct Tabulator	77	645	77	2	0	801	910	724	469	193	137	799	466	191	139	3	2	3	0	2	0	0	0	0	0	469	193	139	801	0	0	0
	CLEARWATER	0045	11/4/2008 20:41	841	Precinct Tabulator	267	542	54	0	0	863	1108	596	312	322	219	853	310	322	263	1	0	1	0	0	0	0	0	-1	0	311	322	263	896	0	33	0
	CLEARWATER TWP	0050	11/4/2008 20:49	807	Precinct Tabulator	107	716	38	3	0	757	914	757	345	218	193	756	344	217	194	1	1	1	0	1	0	0	0	0	0	345	218	194	757	0	0	0
	COKATO	0055	11/4/2008 23:09	1509	Precinct Tabulator	291	1264	114	2	0	1380	1800	1380	737	376	257	1370	732	373	268	5	2	4	0	0	2	0	1	-1	-1	736	375	269	1380	0	0	0
	COKATO TWP	0060	11/5/2008 2:08	790	Hand Count	95	692	28	5	2	727	885	727	443	135	140	718	442	134	145	2	1	2	0	0	1	0	0	1	0	444	135	145	724	0	0	0
	CORINNA TWP	0065	11/5/2008 0:13	1507	Precinct Tabulator	230	1314	139	1	0	1454	1737	1454	663	354	430	1447	660	352	436	3	3	3	0	1	1	1	0	0	0	663	354	437	1454	0	0	0
	DAYTON	0070	11/4/2008 22:36	30	Hand Count	4	26	1	0	0	27	34	27	10	12	4	26	9	12	4	1	0	1	0	0	0	0	0	0	0	10	12	4	26	0	0	0
	DELANO	0075	11/5/2008 0:03	3032	Precinct Tabulator	515	2641	315	0	0	2956	3547	2956	1618	796	508	2922	1610	793	535	9	9	8	0	5	2	3	0	0	4	1618	800	538	2956	0	0	0
	FRANKLIN TWP	0085	11/4/2008 22:52	1812	Precinct Tabulator	188	1569	121	11	0	1701	2000	1701	915	464	308	1687	908	461	318	8	5	8	0	2	1	1	1	1	0	916	464	320	1700	0	0	0
	FRENCH LAKE TWP	0090	11/4/2008 22:36	708	Precinct Tabulator	120	650	45	0	0	695	828	695	294	199	198	691	291	199	200	5	0	3	0	0	0	2	0	0	0	294	199	202	695	0	0	0
	HANOVER	0095	11/4/2008 22:18	1220	Precinct Tabulator	250	1204	62	3	0	1269	1470	1269	698	308	256	1262	694	300	263	4	8	4	0	0	8	0	0	0	0	698	308	263	1269	0	0	0
	HANOVER P-2	0096	11/4/2008 22:52	0		0	0	0	0	0	0	0	0	0	0	0	0	0	0	0	0	0	0	0	0	0	0	0	0	0	0	0	0	0	0	0	0
	HOWARD LAKE	0100	11/4/2008 20:56	1143	Precinct Tabulator	184	740	59	1	0	984	1327	800	467	279	227	973	460	274	238	7	5	7	0	5	0	0	0	0	0	467	279	238	984	0	0	0
	MAPLE LAKE	0105	11/4/2008 21:16	1043	Precinct Tabulator	252	963	44	1	0	1008	1295	1008	413	309	275	997	407	306	286	6	3	6	0	2	1	0	0	0	0	413	309	286	1008	0	0	0
	MAPLE LAKE TWP	0110	11/4/2008 23:38	1360	Precinct Tabulator	178	1179	100	4	0	1283	1538	1283	641	344	291	1276	642	344	300	0	1	0	0	0	1	0	0	1	1	642	345	300	1287	0	4	0
	MARYSVILLE TWP	0115	11/4/2008 21:29	1128	Precinct Tabulator	151	985	43	2	0	1030	1279	1030	485	274	263	1022	483	274	269	3	1	3	0	1	0	0	0	1	1	486	275	269	1030	0	0	0
	MIDDLEVILLE TWP	0120	11/4/2008 20:19	623	Precinct Tabulator	71	474	28	0	0	573	694	502	304	131	138	573	298	130	138	6	1	5	1	1	0	0	0	0	0	304	131	138	573	0	0	0
	MONTICELLO	0125	11/5/2008 1:48	6123	Precinct Tabulator	1483	5379	411	9	0	5799	7606	5799	2686	1994	1070	5750	2672	1978	1113	17	14	14	1	8	6	0	2	1	-2	2687	1992	1115	5794	0	0	0
	MONTICELLO TWP	0130	11/5/2008 0:13	2123	Precinct Tabulator	236	1814	94	3	0	1911	2359	1911	932	569	400	1901	925	568	410	7	1	7	0	1	0	0	0	0	0	932	569	410	1911	0	0	0
	MONTROSE	0135	11/4/2008 22:03	1410	Precinct Tabulator	387	1384	40	0	0	1424	1797	1424	677	429	309	1415	665	422	316	13	8	12	1	0	7	0	1	1	0	678	429	317	1424	0	0	0
	OTSEGO	0140	11/4/2008 22:03	6410	Precinct Tabulator	1784	6357	324	7	0	6688	8194	6688	3531	1875	1215	6621	3515	1863	1278	20	13	19	1	9	4	0	0	4	1	3535	1876	1278	6689	0	1	0
	ROCKFORD	0145	11/4/2008 22:03	2140	Precinct Tabulator	543	1901	138	2	1	2042	2683	2042	939	650	429	2018	930	640	451	11	10	9	0	8	3	0	1	0	1	939	651	452	2042	0	0	0
	ROCKFORD TWP	0150	11/4/2008 21:16	2182	Precinct Tabulator	289	1870	141	7	1	2019	2471	2019	1015	527	460	2002	1009	524	476	6	3	6	0	3	0	0	0	0	0	1015	527	476	2018	0	0	0
	ST MICHAEL P-1A	0155	11/5/2008 2:33	3896	Precinct Tabulator	626	3360	339	9	0	3708	4522	3708	2061	935	683	3679	2041	926	711	23	7	20	0	6	1	3	0	0	-2	2061	933	714	3708	0	0	0
	ST MICHAEL P-1B	0156	11/5/2008 3:48	5025	Precinct Tabulator	838	4349	581	2	0	4932	5863	4932	2770	1285	844	4899	2767	1284	877	6	1	3	3	0	0	0	1	3	-1	2773	1284	878	4935	0	3	0
	SILVER CREEK TWP	0160	11/4/2008 20:33	1509	Precinct Tabulator	200	1329	112	4	0	1445	1709	1445	740	376	323	1439	734	375	329	5	1	3	2	1	0	0	0	-1	0	739	376	329	1444	0	0	0
	SOUTH HAVEN	0165	11/4/2008 21:50	107	Precinct Tabulator	9	87	1	0	0	88	116	88	28	27	31	86	28	27	33	0	0	0	0	0	0	0	0	0	0	28	27	33	88	0	0	0
	SOUTHSIDE TWP	0170	11/4/2008 20:41	893	Precinct Tabulator	177	837	84	2	0	923	1070	923	395	245	281	921	394	244	283	2	1	2	0	0	1	0	0	1	0	396	245	283	924	0	1	0
	STOCKHOLM TWP	0175	11/4/2008 23:09	541	Precinct Tabulator	81	477	29	0	0	506	622	506	249	117	137	503	247	115	138	3	2	2	0	2	1	0	0	0	1	249	118	138	505	0	0	0
	VICTOR TWP	0180	11/4/2008 21:03	730	Precinct Tabulator	64	602	26	1	0	629	794	629	320	165	140	625	319	164	144	1	1	1	0	0	1	0	0	0	0	320	165	144	629	0	0	0
	WAVERLY	0185	11/5/2008 3:48	670	Precinct Tabulator	165	655	19	0	0	674	835	674	332	196	141	669	328	192	146	4	4	3	1	0	4	0	0	0	0	332	196	146	674	0	0	0
	WOODLAND TWP	0190	11/4/2008 21:39	706	Precinct Tabulator	99	603	36	1	0	640	805	641	353	145	138	636	353	145	141	0	1	0	0	0	0	1	0	0	0	353	145	142	640	0	0	0
	TOTAL	40		67959		13310	60243	4792	106	10	65749	81269	65151	32989	18664	13556	65209	32773	18528	14085	244	143	214	12	77	59	16	9	10	1	32999	18664	14110	65773	0	49	0
YELLOW MEDICINE	BURTON	0005	11/4/2008 23:09	96	Precinct Tabulator	11	80	5	1	0	86	107	86	31	33	22	86	31	33	22	0	0	0	0	0	0	0	0	0	0	31	33	22	86	0	0	0
	CANBY W-1	0010	11/4/2008 22:36	491	Precinct Tabulator	66	379	62	0	0	441	557	441	196	165	74	435	196	165	78	1	1	1	0	0	1	0	0	1	1	197	166	78	441	0	0	0
	CANBY W-2	0015	11/4/2008 22:36	547	Precinct Tabulator	103	461	30	0	0	491	650	491	217	195	73	485	217	195	79	0	0	0	0	0	0	0	0	0	0	217	195	79	491	0	0	0
	CLARKFIELD	0020	11/5/2008 0:38	516	Precinct Tabulator	73	397	33	0	0	430	589	430	169	181	77	427	169	181	80	0	0	0	0	0	0	0	0	0	0	169	181	80	430	0	0	0
	ECHO	0025	11/4/2008 22:03	149	Precinct Tabulator	24	122	8	0	0	130	173	130	62	43	23	128	62	43	25	0	0	0	0	0	0	0	0	0	0	62	43	25	130	0	0	0
	ECHO TWP	0030	11/4/2008 23:09	104	Precinct Tabulator	6	87	4	0	0	91	110	91	46	17	27	90	46	17	28	0	0	0	0	0	0	0	0	0	0	46	17	28	91	0	0	0
	FLORIDA	0035	11/4/2008 22:18	82	Precinct Tabulator	9	66	5	0	0	71	91	71	34	20	17	71	34	20	17	0	0	0	0	0	0	0	0	0	0	34	20	17	71	0	0	0
	FORTIER	0040	11/4/2008 22:18	54	Precinct Tabulator	3	44	7	0	0	51	57	51	26	13	12	51	26	13	12	0	0	0	0	0	0	0	0	0	0	26	13	12	51	0	0	0
	FRIENDSHIP	0045	11/5/2008 0:13	146	Precinct Tabulator	12	120	9	0	0	129	158	129	61	39	28	128	61	39	29	0	0	0	0	0	0	0	0	0	0	61	39	29	129	0	0	0
	GRANITE FALLS W-1	0050	11/4/2008 23:28	1209	Precinct Tabulator	222	992	100	0	0	1092	1431	1092	370	514	198	1082	370	514	208	0	0	0	0	0	0	0	0	0	0	370	514	208	1092	0	0	0
	HAMMER	0065	11/4/2008 22:18	147	Precinct Tabulator	11	127	5	0	0	132	158	132	78	39	13	130	78	39	15	0	0	0	0	0	0	0	0	0	0	78	39	15	132	0	0	0
	HANLEY FALLS	0070	11/4/2008 22:36	120	Precinct Tabulator	25	113	3	0	0	116	145	116	53	49	14	116	53	49	14	0	0	0	0	0	0	0	0	0	0	53	49	14	116	0	0	0
	HAZEL RUN	0075	11/4/2008 21:39	30	Precinct Tabulator	8	31	2	0	0	33	38	33	7	18	8	33	7	18	8	0	0	0	0	0	0	0	0	0	0	7	18	8	33	0	0	0
	HAZEL RUN TWP	0080	11/4/2008 23:28	127	Precinct Tabulator	14	123	4	0	0	127	141	127	57	43	27	127	57	42	27	0	1	0	0	1	0	0	0	0	0	57	43	27	127	0	0	0
	LISBON	0085	11/4/2008 23:09	125	Precinct Tabulator	15	101	5	0	0	106	140	106	27	39	37	103	28	39	39	0	0	0	0	0	0	0	0	1	0	28	39	39	106	0	0	0
	MINNESOTA FALLS	0090	11/4/2008 22:36	253	Precinct Tabulator	42	202	12	0	0	214	295	214	70	106	37	213	70	106	38	0	0	0	0	0	0	0	0	0	0	70	106	38	214	0	0	0
	NORMAN	0095	11/4/2008 22:18	165	Precinct Tabulator	12	140	10	0	0	150	177	150	86	31	33	150	86	30	33	0	1	0	0	0	1	0	0	0	0	86	31	33	150	0	0	0
	NORMANIA	0100	11/4/2008 22:03	126	Precinct Tabulator	8	110	6	0	0	116	134	116	45	55	16	116	45	55	16	0	0	0	0	0	0	0	0	0	0	45	55	16	116	0	0	0
	OMRO	0105	11/4/2008 23:09	77	Precinct Tabulator	12	61	2	0	0	63	89	63	32	23	8	63	32	23	8	0	0	0	0	0	0	0	0	0	0	32	23	8	63	0	0	0
	OSHKOSH	0110	11/4/2008 22:52	149	Precinct Tabulator	10	127	12	0	0	139	159	139	73	44	21	138	73	44	22	0	0	0	0	0	0	0	0	0	0	73	44	22	139	0	0	0
	PORTER	0115	11/4/2008 21:50	109	Precinct Tabulator	10	90	3	0	0	93	119	93	37	40	16	93	37	39	16	0	1	0	0	0	1	0	0	0	0	37	40	16	93	0	0	0
	POSEN	0120	11/4/2008 22:52	142	Precinct Tabulator	9	121	6	0	0	127	151	127	74	29	24	127	74	29	24	0	0	0	0	0	0	0	0	0	0	74	29	24	127	0	0	0
	ST LEO	0125	11/4/2008 22:18	56	Precinct Tabulator	8	53	3	0	0	56	64	56	18	29	8	55	18	29	8	0	1	0	0	0	1	0	0	0	1	18	30	8	56	0	0	0
	SANDNES	0130	11/4/2008 21:39	120	Precinct Tabulator	8	90	7	0	0	97	128	97	36	44	17	97	36	44	17	0	0	0	0	0	0	0	0	0	0	36	44	17	97	0	0	0
	SIOUX AGENCY	0135	11/4/2008 21:50	150	Precinct Tabulator	14	128	6	0	0	134	164	134	61	45	28	134	61	45	28	0	0	0	0	0	0	0	0	0	0	61	45	28	134	0	0	0
	STONY RUN	0140	11/4/2008 23:09	305	Precinct Tabulator	28	242	34	0	0	276	333	276	109	99	66	274	109	98	68	0	1	0	0	0	1	0	0	0	0	109	99	68	276	0	0	0
	SWEDE PRAIRIE	0145	11/5/2008 0:03	97	Precinct Tabulator	8	76	6	0	0	82	105	82	29	35	18	82	28	35	18	1	0	0	1	0	0	0	0	0	0	29	35	18	82	0	0	0
	TYRO	0150	11/5/2008 0:08	114	Precinct Tabulator	10	97	4	0	0	101	124	101	38	36	27	101	38	36	27	0	0	0	0	0	0	0	0	0	0	38	36	27	101	0	0	0
	WERGELAND	0155	11/4/2008 22:03	108	Precinct Tabulator	8	90	0	0	1	91	116	91	43	25	22	90	43	25	22	0	1	0	0	0	1	0	0	0	1	43	26	22	91	0	0	0
	WOOD LAKE	0160	11/4/2008 23:09	255	Precinct Tabulator	22	204	12	0	0	216	277	216	73	83	58	214	73	83	60	0	0	0	0	0	0	0	0	0	0	73	83	60	216	0	0	0
	WOOD LAKE TWP	0165	11/4/2008 22:52	132	Precinct Tabulator	10	114	6	0	0	120	142	120	53	39	27	119	53	39	28	0	0	0	0	0	0	0	0	0	0	53	39	28	120	0	0	0
	TOTAL	31		6301		821	5188	411	1	1	5601	7122	5601	2311	2171	1076	5558	2311	2167	1114	2	7	1	1	1	6	0	0	2	3	2313	2174	1114	5601	0	0	0
MN	STATE ABSENTEE BALLOT	0005	1/2/2009 12:08	0	Hand Count	264	0	902	31	0	933	264	933	0	0	0	0	305	481	147	0	0	0	0	0	0	0	0	305	481	305	481	147	933	0	0	669
	TOTAL	1		0		264	0	902	31	0	933	264	933	0	0	0	0	305	481	147	0	0	0	0	0	0	0	0	305	481	305	481	147	933	0	0	669
	TOTAL	**4131**		**3,199,981**		**542,140**	**2,590,962**	**289,468**	**3,516**	**495**	**2,921,147**	**3,742,121**	**2,884,441**	**1,211,565**	**1,211,359**	**462,578**	**2,885,502**	**1,209,240**	**1,209,228**	**496,067**	**3,281**	**3,373**	**2,636**	**330**	**2,257**	**946**	**245**	**262**	**616**	**1,056**	**1,212,206**	**1,212,431**	**496,574**	**2,921,211**	**145**	**1,391**	**838**